Accessories S200, S200P, S280UC & S280W

UL 1077, CSA 22.2



The auxiliary contacts will signal whether the breaker is in the ON or OFF position.

Description	Catalog number	
For field mounting: right side	S2C-H6R	



The bell alarm includes a set of contacts that will only signal when the breaker has tripped. Typically the contacts would be connected to an alarm or bell to signal the operator that an overcurrent trip has occurred. The bell alarm also includes a test button for testing the alarm contacts without opening the breaker.

Description	Catalog number
For field mounting: right side	S2C-S/H6R ①

Shunt trip

For remote tripping of breaker, a shunt trip device can be added to the MCB. The solenoid device opens the breaker after control voltage is applied.

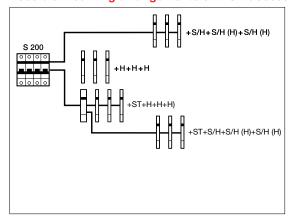
Description	Catalog number
	S2C-A1 S2C-A2

Undervoltage release

When control voltage drops below approximately 50 % of rated voltage, the UVR opens the breaker. The breaker can not be operated unless proper control voltage is first applied to the UVR coil.

Description	Catalog number
For field mounting: right side	
12 VDC	S2C-UA 12
24 VAC/VDC	S2C-UA 24
48 VAC/VDC	S2C-UA 48
110 VAC/VDC	S2C-UA 110
220 VAC/VDC	S2C-UA 230
380 VAC	S2C-UA 400

Possible mounting arrangements of MCB accessories



Legend	
Auxiliary contact	Н
Bell alarm/Auxiliary contact	S/H
Bell alarm/Auxiliary contact used as auxiliary contact	S/H (H)
Shunt trip	ST
Undervoltage release	UR



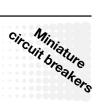


S2C-A



S2C-UA

Accessories S290 UL 1077, CSA 22.2





Auxiliary contacts

The auxiliary contacts will signal whether the breaker is in the ON or OFF position.

Description	Catalog number
Auxiliary contact	S290-H11



S290-H11

Den alaim

The bell alarm includes a set of contacts that will only signal when the breaker has tripped. Typically the contacts would be connected to an alarm or bell to signal the operator that an overcurrent trip has occured. The bell alarm also includes a test button for testing the alarm contacts without opening the breaker.

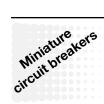
Description	Catalog number		
Signal contact	S290-S		

Shunt trip

For remote tripping of breaker, a shunt trip device can be added to the MCB. The solenoid device opens the breaker after control voltage is applied.

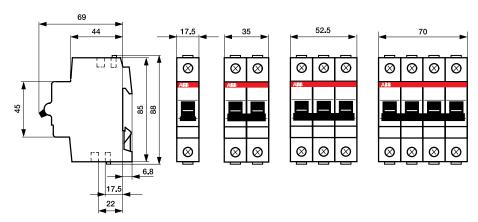
Description	Catalog number
For field mounting, left side	
110V – 415VAC	S290-A1
For field mounting, left side	
24 – 48VDC	S290-A2

Low Voltage Products & Systems 15.27

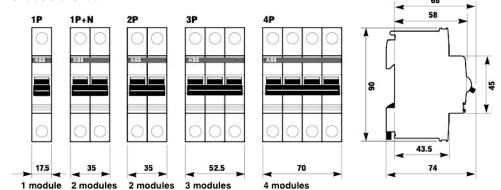


Approximate dimensions S200, S200P, S280UC, S280W, S290 UL 1077, CSA 22.2

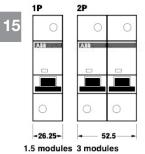
S200, S200P

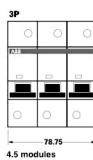



S280UC & S280W

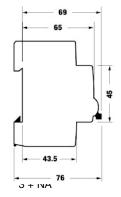


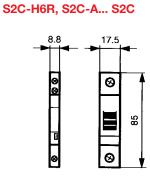
S290



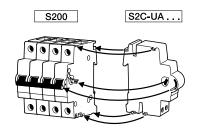


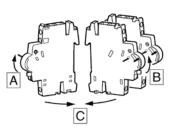


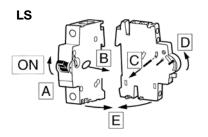




Addition of S2C-A...U

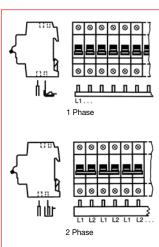




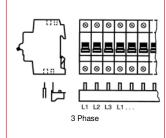


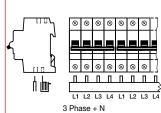
Accessories S200, S200P, S280UC, S280W UL 1077, CSA 22.2





	Pnase	
١	88888)
1		
4	00000)
-		
	L1 L2 L1 L2 L1 L2	.





1 Phase

For use on:	Amp rating	Number of poles	Phases	Busbar length (mm)	End cap catalog number	Catalog number
S200 S200 P S280UC S280W	63 80	60 60	1 1	986 986	<u>-</u> -	PS1/60 PS1/60/16

2 Phase

For	Amp rating	Number of poles	Phases	Busbar length (mm)	End cap catalog number	Catalog number
use on:	rating	oi poies		(11111)	number	number
S200 S200 P S280UC S280W	63 80	58 58	2 2	1035 1035	PS-END PS-END	PS2/58SP PS2/58/16SP

3 Phase

For use on:	Amp rating	Number of poles	Phases	Busbar length (mm)	End cap catalog number	Catalog number
	rating	OI POICS		(11111)	Hamber	Tumber
S200 S200 P	63	60	3	1065	PSB-ENDSP	PS3/60SP
S280UC S280W	80	60	3	1065	PSB-ENDSP	PS3/60/16SP

4 Phase

For use on:	Amp rating	Number of poles	Phases	Busbar length (mm)	End cap catalog number	Catalog number
S200 S200 P S280UC S280W	80 80	60 60	4 4	1056 1056	PS-END1 PS-END1	PS4/60/16SP PS4/60/16SP

NOTE

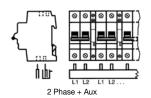
All busbars may be center fed in order to double the ampacity rating

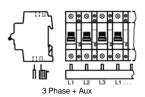
NOTE

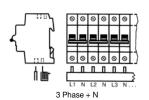
Busbars may be used on line or load side of MCBs

Accessories S200, S200P, S280UC, S280W UL 1077, CSA 22.2

1 Phase + Aux







1 Phase with 1 auxiliary

For	Amp	Number	Phases	Busbar length	End cap catalog	Catalog
use on:	rating	of poles	Filases	(mm)	number	number
S200 &	63	38	1	1044	_	PS1/38H
S200 P	80	38	1	1044	-	PS1/38/16H

2 Phase with 1 auxiliary

For	Amp	Number	Phases	Busbar length	End cap catalog	Catalog
use on:	rating	of poles	riidses	(mm)	number	number
S200 & S200 P	80	48	2	1065	PS-ENDSP	PS2/48/16SP

3 Phase with 1 auxiliary

For	Amp	Number	Phases	Busbar length	End cap catalog	Catalog
use on:	rating	of poles		(mm)	number	number
S200 & S200 P	80	39	3	980	PS-ENDSP	PS2/39/16SP

3 Phase + N, for use with 2 pole-MCBs on 3 phase/4W system

For	Amp	Number	Phases	Busbar length	End cap catalog	Catalog
use on:	rating	of poles	Filases	(mm)	number	number
S200 & S200 P	80	58	4	1048	PS-END1SP	PS4/58/16NSP

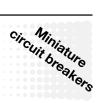
NOTE

All busbars may be center fed in order to double the ampacity rating

NOTE

Busbars may be used on line or load side of MCBs

Accessories S200, S200P, S280W, S280UC UL 1077, CSA 22.2







SZ-ESK2





Busbar tooth covers

Description	Catalog number	
Covers five unused poles of busbar	SZ-BSK	

Busbar mounted terminal block

Description	Catalog number
Busbar mounted terminal block, 1 pole, for use on all busbars, Wire size: 14 AWG to 2 AWG	SZ-ESK2

Connection terminals

Description		For	Catalog
Cross section AWG/	mm²	use on:	number
AWG 1/0 (50 mm²)	Straight	S200 &	SZ-AST55I
AWG 1/0 (50 mm ²)	90°	S200P	SZ-AST50I

Low Voltage Products & Systems 15.31