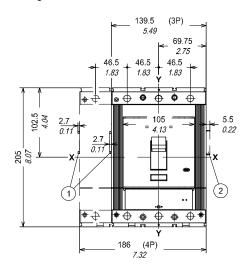
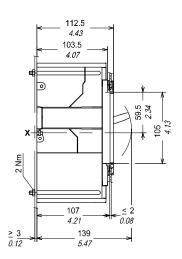
Fixed circuit breaker

Fixing on sheet

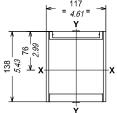
Caption

- ① Overall dimensions with cabled accessories mounted (SOR-C, UVR-C, RC221-222)
- Overall dimensions with cabled auxiliary contacts mounted (only 3Q 1SY)

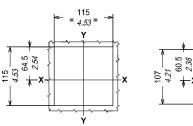


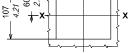


Flange for compartment door



Drilling templates of the compartment door

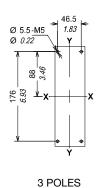


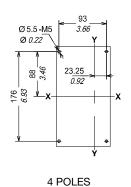


With flange (3-4 POLES)

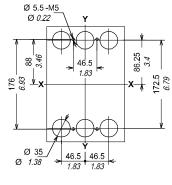
Without flange (3-4 POLES)

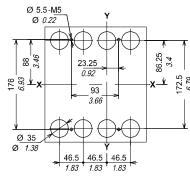
Drilling templates for support sheet For front terminals





For rear terminals





3 POLES

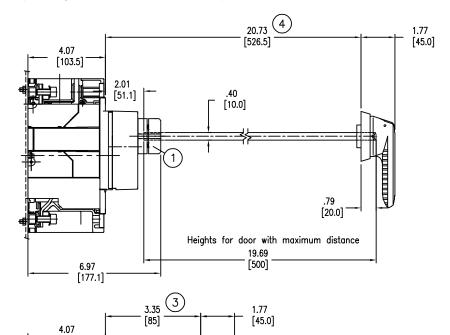
4 POLES

Approximate dimensions

T4 - T5

Variable depth mechanism with OHB handle

Pistol handle operating mechanism on the compartment door



[45.0]

.79 [20.0]

Heights for door with minimum distance

2.32

[59]



Minimum distance from hinge of enclosure door to center of shaft is 7.87 in. [200mm]

- Pistol handle operating mechanism on the compartment door
- Minimum distance from the front door with accessory
- Maximum distance from the front door with accessory

Drilling template of the compartment door

6.97 [177.1]

4.07 [103.5]

