

TECHNICAL CATALOG

Low voltage AC drives

ABB general purpose drives ACS580, 1 to 350 hp



ACS580 series Easy to use. Reliable. Good for your bottom line.

Table of contents

- 04 The all-compatible ACS580 series
- 06 Switch on simplicity without trading off efficiency
- 08 What does all-compatible mean for your application?
- 10 Typical applications
- 11 Complete offering from wall-mounted drives to cabinet installations
- 12 Common features throughout the whole ACS580 product family
- 13 Standard ACS580 drives software with versatile features
- 14 Standard interface and extensions for plug-in connectivity
- 15 How to select a drive
- 16 Technical data
- 17 Dimensions
- 18 Ratings, types and voltages
- 19 Control panel options
- 20 Additional options
- 21 Connectivity options
- 22 EMC electromagnetic compatibility
- 23 Cooling and fuses
- 24 du/dt filters
- 25 DriveTune app
- 26 Services to match your needs
- 27 A lifetime of peak performance

The all-compatible ACS580 series Effortless energy efficiency

ABB's new ACS580 drives provide the quality, reliability, and energy savings you expect from ABB drives as well as new features, such as the new primary settings menu and Bluetooth connectivity, that will make it easier to use and safer to maintain.

With offices in over 90 countries and a network of global technical partners, you can rely on ABB for technical assistance and local support worldwide.

Save time and money

The ACS580 is simple to install, commission, use, expand, and even upgrade, when the time comes. A compact design makes handling the units easy and with all the essential features built-in, commissioning and setup time is greatly reduced by leveraging the Primary Settings menus and assistants. The assistant control panel, which provides 16 different language options, can be upgraded to an optional Bluetooth control panel to enable wireless commissioning and monitoring.

The ACS580 is simple to install, commission, use, expand, and even upgrade, when the time comes.

Keep your system running smoothly

ACS580 drives are designed for customers who value reliability, high quality, and robustness in their applications. Product features, such as coated boards and compact UL Type 12 (IP55) enclosure, make the ACS580 suitable for harsh conditions.

Additionally, all ACS580 drives and their protective functions are thoroughly tested for performance at maximum temperature with nominal loads.



Contain costs to improve your bottom line

When you think of VFDs, you likely think of energy savings – and rightly so. Energy savings alone can easily justify the cost of a VFD, even on small applications that traditionally use starters. Just by up-grading from constant to variable speed, you can create energy savings of up to 50%. Add to that the ability to track the savings, in both energy and dollars, so you can evaluate the effectiveness of your system, and adjust accordingly for even more savings.

When your processes runs more efficiently, the result is not only energy savings, but minimized wear and tear on your mechanical equipment, and overall process efficiencies, which results in financial savings.

The ACS580 design helps to contain costs as well. Because all the essential features, including Safe Torque Off (STO), are integrated into the ACS580, the amount of equipment that needs to be installed, commissioned, and maintained is less.

As one of ABB's all-compatible products, fieldbus adapters, flange mounting kit, and PC tools are consistent, to simplify commissioning and minimize your need for training, as well.

Partner with ABB to achieve success

We encourage you to collaborate with ABB's factory and local VFD experts who are available throughout the lifecycle of your system. You have access to this team of experts to assist with developing functional, cost-effective, and easy-to-maintain systems, improving designs to meet specific project requirements, ensuring that you include the latest technologies, and training your staff on appropriate topics. Our goal is to ensure your success.

We also offer preventive maintenance to keep your system in tip-top shape and service plans in the event a machine does go down. You can also count on our free, 24/7/365 technical support to assist whenever you need help.

Switch on simplicity without trading off efficiency

The ACS580 general purpose drive is equipped with built-in features that simplify ordering and delivery, and reduce commissioning costs. Everything is provided in a single, compact and ready-to-use package.



Start-up and maintenance tool Drive composer PC tool for start-up, configuration, monitoring and process tuning. The PC tool is connected to the drive's control panel via a USB interface.

Simple to select, install and use

Built-in features such as an EMC filter, choke, a Modbus RTU fieldbus interface and safe torque off functionality simplify drive selection, installation and use.



Control at your fingertips The control panel's straightforward primary settings menu with assistan

primary settings menu with assistants help you set up the drive quickly and effectively.



Scalable performance

The ACS580 is a perfect match not only for simple applications, but also for applications where sophisticated speed and torque control are needed.

ACS580 drives are designed for maximum reliability.





Communication with all major automation networks Optional fieldbus adapters enable connectivity with all major industrial automation networks.



Adaptive programming Adaptive programming is ideal for creating custom programs for various applications. It does not require expertise in programming.

Designed for maximum reliability

Design features like coated circuit boards, minimized airflow through the control board section, earth fault protection and design for 40 °C ambient temperature make the ACS580 an easy choice.



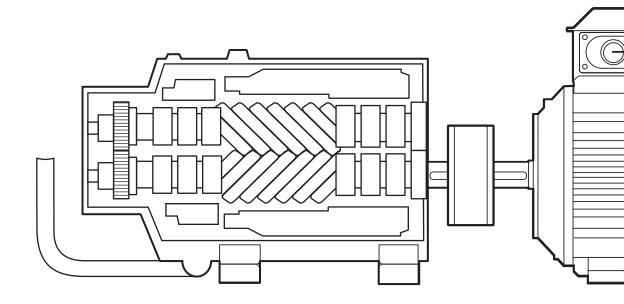
Remote monitoring

With a built-in web server and standalone datalogger, NETA-21 module enables worldwide and secure access to your drives.

What does all-compatible mean for your application?

Business all-compatible

The all-compatible drives are not just equipment – they are part of your business strategy. Whether your target is to optimize the productivity of your business or scale it from local to global, all-compatible is there for you. Shared elements throughout the product offering make the transition from one product to another easy. With offices in over 90 countries and a global network of technical partners, we are in a good position to offer technical advice and local support, worldwide.



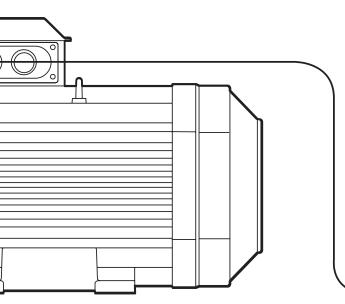
Process all-compatible

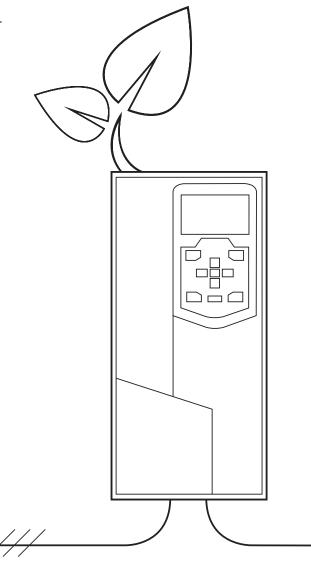
The drives are compatible with various processes. They can control virtually any type of AC motor, provide extensive input/output connectivity and support all major fieldbus protocols. The drives cover a wide voltage and power range, and have the flexibility and scalability to enable one drive platform to control almost any application or process, making your drive selection easy.

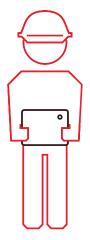
Environment all-compatible

There is increased demand for industries to reduce their impact on the environment. Our drives can help you reduce energy consumption in a wide range of applications. The energy optimizer feature ensures maximum torque per ampere, reducing energy drawn from the supply. The built-in energy efficiency calculators help you to analyze and optimize your processes. By leveraging our energy appraisals, you can investigate the energy-saving potential of selected applications.

Our wall-mounted ACS580 general purpose drives fulfill the highest energy efficiency class, further reducing environmental impact. In addition, all ACS580 general purpose drives are compatible with high-efficiency and SynRM motors.







Human all-compatible

All our drives share easy-to-use interfaces, saving you time during drive commissioning and maintenance. When you have learned it once, you can use it with all the drives in our all-compatible drives portfolio.

With the PC tool, you get extensive drive monitoring capabilities and quick access to the drive settings. Integrated and certified safety features provide safety for machine operators. To further improve the user experience, we have developed mobile apps that can be utilized in interacting with the drive. These apps give you an easy graphical interface for management, maintenance and servicing of your drives.

The control panel supports 16 languages.

Typical applications

ACS580 drives improve process performance, increase productivity and ensure machine and personnel safety

Pumps

Standard features

- Power range up to 350hp available in different enclosure versions
- Motor cables up to 1,000 ft (300 m)
- Built-in choke in all ACS580 devices for harmonic mitigation in partial loads

Fans

Standard features

- Compact UL Type 12 devices with coated PCBs for stand-alone installation
- EMC level C2 for installation in the 1st environment
- Support for high efficiency, PM and SynRM motors

Compressors

Standard features

- Broad support for different fieldbus protocols
- STO for machinery safety
- Power range up to 350hp

Conveyors

Standard features

- Integrated braking chopper up to 30hp
- Compact UL Type 12 enclosure
- STO for machinery safety
- External +24 V supply (optional on R1-R5 frame) to maintain communication when the mains supply is disconnected.

Mixers

Standard features

- Vector control ensures high starting torque at low speeds
- STO for personnel / machinery safety
- Connectivity: Control panels / IO / Fieldbus options
- Coated control boards







Compact solutions for wall-mounted drives

No matter the frame size or power range, all ACS580 drives bring you ease of use, scalability and quality.

O1 Wall-mounted ACS580 UL Type 1 drive O2 Wall-mounted ACS580

UL Type 12 drive

Wall-mounted UL Type 1 drives

Wall-mounted UL Type 1 drives are available in a power range of 1 to 350hp at 480V. Side-by-side mounting, flange mounting and horizontal mounting are all available for wall-mounted ACS580 drives.

Wall-mounted UL Type 12 drives

The UL Type 12 drive is designed for applications exposed to dust, moisture, vibrations and other harsh environments. It is similar in size to the compact UL Type 1 drives, which provides significant savings in space, maintenance, engineering, and material costs, as well as in setup and commissioning time.



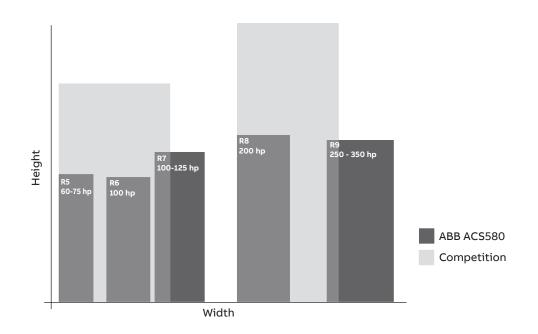
01

02



Competitive advantage

The footprint of the ACS580 is significantly smaller when compared to similar horsepower ratings of the competition.



Common features throughout the whole ACS580 product family



Standard ACS580 features

Choke and EMC

- Swinging choke technology to mitigate harmonics
- Fulfills standard the EN61000-3-12 standard
- EMC C2 filter allows installation in first
 environment

Scalar and vector control for process control

- Scalar control for effortless process control
- Vector control for accurate and energy-efficient speed and torque control in demanding applications
- Support for induction, permanent magnet and synchronous reluctance motors (SynRM)

Extensive I/O connections

- The ACS580 features extensive I/O connections for flexible configuration in various applications
- Colored terminals for easy configuration
- Assistant control panel and primary settings
- The ACS-AP-S assistant control panel speaks 16 different languages
- USB interface for PC and tool connection
- · Help button for problem-solving

Integrated safe torque off (STO)

- Safe torque off for implementing safe machinery
- SIL 3, PL e

Brake control

• Braking control is integrated into ACS580 drives. A brake chopper is built-in as standard for ACS580 frames up to R3.

Performance

• The ACS580 is suitable not only for variable torque applications but also for basic constant torque applications



Shared features of the ABB all-compatible drives portfolio

Adaptive programming

- ACS580 firmware includes an easy-to-use and visual adaptive programming feature.
- Adaptive programming can be used to add logical functions and conditions for process finetuning.

Same PC tools for ABB all-compatible drives

- Free Drive Composer entry available at www.abb.com.
- Same parameter structure makes the all-compatible platform easy to use.

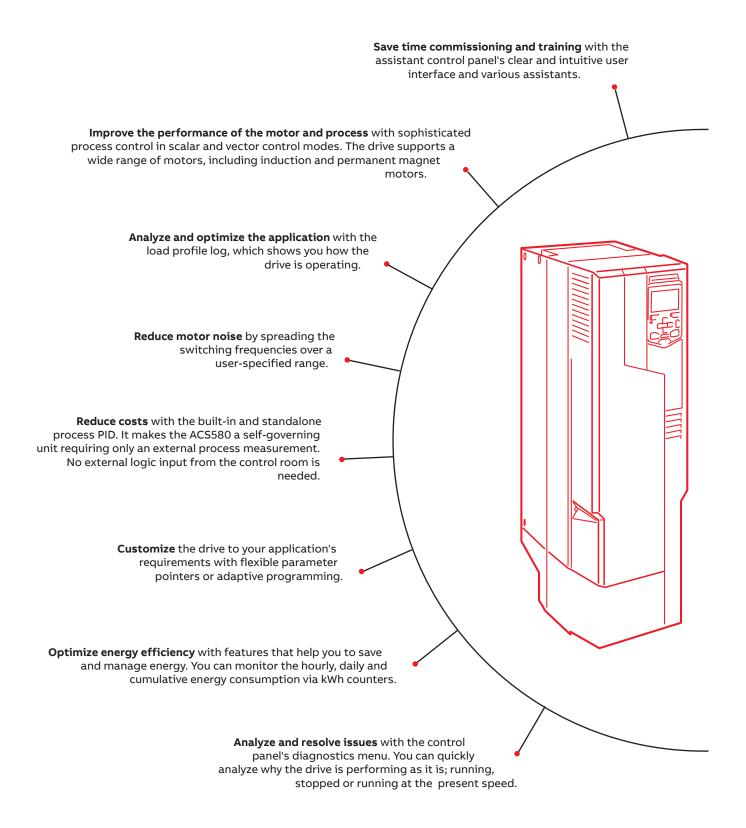
ATEX-certified PTC thermistor support

- The ACS580 can be equipped with an optional CPTC-02 ATEX-certified PTC sensor.
- The safety integrity level for the CPTC-02 module is SIL 2/PL c.

Connectivity

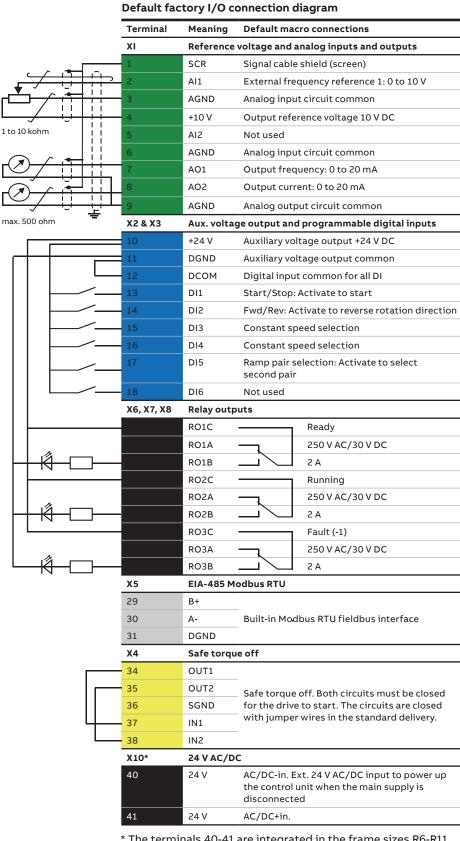
- The ACS580 supports F-series fieldbus adapters used in the ABB all-compatible platform.
- Mobile phone connectivity via the optional Bluetooth assistant control panel.
- Fieldbus settings are made easy with the redesigned simple settings menu.

Standard ACS580 drives software with versatile features



Standard interface and extensions for plug-in connectivity

ACS580 drives offer a wide range of standard interfaces. In addition, the drive has two option slots that can be used for extensions, including fieldbus adapters and input/ output extension modules that allow an external +24 V supply for frame sizes R1 to R5. For further information, please see the ACS580 user manual.

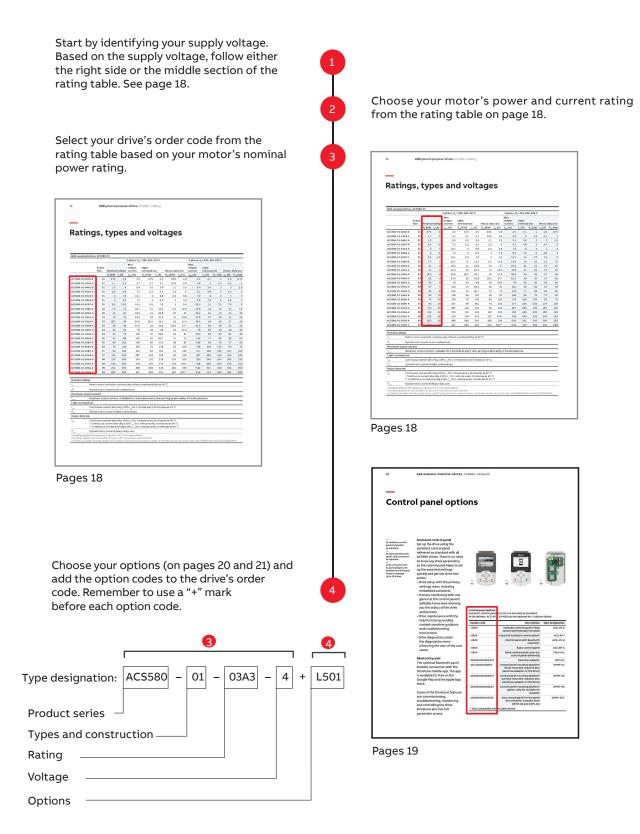




* The terminals 40-41 are integrated in the frame sizes R6-R11. For the frame sizes R1-R5 I/O options (+L) are needed.

How to select a drive

The right drive is extremely easy to select. The following instructions show you how to order the right drive for your application.



Technical data

Mains connection					
Voltage and power range	3-phase, U _№ 380 to 480 V, +10%/-15% ACS580-01: 1 to 350 hp (0.75 to 250 kW)				
Frequency	from 48 to 63 Hz				
Power factor	cosφ = 0.98				
Efficiency (at nominal power)	98%				
Motor connection					
Voltage	0 to U _N , 3-phase				
Frequency	0 to 500 Hz				
Motor control	Scalar and vector control				
Torque control	Torque step rise time: <10 ms with nominal torque Non-linearity: ± 5% with nominal torque				
Speed control	Static accuracy: 20% of motor nominal slip Dynamic accuracy: 1% seconds with 100% torque step				
Product compliance					
Machinery Directive 20 EMC Directive 2004/10 RoHS directive 2011/6	2006/95/EC, EN 61800-5-1: 2007 006/42/EC, EN 61800-5-2: 2007 08/EC, EN 61800-3: 2004 + A1: 2012 5/EU em ISO 9001 and Environmental system				

ISO 14001 Waste electrical and electronic equipment directive (WEEE) 2002/96/EC RoHS directive 2011/65/EU UL, EAC, RCM, UL, CUL


EMC according to EN 61	800-3: 2004 + A1: 2012
Frames R1 to R9 with bu	ilt-in C2 category filter as standard
Environmental limits	
Ambient temperature	
Transport Storage	-40 to +70 °C -40 to +70 °C
Operation area	ACS580-01: -15 to +50 °C. No frost allowed R1 to R9 from +40 to +50 °C with derating
Cooling method Air-cooled	Dry clean air
Altitude 0 to 1 ,000 m 1,000 to 4,000 m	Without derating With derating of 1%/100 m
Relative humidity	5 to 95%, no condensation allowed
Degree of protection	ACS580-01: UL Type 1 (IP21) as standard. UL Type 12 (IP55) as option (frames R1 to R9)
Functional safety	Safe torque off (STO according EN 61800-5-2) IEC 61508 ed2: SIL 3. IEC 61511: SIL 3. IEC 62061: SIL CL 3. EN ISO 13849-1: PL e
Contamination levels	No conductive dust allowed
Storage	IEC 60721-3-1. Class 1C2 (chemical gases). Class 1S2 (solid particles)*
Operation	IEC 60721-3-3. Class 3C2 (chemical gases). Class 3S2 (solid particles)*
Transportation	IEC 60721-3-2. Class 2C2 (chemical gases) Class 2S2 (solid particles)*

*C = chemically active substances

S = mechanically active substances

Dimensions

ACS580-	01 UL Ty	pe 1 (IP21)							
	Height			Width		Depth		Weight	Weight	
Frames	H1* in	mm	H2** in	mm	in	mm	in	mm	lb	kg
R1	14.7	373	13	331	4.9	125	8.8	223	10.6	4.8
R2	18.6	473	17	432	4.9	125	9	229	14.3	6.5
R3	19.3	490			8	203	9	229	26	11.8
R4	22.9	580			8	203	10.1	257	41.9	19
R5	28.8	732	23.5	596	8	203	11.6	295	62.4	28.3
R6	28.6	727	21.6	548	9.9	252	14.5	369	93.5	42.4
R7	34.6	880	23.6	600	11.2	284	14.6	370	119.1	54
R8	38	965	26.8	680	11.8	300	15.5	393	152.2	69
R9	37.6	955	26.8	680	15	380	16.5	418	213.9	97



* Front height of the drive with conduit box ** Front height of the drive without conduit box

ACS580-	01 UL Type	e 12 (IP55)	(option +E	3056)					
	Height*		Width	Width		Depth		Weight	
Frames	in	(mm)	in	mm	in	mm	lb	kg	
R1	15.9	403	5.6	128	9.2	233	11.25	5.1	
R2	19.8	503	5.1	128	9.4	239	14.8	6.7	
R3	19.3	490	8.1	206	9.3	237	28.7	13	
R4	25	636	8	203	10.4	265	44.1	20	
R5	28.9	732	8	203	12.6	320	64	29	
R6	28.6	726	9.9	252	15	380	94.9	43	
R7	34.7	880	11.2	284	15	380	123.5	56	
R8	38	965	11.8	300	17.8	452	169.8	77	
R9	37.6	955	15	380	18.8	380	227.1	103	



* Front height of the drive with conduit box

Ratings, types and voltages

Wall-mounted driv	ves, ACS580-01					
3-phase, <i>U</i> _N = 440,	460, 480 V					
	Frame	Max. output current	Light ov	erload use	Heavy-d	uty use
Type code	Size	I _{max} (A)	I _{Ld} (А)	<i>P</i> _{Ld} (hp)	<i>I</i> _{нd} (А)	<i>Р</i> _{нd} (hp)
ACS580-01-02A1-4	R1	2.9	2.1	1	1.6	0.75
ACS580-01-03A0-4	4 R1	3.8	3	1.5	2.1	1
ACS580-01-03A5-4	4 R1	5.4	3.5	2	3	1.5
ACS580-01-04A8-4	4 R1	6.1	4.8	3	3.4	2
ACS580-01-06A0-4	4 R1	7.2	6	3	4	3
ACS580-01-07A6-4	4 R1	8.6	7.6	5	4.8	3
ACS580-01-012A-4	4 R1	11.4	12	7.5	7.6	5
ACS580-01-014A-4	4 R2	19.8	14	10	11	7.5
ACS580-01-023A-4	4 R2	25.2	23	15	14	10
ACS580-01-027A-4	R3	37.8	27	20	21	15
ACS580-01-034A-4	4 R3	48.6	34	25	27	20
ACS580-01-044A-	4 R3	61.2	44	30	34	25
ACS580-01-052A-4	4 R4	76	52	40	40	30
ACS580-01-065A-4	1 R4	104	65	50	52	40
ACS580-01-077A-4	1.‡ R4	122	77	60	65	50
ACS580-01-078A-4	4 R5	122	77	60	65	50
ACS580-01-096A-4	4 R5	148	96	75	77	60
ACS580-01-124A-4	R6	178	124	100	96	75
ACS580-01-156A-4	₽ R7	247	156	125	124	100
ACS580-01-180A-4	₽ R7	287	180	150	156	125
ACS580-01-240A-4	4 R8	350	240	200	180	150
ACS580-01-260A-4	4 R8	418	260	200	240*	150
ACS580-01-302A-4	4 [‡] R8	TBD	302	250	260	200
ACS580-01-361A-4	₽ R9	542	361	300	302	250
ACS580-01-414A-4	4 R9	542	414	350	361**	300
[‡] Coming soon						
Nominal ratings						
I _N Ra	ted current available	e continuous	sly without	overloadabili	ty at 40 °C.	
P _N Ty	pical motor power ir	no-overloa	d use.			
Maximum output						
Ma	aximum output curre drive temperature.	ent. Availabl	e for 2 seco	onds at start,	then as lon	g as allowed
I _{max} by Light-overload us						
	ontinuous current all	owing 110%	l. for 1 mi	nute every 10	minutes at	40 °C.
	pical motor power in					
Heavy-duty use	poner il					
	ntinuous current all	owing 150%	for 1 m	inute every 10) minutes a	t 40 °C
* (ontinuous current alle Continuous current a Continuous current	llowing 130	% <i>I</i> _{Hd} for 1	minute every	10 minutes	at 40 °C.
	pical motor power ir		na			
110 2	• •					

The ratings apply for the frames R1 to R9 up to +40 °C in enclosure class 21.

For derating at higher altitudes, temperatures, switching frequencies or enclosure classes, see the HW manuals, document codes: 3AXD50000018826 and 3AXD50000015497.

Control panel options

01 Acc

01 Assistant control panel is included as standard.

02 Optional Bluetooth panel. USB connection as standard.

03 By using the CDPI-01 panel adapter, the assistant control panel is able to manage up to 32 drives.

Assistant control panel

Set up the drive using the assistant control panel delivered as standard with all ACS580 drives. There is no need to know any drive parameters, as the control panel helps to set up the essential settings quickly and get the drive into action.

- Drive setup with the primary settings menu including embedded assistants
- Process monitoring with one glance at the control panel's editable home view showing you the status of the drive and process
- Drive maintenance with the help function providing context-sensitive guidance and troubleshooting instructions
- Drive diagnostics under the diagnostics menu informing the user of the root cause.

Bluetooth panel

The optional Bluetooth panel enables connection with the Drivetune mobile app. The app is available for free on the Google Play and the Apple App store.

Some of the Drivetune features are: commissioning, troubleshooting, monitoring and controlling the drive. Drivetune also has full parameter access.



Control panel options

Assistant control panel ACS-AP-S is included as standard in the delivery. ACS-AP-S (+J400) can be replaced by +J options below.

Option code	Description	Type designation
+J400	Assistant control panel (+J400 option automatically included)	ACS-AP-S
+J425	Industrial Assistant control panel*	ACS-AP-I
+J429	Control panel with Bluetooth interface*	ACS-AP-W
+]424	Blank control panel cover (no control panel delivered)	CDUM-01
3AXD50000004419	Panel bus adapter	CDPI-01
3AUA0000108878	Control panel mounting platform (flush mounted, requires also panel bus adapter on the drive)	DPMP-01
3AXD50000010763	Door mounting kit for the panel, surface mounted (for one drive, contains both DPMP-02 and CDPI- 01)	DPMP-EXT

* Also compatible with ACS880 drives

Additional options

04 Cold configuration adapter CCA-01

05 Remote monitoring tool NETA-21

06 Drive composer PC tool

Safe configuration for unpowered drives

The CCA-01 cold configuration adapter provides a serial communication interface for unpowered ACS580 drives. With the adapter, safety isolation of both serial communication and control board power supply is possible. The power supply is taken from a PC USB port.

Remote monitoring access worldwide

The NETA-21 remote monitoring tool gives easy access to the drive via the Internet or local Ethernet network. NETA-21 comes with a built-in web server. Compatible with standard web browsers, it ensures easy access to a web-based user interface. Through the web interface, the user can configure drive parameters, and monitor drive log data, load levels, runtime, energy consumption, I/O data and bearing temperatures of the motor connected to the drive.

PC tools

The Drive composer PC tool offers fast and harmonized setup, commissioning and monitoring for all-compatible drives. The free version of the tool provides start-up and maintenance capabilities and gathers all drive information, such as parameter loggers, faults, backups and lists, into a support diagnostics file. Drive composer pro provides additional features such as custom parameter windows, graphical control diagrams of the drive's configuration, and improved monitoring and diagnostics.



Ordering code	Description	Type designation
3AXD50000019865	Cold configurator adapter, packed kit	CCA-01

Remote monitoring option

Ordering code	Description	Type designation
3AUA0000094517	2 x panel bus interface 2 x 32 = max. 64 drives 2 x Ethernet interface SD memory card USB port for WLAN/3G	NETA-21

Connectivity options

— 07 ACS580 is compatible with many fieldbus protocols —

08 Input/output extension modules Fieldbus adapter modules The ACS580 general purpose drives are compatible with a wide range of fieldbus protocols. The drive comes with Modbus RTU fieldbus interface as standard. Fieldbus communication reduces wiring costs when compared to traditional hard-wired input/ output connections.



Option code	Fieldbus protocol	Adapter
+K451	DeviceNet™	FDNA-01
+K454	PROFIBUS DP. DPV0/DPV1	FPBA-01
+K457	CANopen®	FCAN-01
+K458	Modbus RTU	FSCA-01
+K462	ControlNet	FCNA-01
+K469	EtherCAT [®]	FECA-01
+K470	POWERLINK	FEPL-02
+K473	EtherNet/IP™, Modbus TCP, PROFINET IO	FENA-11
+K475	Two port EtherNet/IP™, Modbus TCP, PROFINET IO	FENA-21

Input/output extension modules

Standard input and output can be extended by using optional analog and digital input/output extension modules. The modules are easily installed in the extension slots located on the drive.



I/O options

Option code	Description	Type designation
+L501	External 24 V AC and DC 2 x RO and 1 x DO	CMOD-01
+L523	External 24 V and isolated PTC interface	CMOD-02
+L512	115/230 V digital input 6 x DI and 2 x RO	CHDI-01
+L537	ATEX certified PTC interface and external 24V	CPTC-02

EMC – electromagnetic compatibility

Every ACS580 drive is equipped with a built-in filter to reduce high-frequency emissions. EMC product standard (EN 61800-3) category C2 is fulfilled in wallmounted drives.

EMC standards

The EMC product standard (EN 61800-3) covers the specific EMC requirements stated for drives (tested with motor and motor cable) within the EU. EMC standards such as EN 55011 or EN 61000-6-3/4 are applicable to industrial and domestic equipment and systems, including the components inside the drive. Drive units complying with the requirements of EN 61800-3 are compliant with comparable categories in EN 55011 and EN 61000-6-3/4 but not necessarily vice versa. EN 55011 and EN 61000-6-3/4 do not specify cable length or require a motor to be connected as a load. The emission limits are comparable to EMC standards according to the table below.

Domestic environments versus public low voltage networks

The first environment includes domestic premises. It also includes establishments directly connected without an intermediate transformer to a low voltage power supply network that supplies buildings used for domestic purposes. The second environment includes all establishments directly connected to public low voltage power supply networks.

EMC according to EN 61800-3 product standard	EN 61800-3 product standard	EN 55011. product family standard for industrial, scientific and medical (ISM) equipment	EN 61000-6-4, generic emission standard for industrial environments	EN 61000-6-3, generic emission standard for residential, commercial and light-industrial environment
1 st environment, unrestricted distribution	Category C1	Group 1. Class B	Not applicable	Applicable
1 st environment, restricted distribution	Category C2	Group 1. Class A	Applicable	Not applicable
2 nd environment, unrestricted distribution	Category C3	Group 2. Class A	Not applicable	Not applicable
2 nd environment, restricted distribution	Category C4	Not applicable	Not applicable	Not applicable

Туре	Voltage	Frame sizes	1 st environment, restricted distribution, C2, grounded network (TN)	2 nd environment, unrestricted distribution, C3, grounded network (TN)	2 nd environment, unrestricted distribution, C3, ungrounded network (IT)
ACS580-01	380 - 480 V	R1 - R5	Standard device, cable length 100 m	Standard device, cable length 100 m	_
ACS580-01	380 - 480 V	R6 - R9	Standard device, cable length 150 m	Standard device, cable lenght 150 m	-

Cooling and fuses

Cooling

ACS580 drives are fitted with variable-speed cooling air fans. The cooling air must be free from corrosive materials and not exceed the maximum ambient temperature of 40°C for frames R1 to R9 (50°C with derating). The speed-controlled fans cool the drive only when needed, which reduces overall noise level and energy consumption.

Fuse connections

Standard fuses can be used with ABB general purpose drives. For input fuses, see the table below.

Wall-mounted drives, ACS580-01

Type designation	Frame size	Cooling Air Flow 380 to 480V units				Reccomended UL Input Protection fuses				
		Heat dissipation*		Air flow		Max. noise level**	I _N	Voltage rating	Bussmann type***	UL class
		W	BTU/Hr	m3/h	ft3/hr	dBA	А	v		
ACS580-01-02A1-4	R1	45	155	34	20	55	15	600	JJS-15	Т
ACS580-01-03A0-4	R1	55	187	34	20	55	15	600	JJS-15	Т
ACS580-01-03A5-4	R1	66	224	34	20	55	15	600	JJS-15	Т
ACS580-01-04A8-4	R1	84	288	34	20	55	15	600	JJS-15	Т
ACS580-01-06A0-4	R1	106	362	50	29	55	15	600	JJS-15	Т
ACS580-01-07A6-4	R1	133	454	50	29	55	15	600	JJS-15	Т
ACS580-01-012A-4	R1	174	593	50	29	55	15	600	JJS-15	Т
ACS580-01-014A-4	R2	228	777	128	75	66	30	600	JJS-30	Т
ACS580-01-023A-4	R2	322	1100	128	75	66	30	600	JJS-30	т
ACS580-01-027A-4	R3	430	1469	179	105	70	40	600	JJS-40	т
ACS580-01-034A-4	R3	525	1791	179	105	70	50	600	JJS-50	т
ACS580-01-044A-4	R3	619	2114	179	105	70	60	600	JJS-60	т
ACS580-01-052A-4	R4	835	2852	134	79	69	80	600	JJS-80	т
ACS580-01-065A-4	R4	1024	3497	134	79	69	90	600	JJS-90	т
ACS580-01-077A-4‡	R4	1240	4235	139	82	63	110	600	JJS-110	Т
ACS580-01-078A-4	R5	1240	4235	139	82	63	110	600	JJS-110	т
ACS580-01-096A-4	R5	1510	5157	139	82	63	150	600	JJS-150	т
ACS580-01-124A-4	R6	1476	5041	435	256	67	200	600	JJS-200	т
ACS580-01-156A-4	R7	1976	6748	450	265	67	225	600	JJS-225	т
ACS580-01-180A-4	R7	2346	8012	450	265	67	300	600	JJS-300	т
ACS580-01-240A-4	R8	3336	11393	550	324	65	350	600	JJS-350	т
ACS580-01-260A-4	R8	3936	13422	550	324	65	400	600	JJS-400	т
ACS580-01-302A-4‡	R8	4836	16516	1150	677	68	500	600	JJS-500	Т
ACS580-01-361A-4	R9	4836	16516	1150	677	68	500	600	JJS-500	т
ACS580-01-414A-4	R9	6036	20614	1150	677	68	600	600	JJS-600	т

[‡]Coming soon

* Heat dissapation value is a reference for cabinet thermal design

** The maximum noise level is at full fan speed. When the drive is not operating at full load and at maximum ambient temperature the noise level is lower.

***ABB does not require Bussmann brand fuses. Fuses which meet the appropriate UL class type, current rating, and are rated at 600V, 200 kA may be used.

dv/dt filters

dv/dt filtering suppresses inverter output voltage spikes and rapid voltage changes that stress motor insulation. Additionally, dv/dt filtering reduces capacitive leakage currents and high-frequency emissions from the motor cable as well as highfrequency losses and bearing currents in the motor.

The need for dv/dt filtering depends on the motor insulation. For information on the construction of the motor insulation, consult the manufacturer. More information on the dv/dt filters can be found in the ACS580 hardware manual.

External dv/dt filter for ACS580-01

Dimensions and	weights	of the	dv/dt	filter

	du/dt filter type * 3 filters included, dimensions apply to one filter.				
ACS580 480 V	Unprotected IP00	Protected to IP22	Protected to IP54		
ACS580-01-02A1-4	V1K4A00	V1K4A01	V1K4A03		
ACS580-01-03A0-4	V1K4A00	V1K4A01	V1K4A03		
ACS580-01-03A5-4	V1K6A00	V1K6A01	V1K6A03		
ACS580-01-04A8-4	V1K6A00	V1K6A01	V1K6A03		
ACS580-01-06A0-4	V1K8A00	V1K8A01	V1K8A03		
ACS580-01-07A6-4	V1K12A00	V1K12A01	V1K12A03		
ACS580-01-012A-4	V1K18A00	V1K18A01	V1K18A03		
ACS580-01-014A-4	V1K25A00	V1K25A01	V1K25A03		
ACS580-01-023A-4	V1K27A00	V1K27A01	V1K27A03		
ACS580-01-027A-4	V1K35A00	V1K35A01	V1K35A03		
ACS580-01-034A-4	V1K45A00	V1K45A01	V1K45A03		
ACS580-01-044A-4	V1K55A00	V1K55A01	V1K55A03		
ACS580-01-052A-4	V1K80A00	V1K80A01	V1K80A03		
ACS580-01-065A-4	V1K80A00	V1K80A01	V1K80A03		
ACS580-01-077A-4 [‡]	V1K110A00	V1K110A01	V1K110A03		
ACS580-01-078A-4	V1K110A00	V1K110A01	V1K110A03		
ACS580-01-096A-4	V1K130A00	V1K130A01	V1K130A03		
ACS580-01-124A-4	V1K160A00	V1K160A01	V1K160A03		
ACS580-01-156A-4	V1K200A00	V1K200A01	V1K200A03		
ACS580-01-180A-4	V1K250A00	V1K250A01	V1K250A03		
ACS580-01-240A-4	V1K305A00	V1K305A01	V1K305A03		
ACS580-01-260A-4	V1K305A00	V1K305A01	V1K305A03		
ACS580-01-302A-4 [#]	V1K362A00	V1K362A01	V1K362A03		
ACS580-01-361A-4	V1K362A00	V1K362A01	V1K362A03		
ACS580-01-414A-4	V1K420A00	V1K420A01	V1K420A03		

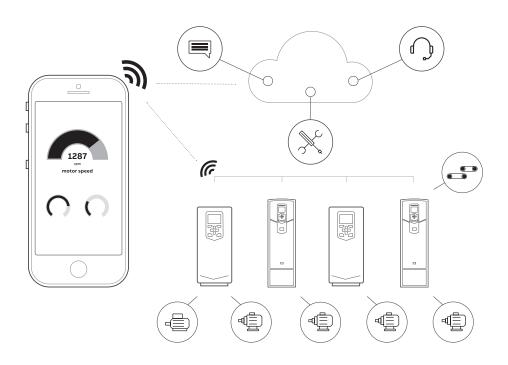
[‡]Coming soon

Dimensions and weights of the dv/dt filters						
du/dt filter	Height	Width	Depth	Weight		
	in	in	in	lb		
V1K4A00	9	5.5	7.25	8		
V1K8A00	9	5.5	7.25	8		
V1K12A00	9	5.5	7.25	8		
V1K18A00	9	5.5	8.25	12		
V1K25A00	9	5.5	8.25	12		
V1K27A00	9	5.5	8.25	14		
V1K35A00	12	8	9	17		
V1K45A00	12	8	9	17		
V1K55A00	12	8	9	23		
V1K110A00	12	8	10.25	40		
V1K130A00	8.5	11	9.5	55		
V1K160A00	8.5	11	10.5	60		
V1K200A00	8.5	11	10.25	60		
V1K250A00	8.5	11	10.25	65		
V1K305A00	8.75	11	12.25	80		
V1K362A00	8.5	11.75	12	80		
V1K420A00	10	11.75	13.75	95		
V1K4A01	9	5.5	10	11		
V1K8A01	9	5.5	10	11		
V1K12A01	9	5.5	10	11		
V1K12A01	9	5.5	10	15		
V1K16A01	9	5.5	10	15		
V1K25A01 V1K27A01	9	5.5	10	15		
V1K27A01 V1K35A01	12	8	11.5	23		
V1K35A01 V1K45A01		-				
	12	8	11.5	23		
V1K55A01	12	8	11.5	23		
V1K110A01	16.5	18	15	68		
V1K130A01	16.5	18	15	83		
V1K160A01	16.5	18	15	83		
V1K200A01	16.5	18	15	93		
V1K250A01	16.5	18	15	93		
V1K305A01	16.5	18	30	117		
V1K362A01	16.5	18	30	117		
V1K420A01	16.5	18	30	132		
V1K4A03	11.45	10	12	25		
V1K8A03	11.45	10	12	25		
V1K12A03	11.45	10	12	25		
V1K18A03	11.45	10	12	25		
V1K25A03	11.45	10	12	29		
V1K27A03	19.18	15.62	19.5	29		
V1K35A03	19.18	15.62	19.5	56		
V1K45A03	19.18	15.62	19.5	56		
V1K55A03	19.18	15.62	19.5	56		
V1K110A03	19.18	15.62	19.5	74		
V1K130A03	19.18	15.62	19.5	89		
V1K160A03	19.18	15.62	19.5	99		
V1K200A03	19.18	15.62	19.5	99		
V1K250A03	19.18	15.62	19.5	99		
V1K305A03	22.15	20.62	28.5	109		
V1K362A03	22.15	20.62	28.5	109		
V1K420A03	22.15	20.62	28.5	156		

Save time, ease troubleshooting and improve drive performance with ABB smartphone apps

Better connectivity and user experience with Drivetune

Easy and fast access to product information and support



Manage your drives and the process lines and machines they control





Easy access to cloud-based drive and process information from anywhere via an online connection



Simplified user guidance with instant access to drive status and configuration

Start up, commission and tune your drive and application



Performance optimization via drive troubleshooting features and fast support

Access information anywhere

Download the apps using the QR codes below or directly from the app stores

Google pla

- 🗖





Available on the App Store



Drivetune for commissioning and managing drives

Drive Services Your choice, your future

The future of your drives depends on the service you choose.

Whatever you choose, it should be a well-informed decision. No guesswork. We have the expertise and experience to help you find and implement the right service for your drive equipment. You can start by asking yourself these two critical questions:

- Why should my drive be serviced?
- What would my optimal service options be?

From here, you have our guidance and full support along the course you take, throughout the entire lifetime of your drives.

Your choice, your business efficiency

ABB Drive Care agreement lets you focus on your core business. A selection of predefined service options matching your needs provides optimal, more reliable performance, extended drive lifetime and improved cost control. So you can reduce the risk of unplanned downtime and find it easier to budget for maintenance.

We can help you more by knowing where you are! Register your drive at www.abb.com/drivereg for extended warranty options and other benefits.

Service to match your needs

Your service needs depend on your operation, life cycle of your equipment and business priorities. We have identified our customers' four most common needs and defined service options to satisfy them. What is your choice to keep your drives at peak performance?



Operational efficiency

Example services include:

- Drive Care Agreement
- Commissioning
- Spare Parts
- Preventive Maintenance
- Drive Exchange



Rapid

response

Example services include:

- Technical Support
- Drive Exchange
- On-Site Repair
- Spare Parts
- Training



Life cycle management

Example services include:

- Preventive Maintenance
- Hardware Upgrades
- Control Upgrades
- Retrofits



Performance improvement

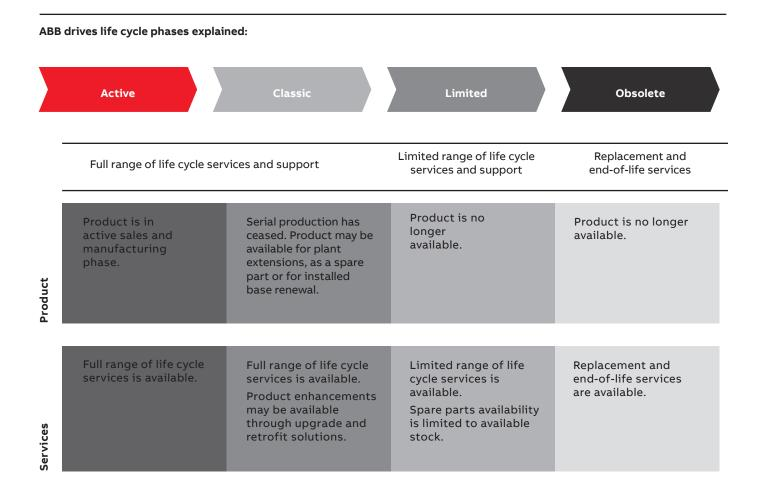
Example services include:

- Drive Care Agreement
- Training
- Preventive Maintenance
- Hardware Upgrades
- Control Upgrades
- Retrofits
- Workshop Repair

A lifetime of peak performance

You're in control of every life cycle phase of your drives. At the heart of drive services is a fourphase product life cycle management model. This model defines the services recommended and available throughout drives lifespan.

Now it's easy for you to see the exact service and maintenance available for your drives.



Keeping you informed

We notify you every step of the way using life cycle status statements and announcements.

Your benefit is clear information about your drives' status and precise services available. It helps you plan the preferred service actions ahead of time and make sure that continuous support is always available.

Step 1

Life Cycle Status Announcement

Provides early information about the upcoming life cycle phase change and how it affects the availability of services.

Step 2

Life Cycle Status Statement

Provides information about the drive's current life cycle status, availability of product and services, life cycle plan and recommended actions.



ACS580-PHTC01U-EN REVA EFFECTIVE: 11/15/2017

© Copyright 2017 ABB. All rights reserved. Specifications subject to change without notice.