

Motor-Driven Analog Reset Timer

		ON DELAY			
		Timing Sequence**			
SWITCH	CONTACTS	Before Start	During Cycle	*	End of Cycle *
Instantaneous	14-9/6-8				
	14-10/6-7				
Delayed (D ₂)	11-12				
	11-13				
Delayed (D ₁)	4-5				
	4-3				

^{*} D, trips approximately 1/2% of range after end of cycle.

^{**} Assumes a sustained closed start signal (i.e. longer than the dial set time).

		OFF DELAY			
		Timing Sequence**			
SWITCH	CONTACTS	Before Start	During Cycle	*	End of Cycle *
Instantaneous	14-9/6-8				
	14-10/6-7				
Delayed (D ₂)	11-12				
	11-13				
Delayed (D ₁)	4-5				
	4-3				

^{*} D₂ trips approximately 1/2% to 5% of range after end of cycle.

BLACK Circuit Closed GRAY Circuit Open Noted for its circuit flexibility, the 305 also provides the highest accuracy among analog timers. Available for either ON-Delay or OFF-Delay operation.

The 305 provides delay, interval or pulse timing function for up to 7 load circuits through two instantaneous and two delayed switches. It features a plug-in design and cycle progress indication.

HIGHEST ACCURACY: Because of its exclusive infinite engagement clutch, the 305 has a repeat accuracy of 0.2%, highest of any timer in its class.

PLUG-IN AND DUST-TIGHT DESIGN: By virtue of its true plug-in design, the body of a 305 can be replaced in seconds without disturbing the housing or disconnecting the wiring. Its gasketed dial assembly forms a dust-tight seal against the housing, whether panel or surface-mounted.

FASTEST RESET: All 305 timers reset to a full-scale setting within 0.1 second, proportionately faster for shorter settings.

CIRCUIT FLEXIBILITY: All the contacts of its two instantaneous and two delayed load switches are externally accessible at a 14 point terminal block.

LONGEST LIFE: With an average mechanical life expectancy of over 5,000,000 operations before the first failure, the 305 is the leader in

PILOT LIGHT: A built-in pilot light indicates that the timer is running.



OPERATION

The 305 is a synchronous motor-driven timer with an electrically-operated clutch equipped either for ON-Delay or OFF-Delay operation.

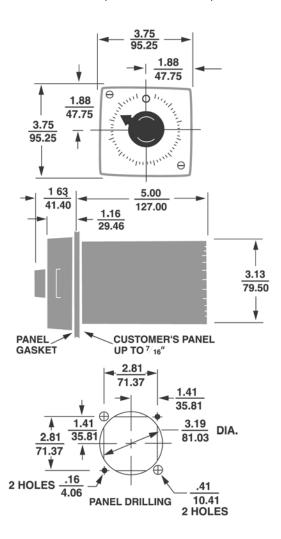
ON-DELAY: When power is applied (start signal on), the clutch solenoid is energized. Two things happen immediately and simultaneously, the instantaneous switches transfer from one set of contacts to the other, and the motor begins to drive the cycle progress pointer toward zero.

At the end of the timed period, the pointer trips one of the delayed switches, a brief time later (about 1/2% of full scale), the other delayed switch is tripped, stopping the timer motor but leaving the clutch engaged. The timer does not reset until power to the clutch is removed.

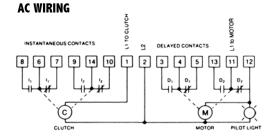
OFF-DELAY: Timing starts when power is removed (start signal off), from the spring-loaded, normally engaged clutch. The timer is reset when power is restored to the clutch solenoid; simultaneously, the instantaneous contacts are tripped. Action of the delayed contacts is the same as with ON-Delay timers. A power outage stops the motor but does not reset the OFF-Delay 305E.

^{**} Assumes a sustained closed start signal (i.e. longer than the dial set time)

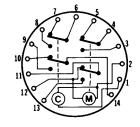
DIMENSIONS (INCHES/MILLIMETERS)



WIRING

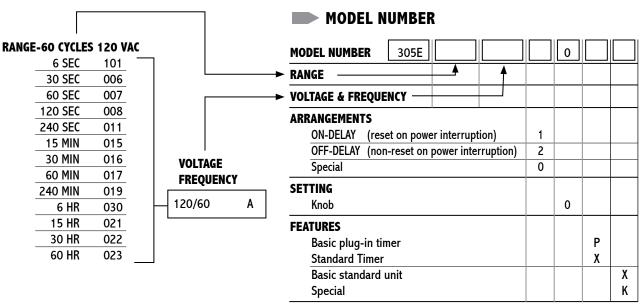


TERMINAL WIRING



SPECIFICATIONS

60 Hz. AC MODELS: - 0.2 60 SEC or less, it motor before star 0.1 SEC, full scale 1/60th of range	es, from 6 SEC to 60 HRS at 2% of full scale (For ranges of may be necessary to run time t to achieve related accuracy)		
60 Hz. AC MODELS: - 0.2 60 SEC or less, it motor before star 0.1 SEC, full scale 1/60th of range	2% of full scale (For ranges of may be necessary to run time t to achieve related accuracy)		
60 SEC or less, it motor before star 0.1 SEC, full scale 1/60th of range	may be necessary to run time t to achieve related accuracy)		
1/60th of range			
•	0.1 SEC, full scale		
1/60th of range (all models except 0.3 SEC for 6 SEC model)			
6 SEC, 60 SEC, 120 SEC, 240 SEC, 60 MIN, 240 MIN, 6 HR, and 60 HR =120 Dial Divisions 30 SEC, 15 MIN, 30 MIN, 15 HR., and 30 HR =150 Dial Divisions			
CONTACTS: 3,00	r 5,000,000 operations 0,000 operations under e or inductive load of 1A		
Synchronous, per	manently lubricated		
Single cycle inter	val or delay		
DELAYED: CONTACT RATING	two, each SPDT; self cleaning heavy-duty silver contacts. two, each SPDT; precision type, silver contacts (non-inductive): 10 amps, 120 VAC 5 amps, 240 VAC		
Wired in parallel v	with motor.		
14 screw terminals accessible at rear; integral wiring diagram on timer housing.			
Plug-in design; completely gasketed, dust-tight when surface or panel-mounted			
AC MODELS: 120, 60Hz (all ranges), (- 10%, - 10%) AC MODELS: running current 0.128 A (115 VAC) inrush current 0.628 A (115 VAC)			
32° to 140°F (0°	to 60°C)		
NET: 2 lb., 6 oz. SHIPPING: 2 lb., 12 oz.			
so that panel OPTIONAL: Surface	vare is provided to mount time at it is dust-tight from front of		
	6 SEC model) 6 SEC, 60 SEC, 12 60 MIN, 240 MIN, 60 HR =120 Dial 30 SEC, 15 MIN, 3 and 30 HR =150 MECHANICAL: ove CONTACTS: 3,00 resistiv Synchronous, per Single cycle inter INSTANTANEOUS: DELAYED: CONTACT RATING Wired in parallel v 14 screw termina integral wiring dia Plug-in design; co dust-tight when s AC MODELS: 120, (-10%, -10%) AC MODELS: runn inrush current 0.0 32° to 140°F (0° NET: 2 lb., 6 oz. S STANDARD: Hardw so tha panel OPTIONAL: Surface		



ACCESSORIES:

Surface mounting bracket rear facing terminals 0305-263-64-00

TYPICAL INSTALLATIONS

© CLUTCH SOLENOID

M MOTOR
INDEPENDENT LOADS

DEPENDENT LOADS
MOMENTARY STARTING
CONTACT

SUSTAINED STARTING CONTACT

LOAD ENERGIZEDLOAD DE-ENERGIZED

DELAYED CONTACTS
Switch 4-5-3 transfers
at dial "0." Switch
11-12-13 transfers
1% later.

All timers shown in "before start" position. Diagrams shown with power off unless otherwise marked. Maximum load current through any load carrying contact is 10 amperes.

ON-DELAY - Reset on power failure.

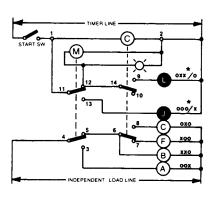
OFF-DELAY - Non-reset on power failure.

©

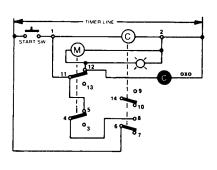
INSTANTANEOUS CONTACTS

Contacts are transferred when clutch is energized; transferred back, as shown when de-energized.

SUSTAINED START (ON DELAY)



MOMENTARY START (ON DELAY)



OFF DELAY

