
AAccessories

Common Accessories

Contact Blocks and LED Blocks for Ø16 Control Switches

Ordering Information



Contact block and LED block removal
 Separate the unit using a flat-head (-) screwdriver.



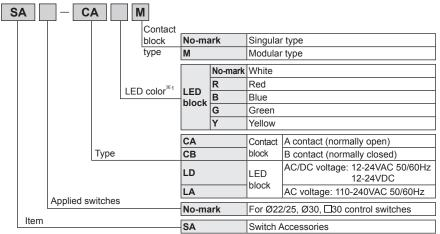
- X1. Only for LED blocks.
- X2. Only for Ø16 emergency switches.

Item	Appearance	Model	Туре	Features
Contact block	SA16-CB 250/AC 3A Autorics	SA16-CB	B contact (normally closed)	For Ø16 emergency switches
	SA16-CC 250VACSAI 110VA SA Autonics	SA16-CC	C contact (normally open, normally closed)	_
LED block	SA16-L5R RAYDO 25m/Autonics	SA16-L5□ (5VDC) SA16-L12□ (12VDC) SA16-L24□ (24VDC)	DC voltage type	Diverse, vibrant, high luminance LEDs (red, blue, green, yellow, white)



Contact Blocks and LED Blocks for Ø22/25, Ø30, □30 Control Switches

Ordering Information



 Contact block and LED block removal Separate the unit using a flat-head (-) screwdriver.



※1. Only for LED blocks.

**Multi-unit connection is only available for modular type (SA-□M).

*Multi-unit connectio	KMulti-unit connection is only available for modular type (SA-□M).					
Item	Appearance	Model	Туре	Features		
Modular type contact block	Autonics SA-CAM 3 -	SA-CAM	A contact (normally open)	Ring or spade terminals / Multi-connection (up to 3 units)		
	Autonics SA-CBM , J=0 2 • • • • • • • • • • • • • • • • • •	SA-CBM	B contact (normally closed)			
Singular type contact block	Actorics SA-CA ACC SHOWN CE ACC SHOWN SH	SA-CA	A contact (normally open)	Spade terminals only / Loose screw prevention		
	Rutonics SA-CB ,	SA-CB	B contact (normally closed)			
Modular type LED block	Autorics SA-LDM	SA-LD⊡M	AC/DC voltage type 12-24VAC 50/60Hz 12-24VDC			
	Autorics SALAN STATE OF THE STATE OF THE SECOND SALAN THE STATE OF THE SALAN THE STATE OF THE SALAN THE SALAN SALAN THE	SA-LA⊡M	AC voltage type 110-220VAC 50/60Hz			
Singular type LED block	Restories SA-LD 11-34-34 VVIII CE 12-20/10/04/C, 200A 102 mmcCore Actin	SA-LD□	AC/DC voltage type 12-24VAC 50/60Hz 12-24VDC	- Diverse, vibrant, high luminance LEDs (Red, Blue, Green, Yellow, White)		
	Restories SA-LA SE-SE-SE SE SE SE SE SE SE SE SE SE SE SE SE SE SE SE S	SA-LA□	AC voltage type 110-220VAC 50/60Hz			

Control Switches

Ø16 Ø22/25

□30

Ø30

Push Button Switches

Square

Selector Switches

Round

Rectangular

Key Selector
Switches

Round

Rectangular

Double
Push Button
Switches

Mushroom head Push Button Switches

Emergency Switches

Pilot Lights

Accessories

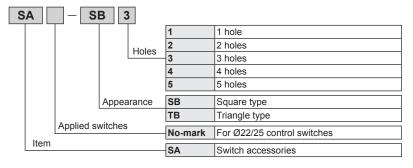
Buzzers

A-107

(A) Accessories

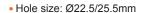
Switch Enclosures for Ø22/25 Control Switches

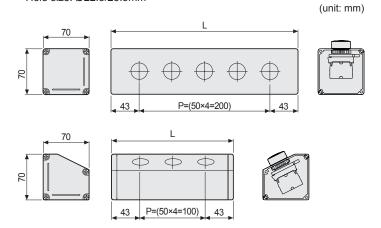
Ordering Information





XYou can order the other size and the number of holes.





Holes	L
1	86mm
2	136mm
3	186mm
4	236mm
5	286mm

Locking Handle for Switches

Applied switches	Appearance	Model	Note
Ø16	O	SA16-LH	For locking switch nuts behind the
Ø22/25, Ø30 ^{×1} , □30	0	SA-LH	panels

X1. Except Ø30 round pressure switches (extended).



Accessories By Item

Accessories By Item					Ø16
Item	Appearance	Model	Dimensions	(unit: mm)	Ø22/25
Emergency switch nameplates	UNERGENCY PUSH STOR	SA-NS	Size: D60×d25	Standard and illuminated nameplates are available for emergency switches. **Illuminated nameplates are	Ø30 □30 Push Button Switches Round
	SUSH STOR	SA-NL	Size: D80×d25	optional. **XD60 emergency switches (S2ER-E5R□) are not compat ble with SA-NS nameplates	Square Rectangular Selector Switches Round
Protective shrouds for emergency switches		SA-EG1	3 022.6 060	Protective shrouds to prevent accidental/incorrect operation D SA-EG2 Ø22.5 SA-EG3 Ø25.5 XNot available for D60 emergency switches (S2ER-E5R□).	Rectangular Key Selector Switches Round Square Rectangular
		SA-EG2/ SA-EG3	16 38.5 49.8 64		Double Push Button Switches Mushroom hea Push Button Switches Emergency Switches Pilot Lights Accessories
Waterproof cap for Ø22/25 round push button switches	(extended)	SA-WP (non-illuminated/ extended)	ZE Ø 14.5	IP65 protection structure with	Buzzers
		SA-WL (illuminated/ extended) waterproof cap	waterproof cap		
Ø20/25 Switch washer	\Diamond	SA-SW2	30 22	The washer helps to improve switch	
Ø30 Switch washer	\Diamond	SA-SW3	36 30 2	tightening force.	
Lens remover for Ø16 push button control switches or pilot lights		SA16-RM		Lens remover for push button control switches or pilot lights	

Autonics A-109