Type 50 & Type 50 NACE

Filter Regulator Series

Features

- Superior regulation characteristics
- · Rugged, corrosion-resistant construction
- · Excellent stability and repeatability
- Self-relieving
- Integral, 40 micron, self cleaning filter
- · Low droop at high flow
- . Several mounting options
- Meets ATEX (Ex) II 2 G Dc T 6 (Non-electrical certification)

Applications

The design of these regulators is well suited to pilot-operated controllers, and instruments, applications such as air chucks, air spray guns, air cylinders and actuators, and a wide range of industrial pneumatic systems and equipment.

Description

Marsh Bellofram's General Purpose Type 50 and Type 50 NACE Filter Regulators are reliable precision units designed for instrumentation and general purpose use in both standard environments (Type 50), and corrosive environments (Type 50 NACE). The Type 50 NACE complies with NACE material requirement #MR-01-75 for sulfide stress cracking resistant metallic material for oil field equipment.

Test data for these regulators show excellent

performance characteristics compared with those of similar units presently on the market. These Marsh Bellofram regulators are generally superior in regulated pressure vs. flow, forward-to-reverse flow offset, supply pressure sensitivity, repeatability and stability.

Ruggedly designed and constructed, the regula-

tors have housings of diecast aluminum. The Type 50 Regulator is finished with vinyl paint (which resists scratching, weathering and other physical abuse), while the Type 50 NACE is finished with epoxy paint for added protection. Both models are pressure and leak tested prior to shipment from the factory.





Careful design and The Type 50 NACE is quality materials throughout assure available for use in long, trouble-free corrosive environments. operation in the most This complies with difficult industrial **NACE** material requirement environments. A rubberized, soft-seat #MR0175 for sulfide stress valve stem provides cracking resistant metallic positive shut-off and material for oil field "forgives" dirt or other foreign matter. An aspirator main-

tains downstream

pressure and compensates for droop when high flow occurs. The gauge port is convenient for gauge installation and can also be used as an additional full flow outlet. The Type 50 regulators include a unique self-cleaning 40 micron nvlon mesh filter (316 stainless steel in the Type 50 NACE) that can be easily removed.

equipment.





Contact Us About IP65 Compatible T50 FR

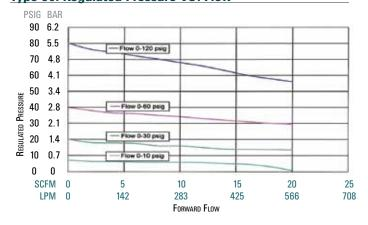
Type 50 and 50 NACE Specifications Type 50 NACE Type 50 Sensitivity 1" Water Column (2.5 cm) 1" Water Column (2.5 cm) Flow Capacity @ 100 PSIG (6.9 BAR) Supply 20 SCFM (566 LPM) 18 SCFM (510 LPM) and 20 PSIG (1.4 BAR) outlet **Effect of Supply Pressure Variation** < 0.2 psig (0.01 BAR) < 0.2 PSIG (0.01 BAR) (25 PSIG/1.7 BAR) on Outlet Pressure Exhaust Capacity 5 psig (0.35 BAR) above 20 psig set point 0.1-0.45 SCFM Typical (2.8 - 12.7 LPM) 0.1-0.45 SCFM Typical (2.8 - 12.7 LPM) **Maximum Supply Pressure** 250 PSIG (17.2 BAR) 250 PSIG (17.2 BAR) 5 PSIG / 0.3 BAR over flow of 10 SCFM / 283 LPM Effect of Changes in Flow on Regulated Pressure 4 PSIG / 0.3 BAR over flow of 10 SCFM / 283 LPM (100 PSIG / 6.9 BAR Supply) (1/4 NPT, 20 PSIG / 1.4 BAR set point) (1/4 NPT, 20 psig / 1.4 BAR set point) 0-10 PSIG (0-0.7 BAR) 0-30 PSIG (0-2.1 BAR) 0-35 PSIG (0-2.4 BAR) **Output Pressure Ranges** 0-60 PSIG (0-4.1 BAR) 0-60 PSIG (0-4.1 BAR) 0-120 PSIG (0-8.3 BAR) 0-120 PSIG (0-8.3 BAR) Temperature Range 0-160°F (-18 to 71°C) -20 to 180°F (-29 to 82°C) Total Air Consumption @ Maximum Output 6 SCFH (2.8 LPM) 6 SCFH (2.8 LPM) Port Size 1/4 NPT, BSPT 1/4 NPT, BSPT 3.19" X 3.19" X 7.25" (81 X 81 X 184 mm) Size 3.19" X 3.19" X 7.25" (81 X 81 X 184 mm) Weight 1.81 lb. (0.8 kg) 1.81 lb. (0.8 kg) Body: Die cast aluminum with vinyl paint Body: Die cast aluminum with epoxy paint Adjusting Screw: Plated steel Adjusting Screw: Stainless steel Trim: Plated Steel, Brass, Acetal Resin Materials of Construction Trim: Stainless steel, Neoprene, EPDM Diaphragm: Buna-N Elastomer and Polyester Fabric Diaphragm: Neoprene, Polyester Fabric Knob: Phenolic Plastic (option) Spring: Inconel Spring: Music wire

Pipe, Panel, Bracket or Thru Body Holes

Type 50: Regulated Pressure VS. Flow

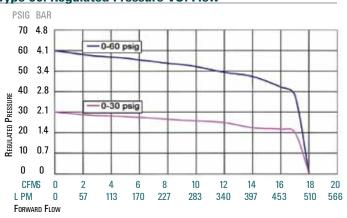
Tamper Resistant Cover

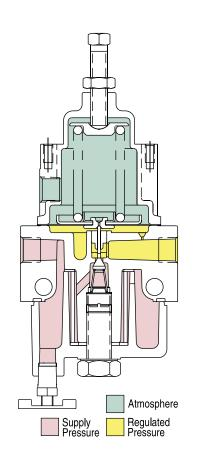
Mounting Options



Yes

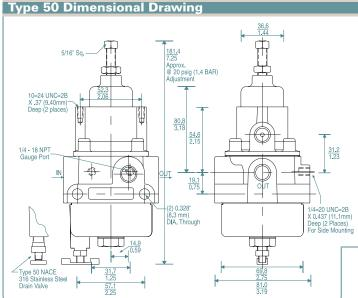
Type 50: Regulated Pressure VS. Flow





Pipe, Panel, Bracket or Thru Body Holes

Yes



Type 50 Ordering Information										
	Dort Number	Down Cine (NDT)	Set Point Range							
	Part Number	Port Size (NPT)	BAR	PSIG						
T50	960-062-000		0-0.7	0-10						
	960-067-000	1.4	0-2.4	0-35						
	960-068-000	1/4	0-4.1	0-60						
	960-069-000		0-8.3	0-120						
T50 NACE	960-300-000	4 /4	0-2.1	0-30						
	960-301-000	1/4	0-4.1	0-60						
	960-302-000		0-8.3	0-120						

Type 50 Regulator Options and Accessories

Fluorocarbon Pintle

A special elastomeric pintle used where elements in the supply air, such as flame retardant synthetic lubricants, are particularly destructive to ordinary pintle material.

Non Relieving

Used in applications where it is desirable to relieve pressure downstream of the regulator, for some constant flow applications, and where the gas flowing through the regulator must not escape at the regulator. Non-relieving regulators should not be used for low or no flow applications.

Knob

Option to replace the square head pressure adjusting screw.

5 Micron Filter

Replaces the 40 micron filter supplied with the standard Type 50 for more complete air filtration.

Corrosive Resistant Epoxy Finish

An epoxy paint applied to the body and dripwell of the regulator exterior surfaces to provide increased corrosion resistance. (Standard with Type 50 NACE)

Tapped Vent

Allows installation of plumbing to capture exhaust air. (Standard with T-50 NACE)

Mounting Bracket: Type 50

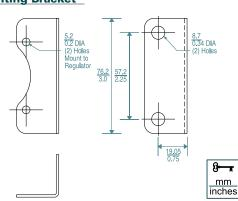
Steel (dichromate finish) bracket for side mounting.

Type 50 NACE

Stainless Steel bracket for side mounting.



607-000-057



Ту	Type 50 Option Ordering Matrix											
Rep	Replace last three digits of part number with digits from table below.											
Option		1	2	3	4	5	6	7	8	9	10	11
1	Fluorocarbon Pintle	001	021	031	041	051	061	071	081	091	101	111
2	Non-Relieving 002			032	042	052		072	082	092		112
3	Knob 003				043	053	063	073	083		103	113
4	5 Micron Filter				004	054	064	074	084	094	104	114
5	Epoxy Finish 005 065 075							085	095	105	115	
6	Tapped Vent 006 076 086							096	106	116		
7	Mounting Bracket 007 087 09								097	107	117	
8	Pressure Gauge 008 098 10									108	118	
9	Tamper-Resistant Cover 009 10									109	119	
10	Soft Relief Seat 01									010	110	
11	Fluorocarbon Diaphragm									011		

Pressure Gauge: Type 50

Dual scale 2 in. (50.8 mm) gauges. Ranges include 0-30 PSIG (0-200 kPa), 0-60 PSIG (0-400 kPa), 0-100 PSIG (0-700 kPa) and 0-160 PSIG (0-1100 kPa). When specified with regulator, the correct range will be supplied.

Type 50 NACE

A dual scale, 0-60 PSIG (0-400 kPa) P/N 625-000-016, or 0-200 PSIG (0-1400 kPa) P/N 625-000-018, 2.47" diameter (63mm) stainless steel pressure gauge is available and must be ordered separately. NOTE: Although the case is stainless steel, the internal components are not made of NACE qualified materials.

Tamper Resistant Cover

An aluminum tubular cover placed over a slotted head adjusting screw and screwed onto the bonnet of the regulator with a wrench. Prevents ordinary hand adjustments. Supplied with an o-ring that is designed to seal the adjusting screw threads in capture bleed applications.

Soft Relief Seat

Used in applications where it is desirable to reduce the standard bleed rate from 6 SCFH [0.17 m3hr] to less than 0.1 SCFH [0.003 m3hr]. (Not available with Type 50 NACE)

Fluorocarbon Diaphragm

Diaphragm as well as all seals are made of fluorocarbon elastomer to prevent deterioration from elements in the air supply, such as flame retardant synthetic lubricants normally destructive to standard Buna-N material.

To order BSPT add "BSPT" to end of part number.