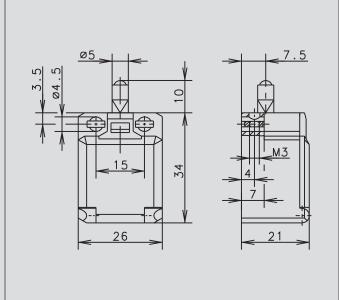
Insulation-Enclosed Limit Switches



C2





Recommended use

Ideal for safety applications and position monitoring in confined spaces.

Product advantages

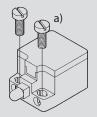
- Miniature switch for safety applications
- Two-channel safety monitoring possible
- With captive snap-on cover
- Small hysteresis in snap action system

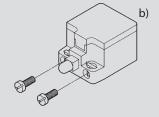
Design layout

- Slow-action and snap-action contacts
- Versions: 1 NC / 1NO, 2 NC, 2 NO
- All NC contacts with → in the circuit diagram are positively opening contacts
- Type: Zb (galvanically isolated changeover contact)

Mounting

Also suitable for front mounting (depending on type)






- a) 2 round holes for M4 screws
- b) 2 Integrated nuts for front mounting for M3 screws (depending on type)

Installation advantages

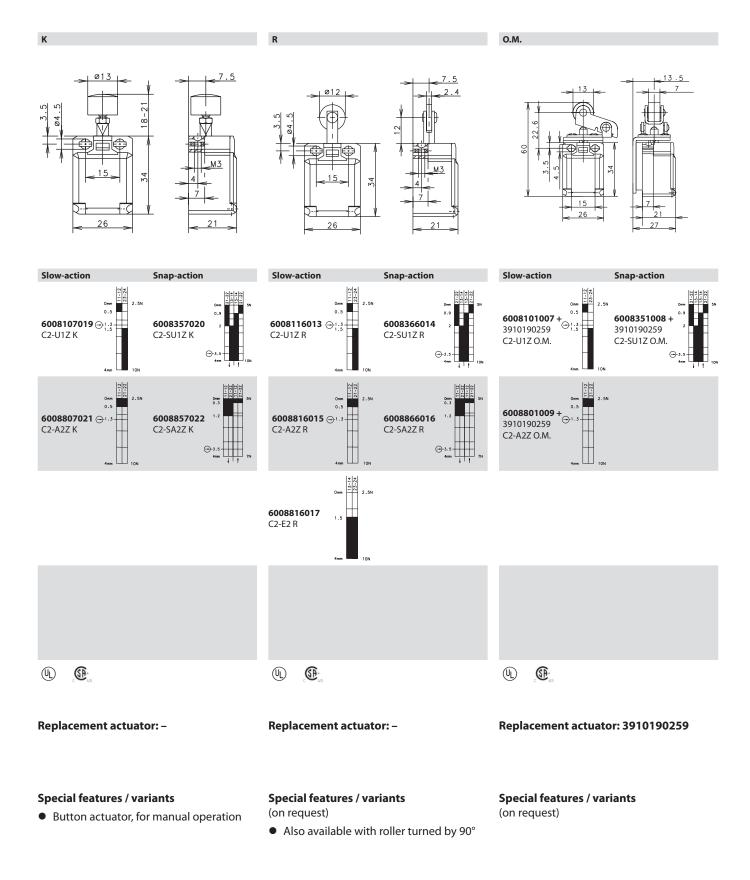
- Snap-on cover can be released with screwdriver
- Cover opening range 180° (cover can also be detached from hinge)
- Cover protects switching element during installation
- Screw connections with self-lifting clamping plates
- Cover transparent for adjustment and visual inspection
- Easy-action cover lock (close and press)

Technical data

Electrical data			
Rated insulation voltage	U _i max.	240 V AC	
Conventional thermal current	I_{the}	10 A	
Rated operating voltage	U _e max.	240 V	
Utilisation category	U_e/I_e	AC-15, U _e /I _e 240 V/3 A	
Short-circuit protection		Fuse 6 A gL/gG	
Protection class		II, Insulated	
Mechanical data			
Enclosure material	Thermopla	Thermoplastic, glass fibre-reinforced (UL 94-V0)	
Ambient temperature	−30 °C to +	−30 °C to +80 °C	
Mechanical service life	3 x 10 ⁶ swit	3 x 10 ⁶ switching cycles	
B10d	6 Mio.	6 Mio.	
Switching frequency	≤ 100/min	≤ 100/min	
Type of connection	Screw con	Screw connections	
Conductor cross sections		Single-wire 0.5 – 1.5 mm ² or Stranded wire with ferrule 0.5 – 1.5 mm ²	
Cable entry	Rectangle	Rectangle 8.5 x 3.5 mm	
Protection class	IP20 confor	IP20 conforming to EN 60529; DIN VDE 0470 T1	
Standards			
VDE 0660 T100, DIN EN 60947-1, IE VDE 0660 T200, DIN EN 60947-5-1,			







Switching operation

1 NC / 1 NO contact

2 NC contacts

2 NO contacts

1 NC / 1 NO contact Overlapping

BISTABLE O.M. Snap-action Slow-action **6108351008** C2-SU1Z BISTABLE O.M.

Approvals

Replacement actuator: -

Special features / variants

- Bistable characteristics, actuator must be returned to initial position by external actuation (pulling)
- Actuator length adjustable with M3 adjusting screw