Fast-Acting Glass Fuses

For $\frac{1}{4}$ " × 1 $\frac{1}{4}$ " (6.3mm × 32mm)

AGC **AGC-V**



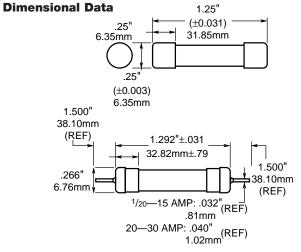
Catalog Symbol: AGC (3AG)

Fast-Acting

*Agency Information: UL/CSA 248-14

Construction: Glass Tube

Nickel-Plated Brass Endcaps



Electrical Characteristics

	Rated Voltage		Interrupting Rating ¹		Pre-arcing I ² t (A ² Sec)		Typical Total Clearing ³		Typical Voltage Drop ² Volts at	Agency* Information	
Rated Current	AC (Max.)	DC ⁶ (Max.)	AC	DC6	AC AC	DC ⁶	AC AC	DC ⁶	100% Rated Current	U.R.	CSA
1/20	250V	250V	35A	35A	2.60 × 10 ⁻⁴	4.09	6.50 × 10 ⁻⁴	7.94	.67	•	•
1/ ₁₆	250V	250V	35A	35A	2.40 × 10 ⁻⁴	7.60 × 10 ⁻⁵	3.40×10^{-4}	2.12 × 10 ⁻⁴	10.41		
1/10	250V	250V	35A	35A	5.50 × 10 ⁻⁴	4.77×10^{-4}	1.01 × 10 ⁻³	1.27 × 10 ⁻³	6.00	•	•
1/8	250V	250V	35A	35A	.003	.002	.69	.003	4.67	•	•
³ / ₁₆	250V	250V	35A	35A	.008	.007	.84	.011	4.12	•	•
2/10	250V	250V	35A	35A	.011	.008	.74	.013	4.51	•	•
1/4	250V	250V	35A	35A	.015	.014	.38	.049	.89	•	•
3/10	250V	250V	35A	35A	.044	.040	1.57	.051	2.88	•	•
3/8	250V	250V	35A	35A	.091	.072	2.59	.118	4.59	•	•
45/100	250V	250V	35A	35A	.12	.09	2.78	2.67	2.67	•	•
1/2	250V	250V	35A	35A	.28	.24	2.75	1.41	.59	•	•
3/4	250V	250V	35A	35A	.82	.80	3.69	1.49	.37	•	•
1	250V	250V	35A	35A	1.50	1.44	5.21	2.87	.31	•	•
11/4	250V	250V	100A	100A	1.95	2.14	10.69	9.66	.35	•	•
1½	250V	250V	100A	100A	3.44	3.80	16.41	19.08	.27	•	•
2	250V	250V	100A	100A	5.4	_	22.14	_	.28	•	•
21/4	250V	250V	100A	100A	6.0	5.93	19.04	15.70	.26	•	•
2½	250V	250V	100A	100A	5.3	7.36	19.70	14.67	.31	•	•
3	250V	250V	100A	100A	12.19	13.25	27.29	24.07	.25	•	•
4	250V	250V	200A	200A	25.08	27.57	74.91	51.20	.22	•	•
5	250V	250V	200A	200A	7.08	7.19	39.80	22.70	.23	•	•
6	250V	250V	200A	200A	10.52	11.60	59.49	30.60	.23	•	•
7	250V	250V	200A	200A	13.27	14.20	67.68	42.30	.23	•	•
8	250V	250V	200A	200A	24.56	25.59	104.90	55.81	.19	•	•
9	250V	250V	200A	200A	211.00	205.33	238.40	274.00	.18	•	•
10	250V	250V	200A	200A	240.30	268.00	315.70	322.00	.20	•	•
15	32V	32V	1000A	1000A	577.00		691.00		.14	•	•
20	32V	32V	1000A	1000A	1241.00		1450.00		.12	•	•
25	32V	32V	1000A	1000A	2276.00		2588.00		.11	•	•
30	32V	32V	1000A	1000A	3812.00		4098.00		.12	•	•

*Information: UL Listed, Std. 248-14, Guide JDYX, File E19180; CSA Certification, Class 1422-01, File 53787; AGC & AGC-V UL Recognized, Guide JDYX2, File E19180.

- 1. Interrupting ratings were measured at 70%-80% power factor on AC, and at a time constant described in UL 198L.
- 2. Voltage drop was measured at 25°C ± 3°C ambient temperature at rated current.
- 3. I2t was measured at listed interrupting rating and rated voltage.
- 4. Interrupting rating for AGC $\frac{1}{500}$ -10A @ 125V is 10,000A. Interrupting rating listed corresponds to maximum rated voltage.
- 5. The AGC-10A fuse is self-certified for 32Vdc at 1000 AIC.
- 6. Other available sizes include: $\frac{1}{200}$, $\frac{1}{200$ $13/_{10},\ 16/_{10},\ 13/_{4},\ 18/_{10},\ 32/_{10},\ 31/_{2},\ 41/_{2},\ 61/_{4},\ 71/_{2},\ 12$ and 14.
- 7. DC ratings are self-certified.

CE logo denotes compliance with European Union Low Voltage Directive (50-1000Vac, 75-1500Vdc). Refer to Data Sheet: 8002 or contact Bussmann Application Engineering at 636-527-1270 for more information.

Time-Current Characteristics

Rated	Percent of Rating					
Current	110%	135%	200%			
1/20-30	4 hrs. (min)	60 min. (max)	120 sec. (max)			

Packaging & Ordering Information:

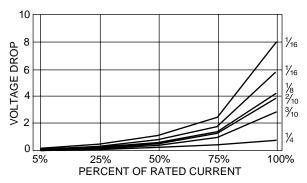
AGC (See Table) **Package Code Product** Lead **Rated Current** Blank 5 in **Symbol** Blank -no lead **BK/** 100 in **V-Axial lead**

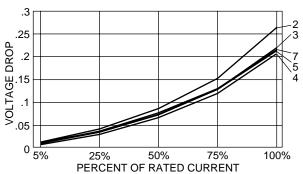
Fast-Acting Glass Fuses

For $\frac{1}{4}$ " × 1 $\frac{1}{4}$ " (6.3mm × 32mm)

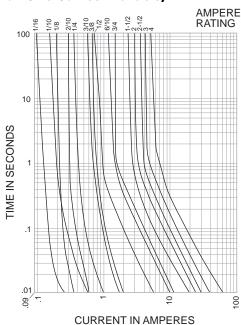
AGC-V

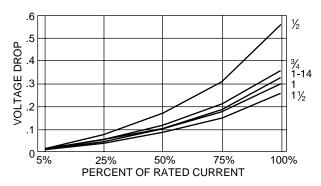
1.0 Typical Voltage Drop (At 25°C Ambient Temperture)

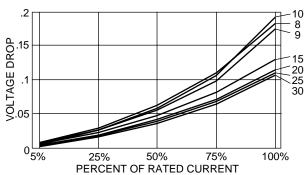




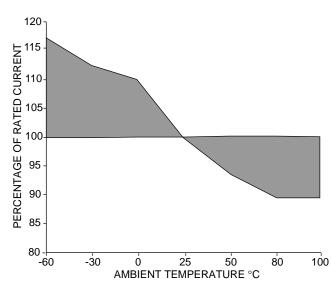
Time-Current Characteristic Curves-Average Melt (Full Size Curves Available)







2.0 Ambient Temperature Effect Chart (Derating Curve)



The only controlled copy of this Data Sheet is the electronic read-only version located on the Bussmann Network Drive. All other copies of this document are by definition uncontrolled. This bulletin is intended to clearly present comprehensive product data and provide technical information that will help the end user with design applications. Bussmann reserves the right, without notice, to change design or construction of any products and to discontinue or limit distribution of any products. Bussmann also reserves the right to change or update, without notice, any technical information contained in this bulletin. Once a product has been selected, it should be tested by the user in all possible applications.

