Bussmann®

LOW-PEAK[®] Dual-Element, Time-Delay Fuses Class RK1 – 250 Volt



Catalog Symbol: LPN-RK_SP

Dual-Element, Time-Delay – 10 seconds (minimum) at 500% rated current (8 seconds for 0-30A sizes) Current-Limiting

Ampere Rating: 1/10 to 60A

Voltage Rating: 250Vac (or less) 125Vdc (or less)

Interrupting Rating:

AC: 300,000A RMS Sym.

DC: 100,000 Amperes

Agency Information:

UL Listed – Special Purpose^{*}, Guide JFHR, File E56412 CSA Certified (200,000AIR), Class 1422-02, File 53787 Class RK1 per CSA C22.2, No. 248.12

*Meets all performance requirements of UL Standard 248-12 for Class RK1 fuses.

Catalog Numbers

LPN-RK-1/10SP	LPN-RK-2SP	LPN-RK-9SP
LPN-RK-15/100SP	LPN-RK-21/4SP	LPN-RK-10SP
LPN-RK-1/10SP	LPN-RK-21/2SP	LPN-RK-12SP
LPN-RK-3/10SP	LPN-RK-21/10SP	LPN-RK-15SP
LPN-RK-1/10SP	LPN-RK-3SP	LPN-RK-17½SP
LPN-RK-1/2SP	LPN-RK-3 ² /10SP	LPN-RK-20SP
LPN-RK-%10SP	LPN-RK-31/2SP	LPN-RK-25SP
LPN-RK-%10SP	LPN-RK-4SP	LPN-RK-30SP
LPN-RK-1SP	LPN-RK-41/2SP	LPN-RK-35SP
LPN-RK-11/SP	LPN-RK-5SP	LPN-RK-40SP
LPN-RK-11/4SP	LPN-RK-5%0SP	LPN-RK-45SP
LPN-RK-1 ⁴ /10SP	LPN-RK-6SP	LPN-RK-50SP
LPN-RK-1%10SP	LPN-RK-61/4SP	LPN-RK-60SP
LPN-RK-1%10SP	LPN-RK-8SP	_

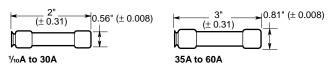
Carton Quantity and Weight

Ampere	Carton	Weight**	
Ratings	Qty.	Lbs.	Kg.
0–30	10	0.5	0.227
35–60	10	1.2	0.544

**Weight per carton.



Dimensional Data



Features:

- Current-limitation for maximum short-circuit protection.
- Type 2 protection for IEC and NEMA starters when properly sized.
- High inrush current motor protection.
- Time-delay permits 130% FLA sizing for back-up motor protection.
- · Protection against single-phase motor damage.
- · Low watt loss power consumption.
- Electrically isolated end caps.
- 125Vdc, UL Listed.

Fuse Reducers For Class R Fuses

Desired Fuse (Case) Size	Catalog Number (Pairs) 250V
30A	No. 263-R
30A	No. 213-R
60A	No. 216-R
60A	No. 226-R
	Fuse (Case) Size 30A



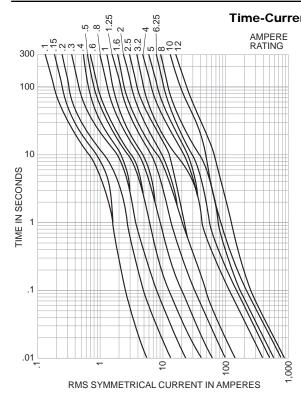
Recommended fuseblocks for Class R 250V fuses See Data Sheet: 1110

C€ CE logo denotes compliance with European Union Low Voltage Directive (50-1000Vac, 75-1500Vdc). Refer to Data Sheet: 8002 or contact Bussmann Application Engineering at 636-527-1270 for more information.

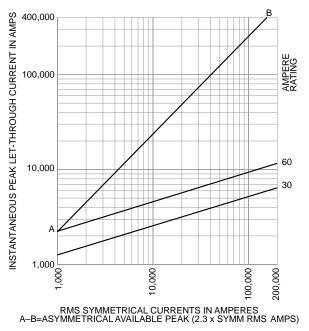
Bussmann®

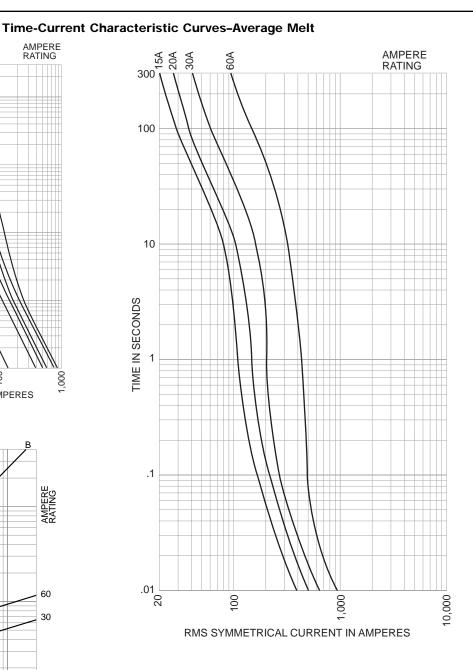
LOW-PEAK[®] Dual-Element, Time-Delay Fuses Class RK1 – 250 Volt

LPN-RK 1/10-60A



Current-Limitation Curves





The only controlled copy of this Data Sheet is the electronic read-only version located on the Bussmann Network Drive. All other copies of this document are by definition uncontrolled. This bulletin is intended to clearly present comprehensive product data and provide technical information that will help the end user with design applications. Bussmann reserves the right, without notice, to change design or construction of any products and to discontinue or limit distribution of any products. Bussmann also reserves the right to change or update, without notice, any technical information contained in this bulletin. Once a product has been selected, it should be tested by the user in all possible applications.



Form No. LPN-RK 0-60 Page 2 of 2 Data Sheet: 1003