



#### Description

- · Fast acting, high breaking capacity
- 5mm x 20mm physical size
- Ceramic tube, nickel brass endcap construction
- Optional axial leads are .032" x 1.5" copper tinned
- Optional sleeve is flexible flouropolymer (U.L. flammability rating VW-1).
- Designed to IEC 60127-2-1

ELECTRICAL CHARACTERISTICS							
	1.5 ln	2.1 In	1 In 2.75 In		4 In		10 In
In	min	max	min	max	min	max	max
50mA-3.15A	60 min	30 min	10 ms	2 sec	3 ms	300 ms	20 ms
4A-10A	60 min	30 min	10 ms	3 sec	3 ms	300 ms	20 ms


1.1 In:  $\Delta t$  less than or equal to 70°C, 125mA-3A 1.0 In:  $\Delta t$  less than or equal to 70°C, 4A

#### Ordering

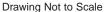
• Specify product code, option code and packaging code

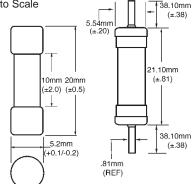
#### **Approvals**

- UL Recognized, Guide JDYX2, File E75865, 50mA and 315mA-6.3A
- Semko Approval 50mA, 200mA and 315mA-6.3A
- VDE Approval 1.25A-6.3A
- IMQ Approval 500mA, and 2.0A-6.3A



### Dimensions





SPECIFICATIONS				
	Voltage	Interrupting Rating	Typical	Typical
Product Code	Rating	at Rated Voltage (50Hz)	Melting I <sup>2</sup> t (A <sup>2</sup> Sec)	Voltage
	AC	AC/DC	AC	Drop (mV)‡
GDA-50mA	250V	1500A	0.0017	9000
GDA-63mA	250V	1500A	0.0005	3300
GDA-80mA	250V	1500A	0.0011	2600
GDA-100mA	250V	1500A	0.0018	2300
GDA-125mA	250V	1500A	0.0037	1900
GDA-160mA	250V	1500A	0.008	1600
GDA-200mA	250V	1500A	0.020	1350
GDA-250mA	250V	1500A	0.027	1300
GDA-315mA	250V	1500A	0.010	1400
GDA-400mA	250V	1500A	0.018	1200
GDA-500mA	250V	1500A	0.038	1050
GDA-630mA	250V	1500A	0.064	1200
GDA-800mA	250V	1500A	0.097	490
GDA-1A	250V	1500A	0.480	230
GDA-1.25A	250V	1500A	0.9	200
GDA-1.6A	250V	1500A	1.9	180
GDA-2A	250V	1500A	2.0	205
GDA-2.5A	250V	1500A	3.9	190
GDA-3.15A	250V	1500A	8.1	160
GDA-4A	250V	1500A	14	160
GDA-5A	250V	1500A	25	155
GDA-6.3A	250V	1500A	48	150

‡ Typical Voltage Drop (Voltage drop was measured at 20°C ambient temperature at rated current)

## 5mm x 20mm Fuses

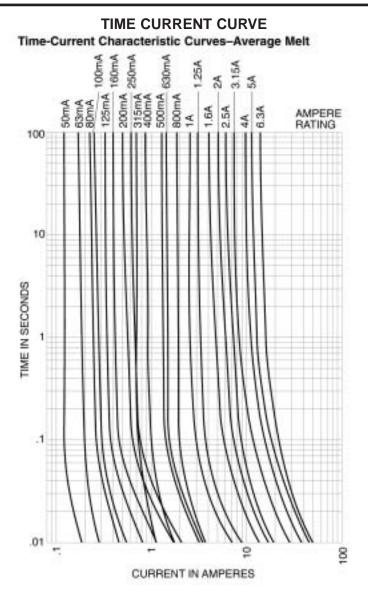
**GDA Series, Fast Acting, Ceramic Tube** 





5mm x 20mm Fuses

**GDA Series, Fast Acting, Ceramic Tube** 



<b>OPTION</b>	CODE
---------------	------

Description
Sealed with a flouropolmer sleeve to withstand aqueous cleaning
Axial leads - copper tinned wire with nickel plated brass overcaps
-

PACKAGING CODE		
Packaging Code	Description	
BK	100 pieces of fuses packed into a cardboard carton with flaps folded	
BK1	1,000 pieces of fuses packed into a poly bag	
TR2	1,500 pieces of fuses packed into tape on a reel	

# **COOPER** Electronic Technologies

OC-2567 7/01

#### Visit us on the Web at www.cooperET.com

© Cooper Electronic 3601 Quantum Boulevard Boynton Beach, Florida 33426-8638

Technologies 2001 Tel: +1-561-752-5000 Toll Free: +1-888-414-2645 Fax: +1-561-742-1178

This bulletin is intended to present product design solutions and technical information that will help the end user with design applications. Cooper Electronic Technologies reserves the right, without notice, to change design or construction of any products and to discontinue or limit distribution of any products. Cooper Electronic Technologies also reserves the right to change or update, without notice, any technical information contained in this bulletin. Once a product has been selected, it should be tested by the user in all possible applications.