SBPDIS3x



Dupline® Carpark Display



Benefits

- · Robust and aesthetic looking display made of aluminium
- · Three bright white LED digits
- Visible from a distance of more than 50 m
- · Automatic brightness control
- Settings are configurable from the configuration software via a simple menu
- For indoor use
- Option for heated display with an extended temperature range below -20°C

Description

The SBPDIS3x display is a part of the Dupline® carpark system.

It is used for guiding in car park facilities.

Connected to the display interface SBP2DI48524. The display shows the number of available spaces by means of three white digits.

The programmable display uses high-bright LEDs, which are visible at a distance of more than 50 m - also in bright sunlight.

This display is compatible with Carpark systems based on the SBP2WEB24 controller.

The display is built for both indoor and outdoor environments.

Applications

Display for parking guidance systems.



Main functions

· Shows the number of available spaces in a parking zone



General specifications

Power Supply

Power supply	≥ 24 VDC ± 10%
Consumption	21 W (57 W heated version)

Communication

Interface	RS485
Protocol	Modbus RTU
Baud-rate	38400

Display

Technology	LED SMD	
LED lifetime	White	> 50 000 hrs
Digit resolution	7 segment 10 x 18 pixel	
Viewing distance	> 50 m	
Symbols configuration	Digits	White colour
Brightness control	Automatic or manual	



Fig. 1 SBPDIS3

Environmental

Operating temperature	-20 50°C (-4 122°F) (-40 50°C (-40 122°F) heated version)
Degree of protection	IP54
Humidity	5 90% Relative humidity



Mode of operation

The SBPDIS3x is a display used for showing available spaces in a parking zone.

The display is programmable by using the SBP2WEB24 configuration software.

The display must be connected to the display interface adapter SBP2DI48524, which converts Dupline® to Modbus RTU.

By using the carpark software, the installer can decide to let the display show "0", when no spaces are available, or to leave it empty.

See below the table of programming options.

The display has a 4-wire cable used for connection to the 24 VDC power supply and an RS485 connection, which sends the value to the display.

The display needs to be configured prior to installation.

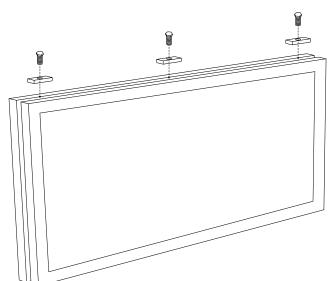
Programming the display is explained further in the software manual.

The SBP2WEB24 software manual is available here: http://productselection.net/searchproduct.php



Mounting

The display's aluminium frame has a slit with three 6-mm nuts for mounting. Using the hammer nuts, the installer can mount the display on the ceiling or the wall.



The display must be mounted by using the included hammer nuts.

Put the hammer nuts in the slit and twist to secure. Use for instance a threaded rod or screw with 6 mm to secure the display to the wall or ceiling.

Note: Do not open the display in any circumstances, The display and sealing may be damaged. Also, the waranty will be lost.



Options

If the display is mounted in environments with lower temperatures than -20 C degree, we recommend to use the display variant SBDIS3T.

The "T" indicates a built-in heating element that ensures an operational temperature if the temperature drops below -20°C.



Programming

Menu for display programming (Up to 4 digits):

The menu below describes the options when programming the display



		<u> </u>
1. Arrow	selection	
Show ar	row when full	
1	Yes	
2	No	Default
Arrow ru	ınning	
1	Yes	Default
2	No	
Arrow d	irection	
1	Up	Default
2	Down	
3	Left	
4	Right	
Show R	ed cross when carpark is ful	l
1	Yes	Default
2	No	
2. Digit s	selection	
Show di	git when Carpark is full	
1	Yes (show 0)	
2	No (show nothing)	Default
3. Bright	tness control	
Brightne	ess	
1	30%	
2	50%	
3	75%	
4	Automatic	Default
4. Test		
Display	test	
1	Carpark full	
2	Carpark empty	
3	OFF (All LEDs OFF)	Default
4	ON (All LEDs ON)	

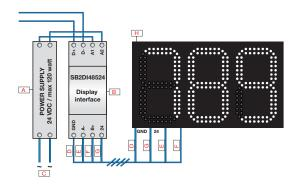


Connection Diagrams



Wiring

Wiring example for Dupline® Module SBP2DI48524



Element	Component	Element	Component
Α	Power supply 24 VDC/Max. 120 W	E	Green
В	Display interface SBP2DI48524	F	Yellow
С	95 260 VAC	G	Brown
D	White	Н	Display

Cable

4 x 0,2 mm	
Brown	24 VDC
White	0 VDC (GND)
Yellow	+ RS485
Green	- RS485
Cable length	230 cm



Housing

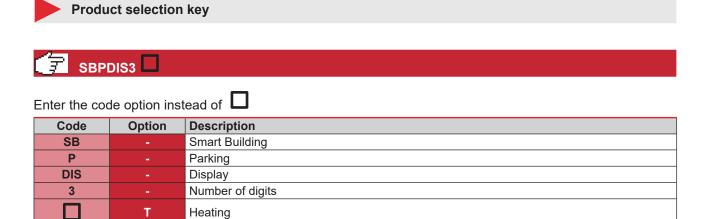
Casing	Aluminium	
Front material	Transparent acrylic	
Colour	Black	
Dimensions (HxWxD)	215 x 360 x 45 mm	
Weight	1.5 Kg	



Compatibility and conformity



References



Accessories

• 6 mm hammer nuts for mounting the display. 3 items with ordering number: F00S208HM6 **Note:** 6 mm bolt and brackets are not included.

COPYRIGHT ©2016 Content subject to change.