



Mentor MP

Flexible DC Drive 25 A to 7400 A 208 V-480 V/575 V/690 V



The DC drive for the 21st century

Developed by the pioneer in DC drive technology, the new Control Techniques Mentor MP is the most advanced DC drive available, providing optimum performance and a high degree of versatile system interfacing capability. This 5th generation DC drive replaces the Mentor II and integrates the control platform from the world's leading intelligent AC drive, Unidrive SP.

Existing Mentor II customers can easily migrate to the new MP platform. All power terminal locations and mounting points are the same as the Mentor II and free software tools are available to assist in transferring drive parameters and programs. Mentor MP is also an ideal retrofit choice when upgrading other manufacturers' obsolete drives, with features to ensure it can

integrate easily with your existing motor, power supply, application equipment and communication networks.

Upgrading your control system

DC drives provide many performance advantages, especially in regenerative and high power applications. Most DC motors in use today are easily capable of providing continued service. Upgrading your drive to the Mentor MP allows you to maximize motor performance, enhance system reliability and interface digitally with the latest control equipment using Ethernet and a wide range of industrial networks. If you are planning to upgrade your Mentor or other manufacturer's DC system, Mentor MP is the clear choice.

Mentor MP DC drive features

Drive identification marker rail

High visibility drive rating older label for quick identification

Output power connections to motor with removable covers

Remote armature voltage feedback input for use with O DB contactor and inverter common DC bus systems

Modbus RTU RS485 communications port for PC programming, diagnostics or HMI connection

Easy-access fuses for field circuit protection (removable cartridge) •

Communications port for highcurrent external field controller or to parallel drives up to 7400A

Built-in regulator with field conomy and field weakening

 AC supply input connections with removable covers for added protection

Optional keypad available as
high brightness LED or multilanguage LCD with plain text

SmartCard for parameter, PLC and motion program storage

 3 universal option module slots for communications, I/O, additional feedback devices and automation/motion controllers

Removable terminals for I/O, relays, tach feedback, encoder, and a current feedback test pin for fine tuning armature current o loop (no need to remove wires when servicing drive)

Robust cable management system provides a ground point for shielded control cables



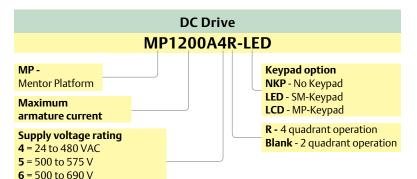


Ratings and dimensions

Model				A	Field				
480V EN / IEC cULus	575V EN / IEC cULus to 600V	690V EN / IEC	Frame	Armature Current (A)*	Current (A)	Height (H)	Width (W)	Depth (D)	Quadrants of Operation
MP25A4(R)	MP25A5(R)	n/a 1		25	5 8	17.5 in (444 mm)	11.5 in (293 mm)	8.7 in (222 mm)	2 and 4
MP45A4(R)	MP45A5(R)		1A	45					
MP75A4(R)	MP75A5(R)			75					
MP105A4(R)	MP105A5(R)	n/a	1B	105		17.5 in (444 mm)	11.5 in (293 mm)	9.9 in (251 mm)	2 and 4
MP155A4(R)	MP155A5(R)			155					
MP210A4(R)	MP210A5(R)		210			(**************************************	, , , , , , , , , , , , , , , , , , , ,	,	
MP350A4(R)	MP350A5(R)	MP350A6(R)	2A	350	20	25.2 in (640 mm)	19.5 in (495 mm)	11.9 in (301 mm)	2 and 4
MP420A4(R)	n/a	n/a		420					
n/a	MP470A5(R)	MP470A6(R)		470**					
MP550A4(R)	n/a	n/a		550					
MP700A4(R)	MP700A5(R)	MP700A6(R)	2B	700		25.2 in (640 mm)	19.5 in (495 mm)	11.9 in (301 mm)	2 and 4
MP825A4(R)	MP825A5(R)	MP825A6(R)		825**					
MP900A4(R)	n/a	n/a		900					
MP1200A4	MP1200A5	MP1200A6	2C	1200		41.3 in (1,050 mm)	21.9 in (555 mm)	24.1 in (611 mm)	2
MP1850A4	MP1850A5	MP1850A6	20	1850					
MP1200A4R	MP1200A5R	MP1200A6R	2D	1200		59.4 in (1,510 mm)	21.9 in (555 mm)	24.1 in (611 mm)	4
MP1850A4R	MP1850A5R	MP1850A6R	20	1850					



Order string

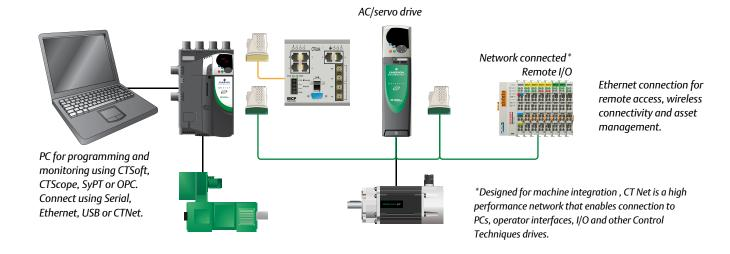


Note: 7,400A is achieved by parallel connection of Mentor MP drives.

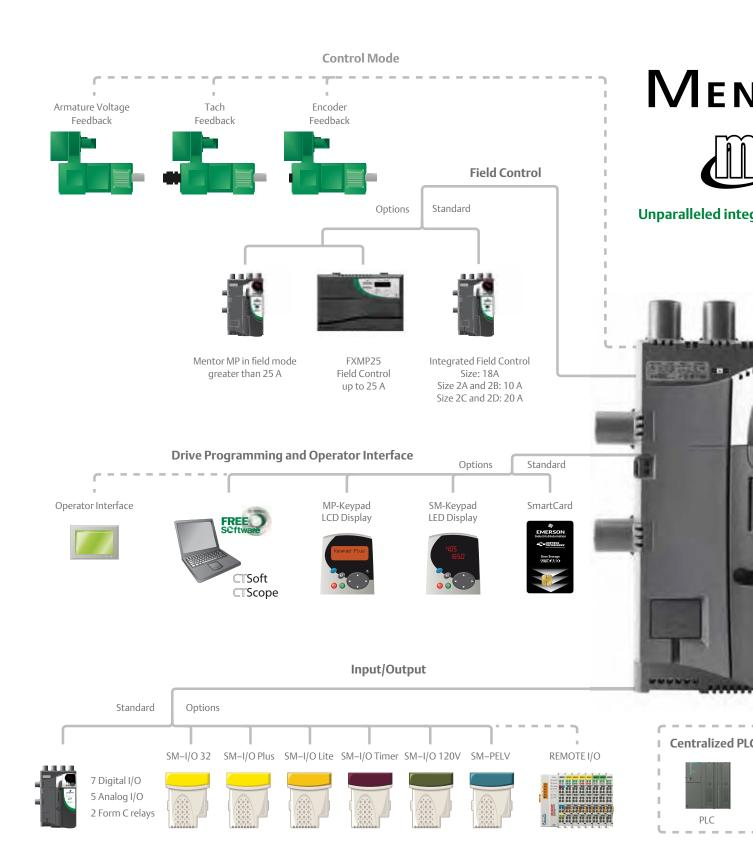
Machine communication has never been more flexible or easy to implement

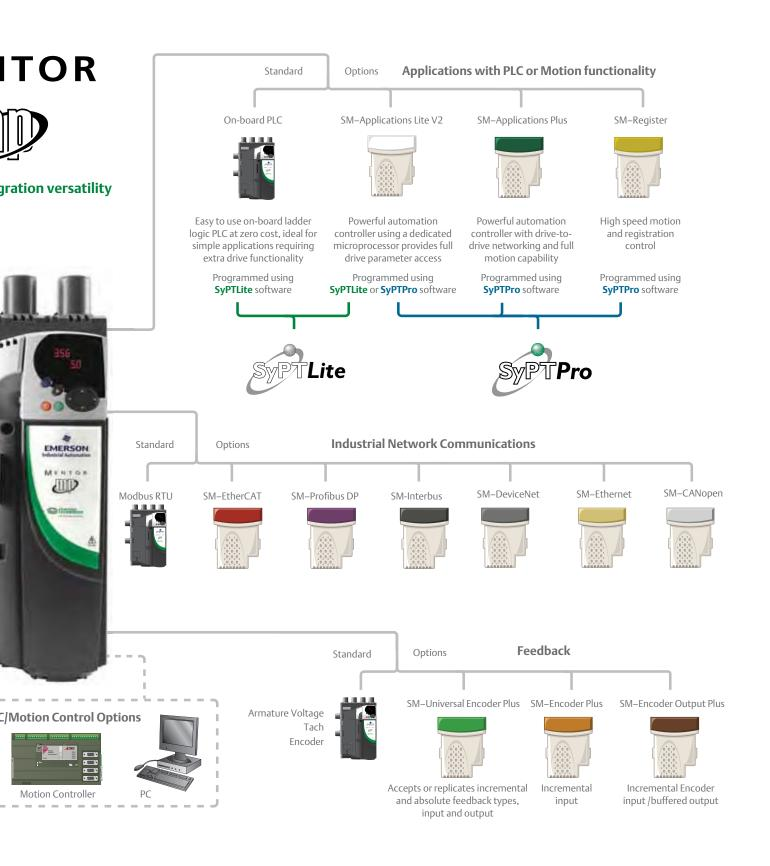
Mentor MP can operate in virtually any machine networking environment. It can even serve as a gateway and support multiple communication protocols on a single network.

The SM-Applications Plus module provides expanded on-board processing power and ultra-high speed peer-to-peer communication between Mentor MP and Control Techniques' AC drives and servo drives.



^{*}Current ratings are at $104^{\circ}F$ ($40^{\circ}C$) with 150% overload for 30s. **For this rating at 575V and 690V, 150% overload time is 20s at $104^{\circ}F$ ($40^{\circ}C$) and 30s at $95^{\circ}F$ ($35^{\circ}C$). (R) indicates optional order code for 4-quadrant operation.





Options

Configuration Tools	Description	Order Code	Notes			
	Cloning and Parameter Storage	SmartCard	Shipped FREE with every order			
	Configuration Software	CTSoft	Shipped FREE with every order			
Base Drive Configuration	Digital Oscilloscope	CTScope	Shipped FREE with every order			
Comiguration	Communications Cable - RS232/485	CT-Comms-Cable	RS232 PC-to-drive cable			
	Communications Cable - USB	CT-USB-Cable	USB PC-to-drive cable			
	LED Keypad	SM-Keypad	Bright, high-visibility LED display			
Operator Interface	LCD Keypad	MP-Keypad	Multi-language display with help			
	Programmable HMI Panels	CTVue series	Graphic and touchscreen operator interfaces			
Solutions Modules	Description	Order Code	Notes			
	120/240 VAC I/O	SM-I/O-120 V	6 x 120 VAC inputs (or 3 x 240 VAC)			
	24 V Protected I/O (48 V withstand)	SM-I/O-24 V	3 x digital inputs, 4 x digital I/O, 2 x relays, 2 x analog mA outputs			
	32 Point Digital I/O	SM-I/O-32	SyPT Lite or SyPTPro software required for full 32 I/O configuration			
1/0	Extra I/O with Encoder Reference	SM-I/O-Lite	3 x digital inputs, encoder input, 1 x relay, 1 x analog input, 1 x analog output			
1/0	Protective Extra Low Voltage I/O	SM-I/O-PELV	1 x digital input, 4 x digital I/O, 2 x relays, 2 x analog mA inputs, 1 x analog output			
	Extended Analog and Digital I/O	SM-I/O-Plus	3 x digital inputs, 3 x digital I/O, 2 x relays, 2 x analog V inputs, 1 x analog V output			
	Extra I/O with Real-Time Clock/Calendar	SM-I/O-Timer	3 x digital inputs, encoder input, 1 x relay, 1 x analog input, 1 x analog output			
	Remote CTNet Network I/O	Refer to factory	Connects to drive via CTNet port on SM-Apps-Plus			
	Universal Encoder Feedback	SM-Uni-Encoder	Absolute and incremental encoders, SinCos, SSI, Hyperface and Endat signals supported			
Feedback	Incremental Encoder Input	SM-Encoder-Plus	Incremental encoder feedback			
	Incremental Encoder Input & Output	SM-Encoder-Out	Incremental encoder feedback plus simulated encoder output			
	Systems Programming (Centralized Control)	SM-Apps-Lite-V2				
Programmable Control	Systems Programming (Distributed Control)	SM-Apps-Plus	Includes CTNet, RS485 (Modbus and CTSync) and 4 high speed digital I/O			
	High Speed Capture & Registration	SM-Register	Includes CTNet, RS485 (Modbus and CTSync) and 4 high speed digital I/O with enhanced capture functions			
PC Programming Tools	Description	Order Code	Notes			
Programmable Control	Ladder and Function Blocks	SyPTLite	For use with base drive PLC and SM-Apps-Lite-V2; available as a free download.			
System Programming	IEC 61131-3 (Ladder, FB, and Text Based)	SyPTPro	Drive and systems programming software for use with SM-Apps-Lite-V2, SM-Apps-Plus and SM-Register			

Box-it![™] Packaged drives and pre-engineered systems

Control Techniques can supply Mentor MP-based DC motor control solutions in industry-standard enclosures with a wide range of options and accessories

Box-it!

including disconnects, fusing, contactors and control equipment.



Accessories

Power

- Dynamic Braking Resistors
- Line Reactors
- EMC Filters
- Field Supply Buck/ Boost Transformers
- DC Motors



Specifications

Environment

Ambient Operating 32° to 131°F (0° to 55°C)

Derate current 1.5% per °F/C from 104° to 131°F (40° to 55°C)

Cooling Method MP25-MP45 natural convection

> MP75 and larger forced convection 90% relative humidity at 122°F (50°C)

Humidity -40° to 131°F (-40° to 55°C)

Storage Temperature

0 to 9,842 ft (0 to 3,000 m), derate 1% per 380 ft (100 m) Altitude

between 3,280 ft (1,000 m) and 9,842 ft (3,000 m)

Enclosure MP25-MP210 is IP20

MP350 and larger is IP00

AC Supply Requirements

SCR Supply Voltage $24 \text{ to } 480 \text{ VAC } \pm 10\%$

500 to 575 VAC, 500 to 690 VAC ±10%, 3Ø

Frequency 48 to 65 Hz Supply Fault Current 100 kA

Auxiliary Supply Voltage 208 to 480 VAC ±10%, 1Ø

Drive Efficiency 99%

2 Quadrant drives 1.35 X input VAC Armature Voltage (max.)

4 Quadrant drives 1.15 X input VAC

0.9 X input VAC with 1-phase input Field Voltage (max.)

1.35 X input VAC with 3-phase input (Mentor MP in field mode)

Control

Analog Input Resolution 16-bit plus sign, 250μs (Qty 1), 10-bit plus sign, 250μs (Qty 2)

> Speed Loop 250µs loop update

Current Loop 35µs current sampling time Feedback Methods Encoder (resolution 0.01%)

DC tachometer (resolution 0.1%); AC tachometer (resolution 1%)

Armature Voltage (resolution 5%)

Optional additional incremental and absolute encoders (Qty 3)

Field Control Current regulated with flux control

> MP25-MP2108A MP350-MP1850 20 A Optional FXMP25 25 A

Mentor MP field mode 25 - 210 A

Serial Communications 2- or 4-wire RS422 or RS485, optically-isolated

Protocol is ANSI x 3.28-2.54-A4 or Modbus RTU

Baud rate is 300 to 115,200

Protection & Diagnostics

Control Galvanic electrical isolation, 24 VDC power supply Supply Loss, undervoltage, overvoltage, transient suppression Armature Open circuit, I2t overload, instantaneous overcurrent

Field Loss, overcurrent

Motor Motor over-temp switch or thermistor overtemperature trips **Drive Thermal** Heatsink, SCR junction, control board and option module(s)

Current Loop Loss Loss of analog current reference

Standard Programmable I/O

Digital Inputs 3 x 24 VDC Digital Input/Outputs 3 x 24 VDC

> 2 form C standard Relays

1 x 16 bit differential 0-10 V, 2 x 10 bit voltage or mA Analog Inputs

Analog Outputs 2 x 10 bit voltage or mA

Fixed I/O

Drive Enable 24 VDC















