

# 30mm Universal Power Alert

The **UPA 130 Power Alert** reduces the risk of **electrical arc flash** by pre-verifying the electrical isolation from outside of a control panel. Hard wired to the circuit breaker or main disconnect, the UPA flashes whenever voltage is present. Engineered with redundant circuitry, the Power Alert is powered by the same voltage that it indicates.

## OPERATION

The eight detector UPA-130 visually alerts to the presence of dangerous AC or DC (Store Energy) potentials occurring between any combination of the four monitored input lines (L1, L2, L3, GND). Two LED indicators are assigned to each input line and are designated "+" and "-". For each input line carrying an **AC potential** (bi-polar), both the "+" and "-" LEDs will be active. A DC or **Stored Energy potential** will illuminate the "+" LED for the positive line and the "-" LED for the negative line.

The UPA-130 Series is UL Listed under UL File Number E55826.

- Verification of Stored Energy Inside A Panel Redundant Circuitry
- Fits 30mm Knockout
  40-750 VAC, 30-1000 VDC

## SPECIFICATIONS

OPERATIONAL RANGE	AC SINGLE OR 3-PHASE DC OR STORED ENERGY			,	)/400 Hz, (LINE E-TO-LINE or LI	E-TO-LINE or LINE-TO- NE-TO-GND)
MAXIMUM RATED VOLTAGE	750 VAC/1000 VDC (LINE-	-TO-LIN	E or LIN	E-TO-GN	D)	
DETECTION THRESHOLDS	29 VAC 3-Phase, 40 VAC SINGLE-Phase, 27 VDC (TYP CUTOFF)					
POWER CONSUMPTION	1.2 Watts @ 750 VAC (Approximately)					
TEMPERATURE RATING	Operate Storage		131°F to 185°	-		
ENCLOSURE	Totally Encapsulated for Environment Protection					
TERMINATIONS	(4) 8 ft, 18 AWG 1000V, UL-1452	RED L1	YEL L2	BLU L3	GRN/YEL GRD	_
WEIGHT	7 oz.					_

### INDICATOR FLASH RATES (L1, L2, L3, GND)

3- Phase Line-To-Line (VAC)	<29	30	120	240	480	600	750
Flashes/Sec (Typical)	0	1.3	4.2	5.8	7.3	8.0	8.8
DC or Stored Energy (VDC)	<27	30	48	110	300	600	1000
Flashes/Sec (Typical)	0	1.6	2.5	4.5	6.9	8.8	9.1

#### **GND DETECTOR THRESHOLDS (LEAKAGE ANY PHASE-TO-GROUND)**

3- Phase Line-To-Line (VAC)	30	120	240	480	750
L1, L2, or L3 To Ground Continuity (OHMS)	2M	2M	3M	5M	7M
Detector Included Fault Current (µA)	7	26	38	60	67

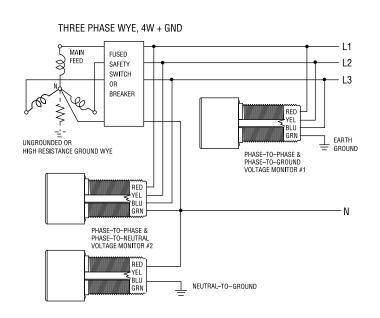
## **DETECTOR INCLUDED FAULT CURRENT (PHASE-TO-GROUND SHORT)**

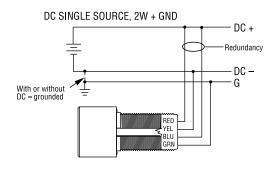
3- Phase Line-To-Line (VAC)	30	120	240	480	750
0 OHM Phase-To-Ground Current (µA)	28	108	219	455	730

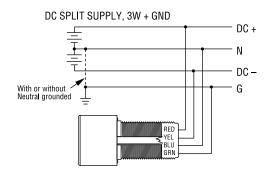


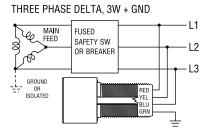
### ORDERING INFORMATION

MODEL NUMBER	DESCRIPTION		
UPA-130	30mm Universal Power Alert		
UPA-130-DIV2	Class I, Div 2		
UPA-130S	Solid ON		
UPA-130-GOV	Amber LED		
Accessories			
UPA-WP130	ANSI Warning Plate		
UPA-BZL-130	Flush Mounting Kit for 1-1/4" for		
	UPA 130 Conduit Knockout		
UPA-BZL-DIV2	Bezel Kit for UPA-130 Div2		
UPA-BZL-GOV	Bezel Kit for UPA-130 Gov		
UPA-BZL-130S	Bezel Kit for UPA-130S		

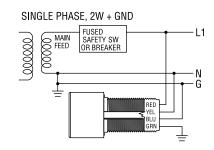


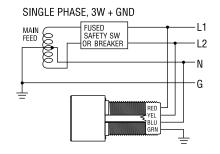






**WIRING** 





# **DIMENSIONS** (INCHES)

