

SERIES 641 | AIR VELOCITY TRANSMITTER

FEATURES/BENEFITS

- Field selectable ranges from 250 FPM (1.25 m/s) to 15,000 FPM (75 m/s) suit almost any application and reduces inventory
- · Optional bright LED display easily provides local indication
- · Easy push button set-up reduces installation time
- · Compact housing minimizes installation footprint
- 4 to 20 mA output for use with most building management systems
- · Digital filter for signal damping

APPLICATIONS

- · Exhaust stack flow monitoring
- · HVAC air velocity measurements
- · Clean room fresh air supply
- · Air control in drying processes
- · Fan Supply and exhaust tracking
- · Ensuring proper lab hood exhaust flow rates



The **SERIES 641** Air Velocity Transmitter is the ideal instrument for monitoring air flow. This transmitter uses a heated mass flow sensor which allows for precise velocity measurements at various flow rates and temperatures. The 641's 16 field selectable ranges provide it the versatility to be selected for several air flow applications. The optional LED produces a complete, cost effective solution for local indication of air flow.



SPECIFICATIONS

SPECIFICATIONS		
Service	Clean air and compatible, non-combustible gases.	
Field Selectable Ranges	FPM: 250, 500, 1000, 2000, 3000, 5000, 10000, 15000; m/s: 1/25, 2.5, 5, 10, 15, 25, 50, 75.	
Accuracy	3% FS Process gas: 32 to 122°F (0 to 50°C); 4% Process gas: -40 to 32°F & 122 to 212°F (-40 to 0°C & 50 to 100°C).	
Response Time	Flow: 1.5 seconds to 95% of final value (output filter set to minimum).	
Temperature Limits	Process: -40 to 212°F (-40 to 100°C); Ambient: 32 to 140°F (0 to 60°C).	
Pressure Limits	100 psi (6.89 bar) maximum.	
Humidity Limit	Non-condensing.	
Power Requirement	12 to 35 VDC, 10 to 16 VAC. 1.5 A rating required on supply due to initial power surge drawn by transmitter.	
Output Signal	4 to 20 mA, isolated 24 V source, 3 or 4 wire connection.	
Output Filter	Selectable 0.5 to 15 (seconds)	
Loop Resistance	600 Ω max.	
Current Consumption	300 mA max.	
Electrical Connections	Screw terminal.	
Process Connections	1/2" male NPT.	
Enclosure Rating	Designed to meet NEMA 4X (IP66) for non-LED models only.	
Mounting Orientation	Unit not position sensitive. Probe must be aligned with airflow.	
Weight	12.6 oz (357.2 g).	
Agency Approvals	CE.	

OPTIONAL DISPLAY VERSION SPECIFICATIONS

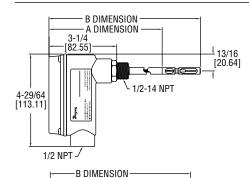
Display	4-1/2 digit 1/2" red LED.
Resolution	1 FPM, 0.01 MPS (10 FPM @ 10,000 and 15,000 FPM ranges).
Weight	13.3 oz (377 g).







DIMENSIONS



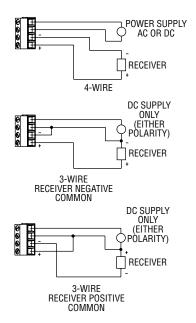
~1/2-14 NPT

— A DIMENSION 2-23/32 [29.06]

641 AVT WITH DISPLAY OPTION				
Probe	A Dimension in [mm]	B Dimension in [mm]		
6″	7-63/64 [202.80]	9-13/16 [249.24]		
12"	13-63/64 [355.20]	15-13/16 [401.64]		
18″	19-63/64 [507.60]	21-13/16 [554.04]		
24"	26-63/64 [685.40]	28-13/16 [731.84]		
30″	32-63/64 [837.80]	34-13/16 [884.24]		
36″	37-63/64 [964.80]	39-13/16 [1011.24]		

641 AVT WITHOUT DISPLAY OPTION				
Probe	A Dimension in [mm]	B Dimension in [mm]		
6″	7-7/16 [188.91]	9-9/32 [235.74]		
12"	13-7/16 [341.31]	15-9/32 [388.14]		
18″	19-7/16 [493.71]	21-9/32 [540.54]		
24"	26-7/16 [671.51]	21-9/32 [540.54]		
30"	29-7/16 [747.71]	34-9/32 [870.74]		
36″	37-7/16 [950.91]	39-9/32 [997.74]		

WIRING DIAGRAM



HOW TO ORDER

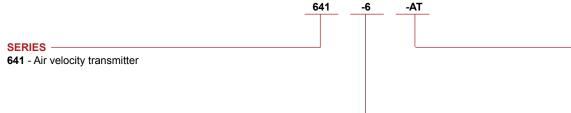
4-29/64 [113.11]

1/2 NPT

Use the **bold** characters from the chart below to construct a product code.

± 25/32

[19.84]



PROBE LENGTH -

-6 - 6"

-12 - 12"

-18 - 18"

-24 - 24"


-30 - 30" **-36** - 36"

OPTIONS

-AT - Aluminum tag -LED - LED display -NIST - NIST traceable calibration certificate -ST - Description

ACCESSORIES

Model	Description
A-156	Flange mounting plate with 1/2" female NPT
A-158	Split flange
A-159	Mounting gland with 1/2" male NPT
641-LED	Field upgradeable LED





Important Notice: Dwyer Instruments, Inc. reserves the right to make changes to or discontinue any product or service identified in this publication without notice. Dwyer advises its customers to obtain the latest version of the relevant information to verify, before placing any orders, that the information being relied upon is current.