

**Programmable Display** 

## TECHN SHOT



# MONITOUCH





Our MONITOUCH programmable displays have been used in various fields - airplane, railway and power plant control systems, electronically controlled order systems for restaurants, factory automation systems, etc. With its sophisticated communication technology, the "TECHNOSHOT" series accelerates development in all industries.



Compact yet highly functional

### TS1070/TS1071 series





TS107\*Model

TS107\* — Functional specifications: NA: Without built-in LAN port i: With built-in LAN port

#### **Specifications**

Model			TS1070i	TS1070	TS1071i	
	Display size		7" Wide			
Display	Resolution		800 × 480 dots			
	Display device		TFT color LCD			
	Colors		65,536 colors			
	Backlight		LED			
	Luminance		450 cd/m <sup>2</sup>			
Touch switch			Analog resistance film			
Memory	FROM		10.5 MB			
	SRAM		128 KB			
External interface	Serial	COM1	RS-422/485, Asynchronous, Data length: 7,8 bits, Parity: even/odd/none, Stop bit: 1,2 bits Baud rate: 4800/9600/19200/38400/57600/76800/115200/187500*1 bps			
		COM2 & COM3	RS-232C, Asynchronous, Data length: 7,8 bits, Parity: even/odd/none, Stop bit: 1,2 bits Baud rate: 4800/9600/19200/38400/57600/76800/115200 bps			
				nchronous, Data length: 7,8 bits, Par 800/9600/19200/38400/57600/7680	rity: even/odd/none, Stop bit: 1,2 bits 0/115200 bps	
	Ethernet		100BASE-TX/10BASE-T	_	100BASE-TX/10BASE-T	
	USB (Type A)		1 port (Ver. 2.0, Ver.1.1)			
	USB (Type mini B)		1 port (Ver. 2.0, Ver.1.1)			
Clock	Battery		Coin-type lithium primary battery			
	Calendar accuracy		Gap±5 sec. per month (Ambient temperature 25 °C)			
Power supply	Permissible range of voltage		DC 24 V ± 10 %			
	Demand (maximum rating)		16 W or less			
Physical environment	Ambient operating temperature		0-50 °C*2			
	Ambient storage temperature		-10-60 °C*2			
	Relative humidity		85 % RH or less(without dew condensation, Max. wet bulb temperature: 39 °C or less)			
	Operation altitude		2,000 meters or less			
	Operation atmosphere		Not exposed to corrosive gas or excessive dust (free of conductive dust)			
	Contamination level		Level 2			
Installation conditions	Dimensions W × H × D		215.0 × 155.0 × 42.0 mm			
	Panel cutout W × H		189.0 × 134.0 mm (+0.5/-0)			
	Protect structure		Front panel: Compatible with IP65 (when waterproof gasket*3 is used.), Rear cabinet: Compatible with IP20 Form: Single unit, Installation method: Panel mounting			
Case color				Black		
Compatibility			CE	KC	CE, KC,UL,cUL	

\*1 Available only when connected with SIEMENS MPI. \*2 Keep wet bulb temperature under 39°C to avoid an accident. \*3 Option

Wide screen to display more information

### TS1100/TS1101 series



TS110\* Model

TS110\* — Functional specifications: NA: Without built-in LAN port i: With built-in LAN port

#### **Specifications**

	Model		TS1100i	TS1100	TS1101i	
Display size		10.2" Wide				
Display	Resolution		800 × 480 dots			
	Display device		TFT color LCD			
	Colors		65,536 colors			
	Backlight		LED			
	Luminance		350 cd/m <sup>2</sup>			
Touch switch			Analog resistance film			
Memory	FROM		10.5 MB			
	SRAM		128 KB			
External interface	Serial	COM1	RS-422/485, Asynchronous, Data length: 7,8 bits, Parity: even/odd/none, Stop bit: 1,2 bits Baud rate: 4800/9600/19200/38400/57600/76800/115200/187500*1 bps			
		COM2 & COM3	RS-232C, Asynchronous, Data length: 7,8 bits, Parity: even/odd/none, Stop bit: 1,2 bits Baud rate: 4800/9600/19200/38400/57600/76800/115200 bps			
		COM2 & COM3	RS-422/485(two-wire system), Asynchronous, Data length: 7,8 bits, Parity: even/odd/none, Stop bit: 1,2 b Baud rate: 4800/9600/19200/38400/57600/76800/115200 bps			
	Ethernet		100BASE-TX/10BASE-T	_	100BASE-TX/10BASE-T	
	USB (Type A)		1 port (Ver. 2.0,Ver.1.1)			
	USB (Type mini B)		1 port (Ver. 2.0, Ver.1.1)			
Clock	Battery		Coin-type lithium primary battery			
	Calendar accuracy		Gap±5 sec. per month (Ambient temperature 25 °C)			
Power supply	Permissible range of voltage		DC 24 V ± 10 %			
	Demand (maximum rating)		16 W or less			
	Ambient operating temperature		0-50 °C*2			
	Ambient storage temperature		-10-60 °C*2			
Physical environment	Relative humidity		85 % RH or less(without dew condensation, Max. wet bulb temperature:39 °C or less)			
	Operation altitude		2,000 meters or less			
Installation conditions	Operation atmosphere		Not exposed to corrosive gas or excessive dust (free of conductive dust)			
	Contamination level		Level 2			
	Dimensions W × H × D		283.0 × 220.0 × 42.0 mm			
	Panel cutout W × H		257.0 × 199.0 mm (+0.5/-0)			
	Protect structure		Front panel: Compatible with IP65 (when waterproof gasket*3 is used.), Rear cabinet: Compatible with IP20 Form: Single unit, Installation method: Panel mounting			
Case color			Black			
Compatibility			CE, F	(C	CE, KC,UL,cUL	

\*1 Available only when connected with SIEMENS MPI. \*2 Keep wet bulb temperature under 39°C to avoid an accident. \*3 Option

P3

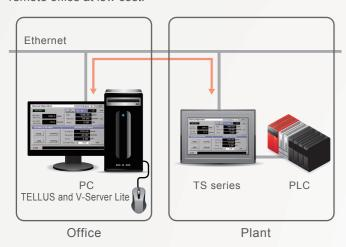
**TECHN@SHOT** 

i series only

High-level functions, user-friendliness and remote control with dedicated software

#### 01 Remote Maintenance i series only

Data in a TS panel can be monitored and controlled from a remote office at low cost.



#### TELLUS and V-Server Lite

Remote control application "TELLUS and V-Server Lite" is packaged in a configuration software V-SFT-5 free of charge.

\* V-SFT-5 of ver. 5.4.28.0 or later is provided

With TECHNOSHOT connected to the Ethernet at the production site, you can manage the production site by means of the PC in your office.

\* TS107\*i and TS110\*i only (models with a built-in LAN port)

Remote control and data monitoring can be carried out by clicking the screen.

The following functions for remote maintenance are available:

#### Remote monitoring

**TECHNOSHOT** system updating

Transfer of screen data

Reading of sampling data


Reading/writing of storage data

"TELLUS and V-Server", an enhanced version of "TELLUS and V-Server Lite", has more functions for data control and collection of information.

Application software for connecting your office to your production sites at low cost

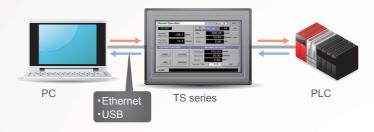
#### **TELLUS and V-Server**

This remote control software enables real-time data collection and production site management via the Internet from your office in Japan or overseas.



#### 02 Path-through Programming

TECHNOSHOT allows you to write/read PLC ladder programs to/from your PC through Ethernet or USB connection.



#### 03 Multilanguage

You can change the language displayed on the screen to one of 16 languages. You do not need to manage files for each language.



Compatible language fonts: Japanese, English/ Western European, Chinese (traditional and simplified), Korean, Central European, Cyrillic, Greek, Turkish and Baltic.

#### 04 Trend Sampling

Various kinds of data, which change from moment to moment, are recorded chronologically and shown in a trend graph.



TS series

#### Zoom Display

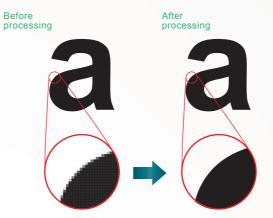
Magnification of a specified area allows you to check the waveform of the trend graph specifically



(Same size)

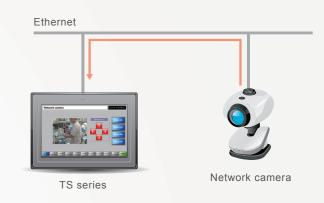
#### 05 Smooth fonts

Windows characters can be displayed through anti-aliasing processing.



#### 08 Network Camera

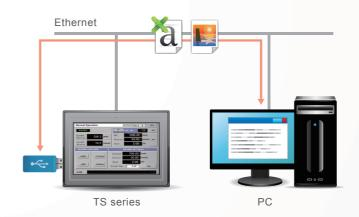
Images shot by network cameras can be displayed on a TS panel via Ethernet, which enables monitoring of production lines.



#### FTP Server

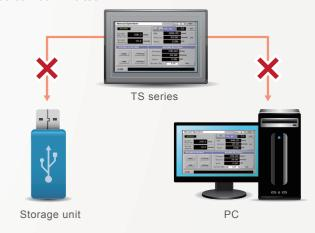
Data in the USB thumb drive fitted to the TS panel can be read or written from/to the PC via FTP client tool.

i series only



#### 09 Inhibition of uploading

Uploading of screen data from TECHNOSHOT can be inhibited. This function protects your important screen data from flowing out. Uploading onto storage units as well as PCs can be inhibited.



#### **Operation Log**

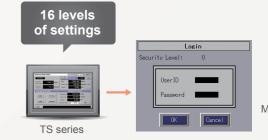
You can view log data for operations such as pushing of buttons and entering of values to check the "who/when/what/how" history and analyze the causes of failure.



Operation history is saved as a binary file. No need to worry about falsification of data.

#### 10 Security Function

By setting a function limit according to the user level, a high-security environment can be established.



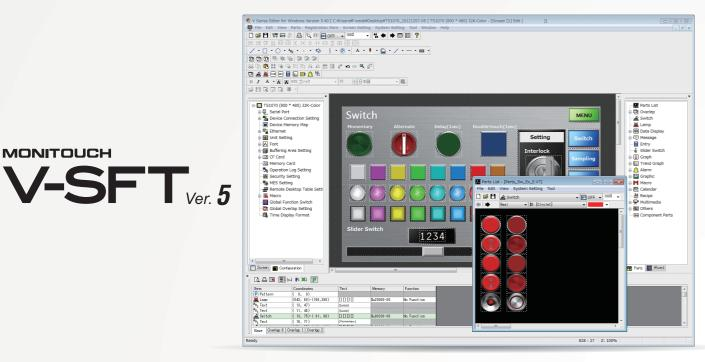


Administrator

P6

<sup>\*</sup> English, simplified Chinese and Japanese display is supported

Facilitates screen configuration and maintenance with various functions



PC	PC/AT compatible computer for Windows				
OS	Windows XP / XP 64 Edition / Vista(32bit, 64bit) / 7(32bit, 64bit) / 8(32bit, 64bit) / 8.1(32bit, 64bit)				
CPU	Pentium   800MHz or higher (Pentium 4 2.0GHz or higher is recommended.)				
Memory	512MB or more				
Hard disk	For installation: 1GB or more space required				
CD-ROM disk drive	24 times or faster				
Display	Resolution of 1,024 × 768 (XGA) or higher				
Color indication	High color (16 bit) or higher				
Note	Microsoft .NET Framework 4.0 or 4.5 (If a PC does not have .NET Framework 4.0 or 4.5, Framework 4.0 will automatically be installed on the PC.)				

<sup>\*</sup>Install the V-SFT editor with authorization of administrator

#### **Emulator**

MONITOUCH

V-SFT Ver.5 allows debugging of the screen program on your PC.



#### 02 Auto Resizing

**P7** 

Automatic resizing from QVGA (320×240) to WVGA (800×480). Previous screen program can be used without change.



#### 03 Function Switches Display\*

Function switches on the previous models can be added to the screen, and the screen program for the function switches can be used as well.



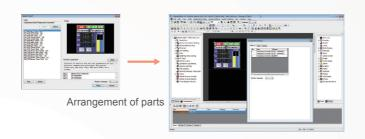
function switches

#### Creating sophisticated screens by selecting parts with desired functions and macros.

#### **Selection from Parts Library**

**Component Parts** 

You can easily create screens by selecting component parts from the parts library and arranging them.



#### 03 Screens Integrated in a Part

A component part consisting of some screens facilitates quick screen configuration.



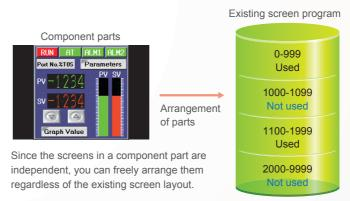
Component parts for a temperature controller



These screens can be used simply by selecting a component part.

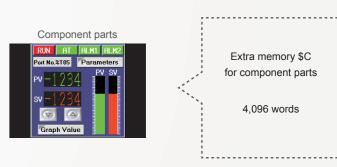
#### 02 Addition to the Existing Program

Component parts can be easily added to the unused area in the existing screen program.



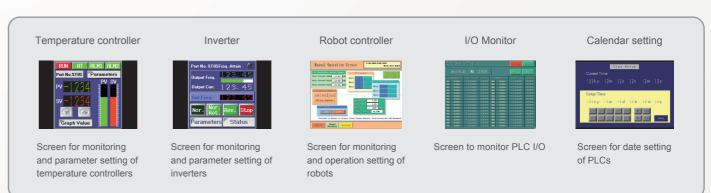
#### 04 No Worry about Memory Shortage

Extra memory is provided for component parts separately from the memory for existing screens.



#### 05 A variety of Component Parts

Component parts with various functions can be selected from the parts list to create screens according to your purpose



<sup>\*</sup>Two-step switch operation is not available.

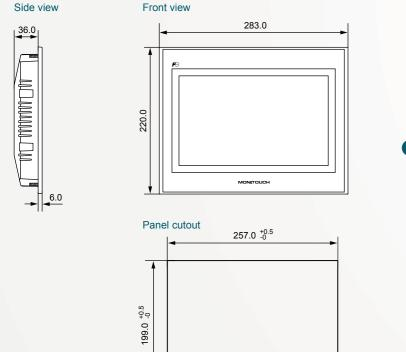
**TECHN@SHOT** 

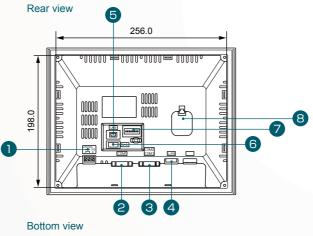
Optimum system configuration is available in accordance with type of business, site needs, environment, etc.

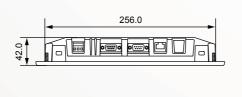
#### TS1070/TS1071 series (Unit: mm) Side view Front view Rear view 215.0 188.0 155.0 Panel cutout Bottom view 189.0 +0.5 188.0 134.0 +0.5

#### TS1100/TS1101 series

(Unit: mm)







#### **Part Names**

- Power supply terminal
- 2 Serial D-sub 9-pin (COM1)
- 3 Serial D-sub 9-pin (COM2/COM3)
- 4 100BASE-TX/10BASE-T connector (LAN)
- **5** USB slave (Type mini B)
- **6** USB master (Type A)
- **7** DIP switch
- 8 Battery

#### **Option**

#### V-SFT-5 (Configuration software)\*

Compatible OS:

Windows XP/XP 64 Edition/ Vista 32bit/Vista 64bit/

Win 7 32bit/Win 7 64bit/

Win 8 32bit/Win 8 64bit/ Win 8.1 32bit/Win 8.1 64bit

\*TS series is compatible with Ver.5.4.28.0 or later.

## V-SFT

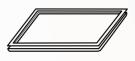
#### **USB-CFREC** (CF card recorder (USB))

Used for recording or reading data onto/from a CF card. Fitted on the control panel.



#### TS1070-WP / TS1100-WP (Waterproof gasket)

Waterproof gasket for operation panels (used when waterproof level IP65 is required).

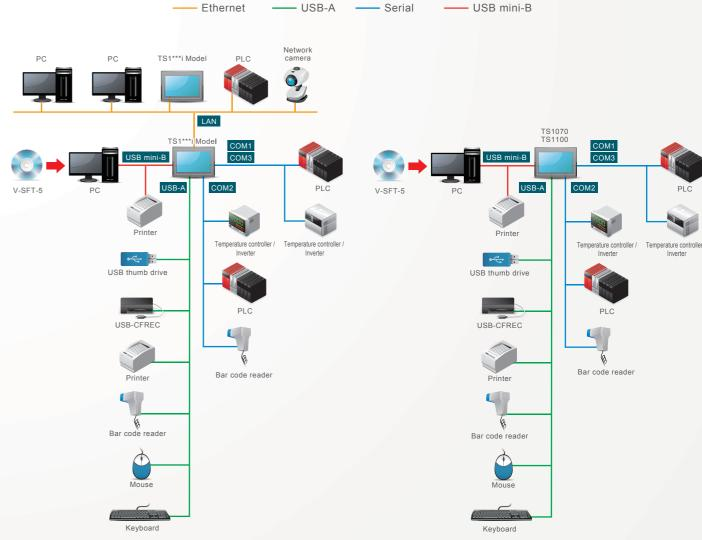


#### **UA-FR** (USB-A port cable)

Cable to connect to the USB-A (slave) port.



#### **System Configuration**



P10

#### **⚠** Safety Considerations

- For safe operation, read the instruction manual or user manual that comes with the product carefully or consult the distributor from which you purchased the product, before using the product.
- Products introduced in this catalog have not been designed or manufactured for such applications in a system or equipment that will affect human bodies or lives.
- Customers, who want to use the products introduced in this catalog for special systems or devices such as for atomic-energy control, aerospace use, medical use, passenger vehicle, and traffic control, are requested to consult the Hakko Overseas Sales Section.
- Customers are requested to prepare safety measures when they apply the products introduced in this catalog to such systems or facilities that will affect human lives or cause severe damage to property if the products become faulty.
- For safe operation, wiring should be conducted only by qualified engineers who have sufficient technical knowledge about electrical work or wiring.

#### Notes to consider before purchasing

- Appearance and specifications are subject to modification without prior notice due to technical improvements.
- Colors in the catalog may differ from the actual colors due to printing inaccuracies.
- Consult your distributor or us for further information about products in this catalog.

#### www.monitouch.com

