## GEFRAN

### TC LOAD CELL FOR TENSION/COMPRESSION **APPLICATIONS**



# **TECHNICAL DATA** Accuracy

Accuracy		0,2%		
Nominal full scale load (Ln)		10020.000 Kg		
Nominal output at FSO		2mV/V		
Output tolerance at Ln		<± 0,2% FSO		
Combined errors: Non linearity Histeresis, Repeatibility		< ± 0,2% FSO		
Creep (after 30 min. at Ln)		< ± 0,06% FSO		
Zero load out of balance signal		< ± 1% FSO		
Calibration signal *		80%FSO ± 1%		
Thermal drift in compensated range	Sensitivity Zero Calibration	< ± 0,01% FSO°C < ± 0,01% FSO°C < ± 0,01% FSO°C		
Nominal input resistance		700 Ohm		
Nominal output resistance		700 Ohm		
Isolation resistance		> 10 GOhm		
Nominal supply voltage		10 V		
Maximum supply voltage		15 V		
Compensated temperature range		-10+50°C		
Maximum temperature range		-20+60°C		
Storage temperature range		-30+80°C		
Permitted static load		130% Ln		
Permitted dinamic load		100% Ln		
Maximum applicable load		150% Ln		
Rupture load		> 300% Ln		
Maximum elastic deformation at Ln		< 0,2 mm		
Grade of protection (DIN40050)		Cable IP67 Connector IP65		
Electr. connections: Connector Screened cable		VPT02A10-6PT2 6x0,25 / 5 m.		
Elastic element material		Stainless steel		
* The exact value is indicated on the instrument nameplate.				

#### Main features

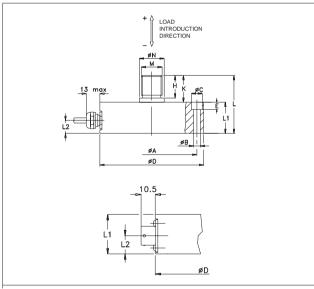
- Range of measurement: from 100 to 20.000 Kg
- Accuracy class: 0,2%
- All stainless steel construction
- Corrosion resistant
- Internally generated calibration signal
- Grade of protection: IP67 (DIN 40050)

TC series load cells are strain gauge transducers used to measure loads in static and dynamic applications, in tension (positive signal of output) and compression (negaitive signal of output), with high accuracy (industrial weighing, laboratory testing, automation, etc).

The TC series is machined from a single block of metal, so the primary sensing element, the mountings and the case contain no welds allowing smaller dimensions and an enhanced grade of protection.

The configuration of the point of measurement, with 8 strain gauges, reduces errors caused by imperfect application of the load. Typical applications of load cells connected in parallel are: silos, hoppers, large weighing platforms, and with suitable accessories, suspended loads. The stainless steel construction is suitable for use in aggressive environments in the chemical and petrochemical industries.

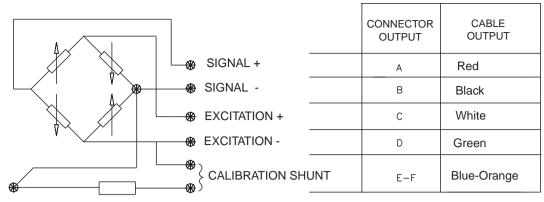
#### **MECHANICAL DIMENSIONS**



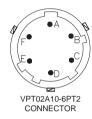
Ln (Kg)						
		,				
	100	3500	7000	20000		
	2000	5000	10000			
øΑ	87	98,5	125	135		
øΒ	6,5	10,5	13	17		
øС	10,5	16,5	19	25		
ø D	100	120	155	170		
E	6	10	12,5	21		
Н	21	33,6	45	65		
K	25	37,6	50	70		
L	55	67,6	90	131		
L1	30	30	40	61		
L2	13,5	13,5	20	27		
M	M20x1,5	M24x2	M39x3	M52x3		
øΝ	24	30	45	55		
wires	6xM6	6xM10	8xM12	8xM16		
Dimensions	mm (± 0.1)					

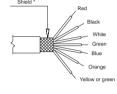
Dimensions mm. (± 0,1)

#### **ELECTRICAL CONNECTIONS**



NB.: The output signal is positive for traction loads and for calibration, and negative for compression loads.



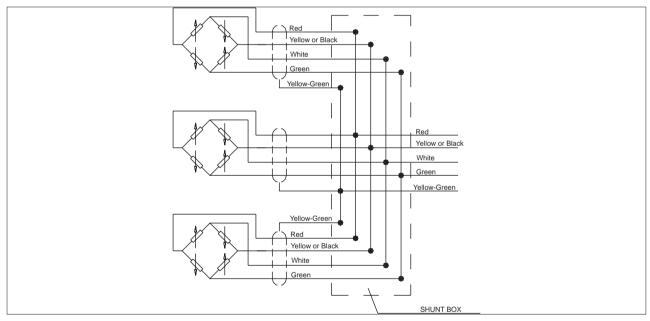


6x0.25 Screened cable

If the transducer is supplied complete with prewired connection cable, the colour code is that indicated in the table.

\* The screen is isolated from the transducer body. It is recommended that the screen is connected to ground at the instrument end.

#### Cells connected in parallel



In systems that use several cells, the parallel connection automatically sums the loads on each individual cell. Using this method of measurement, the maximum load will be the sum of the loads on the individual cells and the sensitivity will be the average value of these cells.

It is important that the user ensures that no cell is stessed beyond its maximum rating under any load condition.

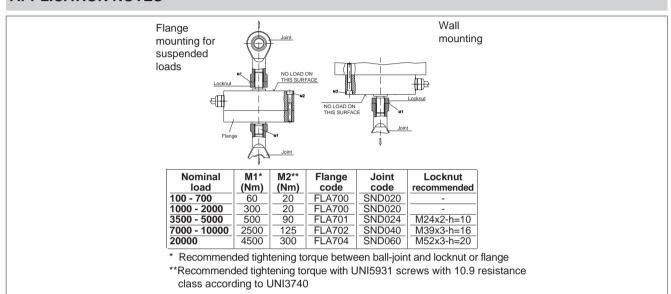
#### **CONVERSION TABLE**

Kg	N	Lb
1	9.807	2.205
0.102	1	0.225
0.454	4.448	1

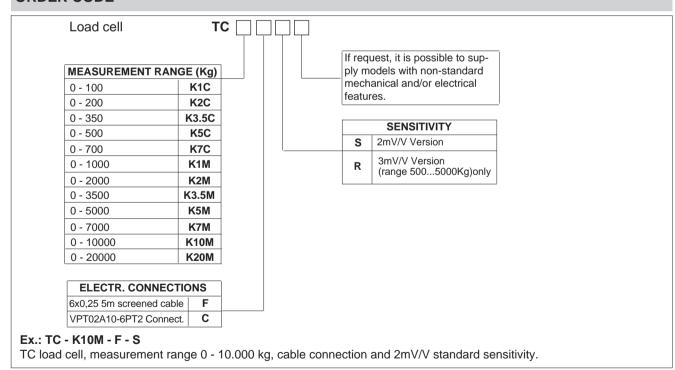
#### **OPTIONAL ACCESSORIES**

Female cable connector Grade of protection IP65 **CON 300** Cable colour code 6-pin connector with 8m (25ft) cable **C08W** Conn. wires 6-pin connector with 15m (50ft) cable **C15W** Red Α В Black 6-pin connector with 25m (75ft) cable **C25W** С White **C30W** 6-pin connector with 30m (100ft) cable D Green Other lengths consult factory Е Blue F Orange Flange and ball joint see table

#### **APPLICATION NOTES**



#### **ORDER CODE**



GEFRAN spa reserves the right to make any kind of design or functional modification at any moment without prior notice.