## GEFRAN

# 2400

## FAST DISPLAY / ALARM UNIT



#### Main characteristics

- · Double configurable input for strain gauge / potentiometer / linear signal / TC / RTD
- · Two auxiliary analog inputs
- Differential measurement
- High precision: 0.1 % f.s. ±1 digit
- High tripping speed
- Automatic calibration for 6-wire strain gauge
- Transmitter power supply and strain gauge probe power supply
- Memory: min. peak, max. peak, max. peak - min. peak
- 3 configurable alarms, failsafe function
- · 2 digital inputs
- up to 4 relay/logic outputs
- 5-digit display
- · Serial communication interface:
  - RS485/RS232 MODBUS RTU protocol (optional)
  - Profibus DP slave (optional)
- · Isolated analog retransmission output (optional)

## **PROFILE**

points

Main applications

Filling machines

presses for plastics

· Food processing plants

points (direct/differential)

· Variable setpoints in fast

general, with signal

retransmission

Position measurement and trip

processes and automations in

· Extrusion lines and injection

Fast microprocessor display / alarm unit, 96 x 48 (1/8 DIN) format.

Built with SMT technology for an extremely complete operator interface with IP54 protection level (IP65 with protective cover).

The front panel has a 6-key soft-touch keyboard and 5-digit LED display of process variable and parameters.

The instrument is appropriate for acquisition of signals with high variation speed. It has two main analog inputs for many applications, including differential measu-

The inputs are configurable from the keyboard and accept standard linear signals (and custom linearized signals), as well as signals from pressure probes, load cells, potentiometers, TC, RTD.

There are two additional analog inputs for linear signals and two digital inputs for functions such as alarm latch reset, peak latch reset, calibration check, hold, alarm setpoint selection.

The outputs (up to 4) are relay or logic, and are configurable.

The instrument manages functions such as storage of maximum peak, minimum peak, peak-peak values.

An optional, optically isolated analog output is available for retransmission of input value or peak values.

#### **Alarms**

4 (10) completely configurable setpoints. Selectable "failsafe" function.

MD8 expansion to replace outputs 3 and 4, with 8 additional setpoints.

#### **Digital communication**

The instrument offers an optional RS485 2/4 wire / RS232 serial interface with MODBUS RTU protocol for access to instrument parameters, or the option Profibus DP (slave).

## Configuration

The programming procedure is facilitated by the menu structure, with various configuration levels for quick and simple data

#### TECHNICAL DATA

#### **OPERATOR INTERFACE** Display

Configurable from -19999 to 99999 xith settable decimal point 5 digits bicolors (R/V) 13mm 2 digits (V) 7mm LED signals: n.14 red

Keys: n.6

ANALOG INPUTS

Accuracy: 0,1% f.s. ± 1 digit

(0,2% for TC)

Min. sampling time:

2 msec for main inputs 10msec for auxiliary inputs

#### Resolution:

- without filter: 100000 steps@2msec
- · with digital filter (selectable): 100000 steps@20msec 100000 steps@100msec (50Hz)

## **Custom linearization:**

- · fixed intervals: 64 sections
- · variable intervals: 32 sections max.
- · self-learning

#### INPUT 1, INPUT 2 main inputs Strain-gauge: $350\Omega$

Sensitivity 1,5...4mV/V

Jumper power supply: 5/10Vdc 200mA

Potentiometer:

≥100Ω, Ri > 10MΩ @ 2,5Vdc

Linear DC:

 $\pm 50$ mV ...  $\pm 10$ V, Ri > 1M $\Omega$ 0/4...20mA, Ri =  $50\Omega$ 

TC - thermocouple:

J 0...1000°C / 32...1832°F K 0...1300°C / 32...2372°F R 0...1750°C / 32...3182°F S 0...1750°C / 32...3182°F T -200...400°C / -328...752°F custom -1999...9999

RTD: 2-3 wires

PT100 -200...850°C / -328...1562°F int./ext. cold junction compensation

INPUT 3 (auxiliary)

Linear DC:

0...10V, 0/4...20mA,  $Ri = 50 \Omega$ 

INPUT 4 (auxiliary)

Linear DC:

0...10V, 0/4...20mA,  $Ri = 50 \Omega$ 

ALLARMI

Relay: 5A/250Vac cosφ=1 Logic: 24Vdc source/sink

OUTPUT 1

Relay (NO/NC)\* or Logic (according to model)

OUTPUT 2

Relay (NO/NC)\* or Logic (according to model)

OUTPUT 3\*\*
Relay (NO/NC)\* or Logic
(according to model)

OUTPUT 4\*\*
Relay (NO/NC)\* or Logic
(according to model)

- \* terminal "C" in common
- \*\* alternate: version only with OUTPUT3 (switching contact) and interface for MD8 expansion unit
- The relay can be energized or de-energized in alarm state (selection via keyboard).

- The outputs can be assigned to alarm setpoints directly or via logic functions (AND, OR).
- The outputs can be delayed or assigned to a hysteresis value (selectable in engineering units).
- 4 (10) alarm setpoints settable in absolute value, with functions configurable via keyboard (direct, reverse, deviation, symmetrical deviation).
- Setpoint can be set over the entire selected scale.
- Minimum or maximum setpoint with latch
- Setpoint can be excluded in power-up phase until the input variable has exceeded the set limit

A subsequent drop below such limit causes the relay to trip

ANALOG OUTPUT (optional)

Not available with option of Profibus communication

Isolated 1500V 0/4...20mA, max 500 $\Omega$  ± 10V, min 500 $\Omega$ 

resolution higher than 0,03% Configurable via software

**COMMUNICATION** (optional)

SERIAL INTERFACE:

RS485 2/4 wires optically isolated

Protocol: MODBUS RTU Profibus DP slave

Protocoll: Profibus DP VO (slave)

CONFIGURATION VIA PC:

TTL service interface, connectable to PC via "Winstrum" kit

**C**ONNECTIONS

Screw connections

#### **POWER SUPPLY**

100...240Vac/dc ±10%, 20...27Vac/dc ±10%, 50...60Hz; max 20VA

Protection via internal fuse, not replaceable by operator

#### PROBE POWER SUPPLY

5/10Vdc - 200mA, 2,5Vdc for potentiometers

TRANSMITTER POWER SUPPLY

24Vdc, ±5% - 100mA

**AMBIENT CONDITIONS** 

Work temperature: 0...50°C Storage temperature: -20...70°C Humidity: 20...85% Ur non-condensing

WEIGHT

450g

**DIMENSION** 96 X 48 X 167 mm

**Accessories** 

MD8 - EXPANSION UNIT

replaces outputs 3 and 4 with an additional 8 outputs (relay or logic, according to model)

FRONT COVERS

standard Gefran (see catalog)

WINSTRUM KIT

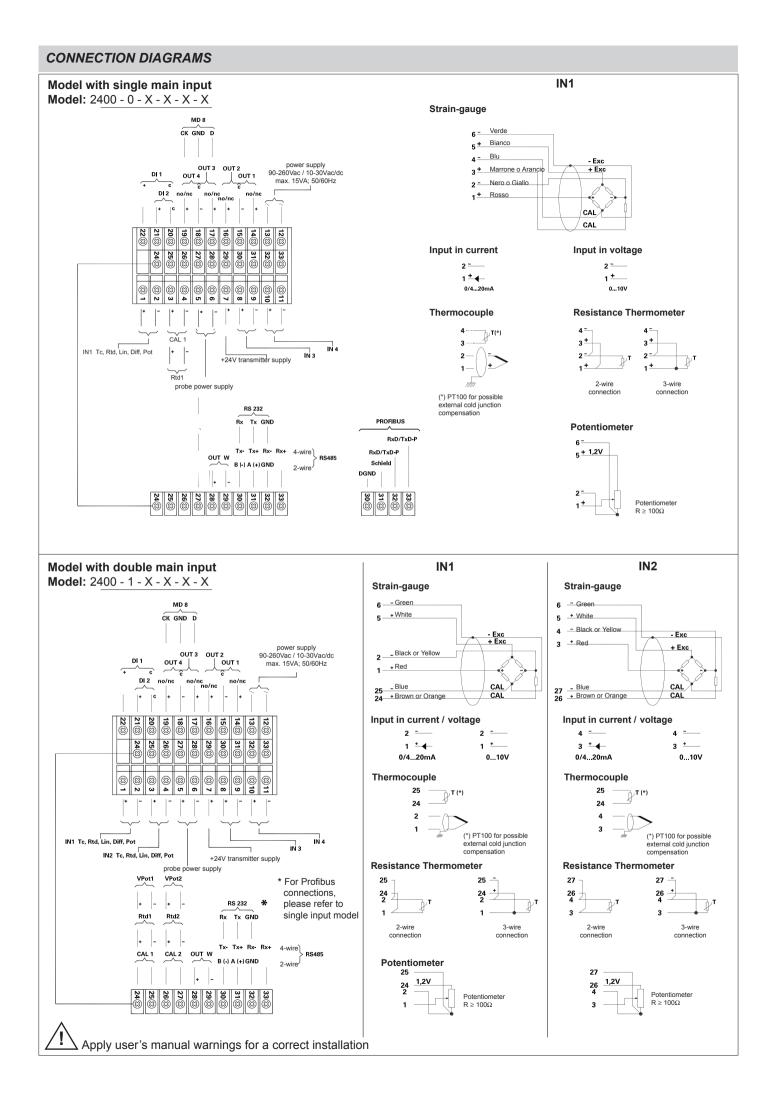
TTL/RS232 interface wires + CD

#### **DESCRIPTION FACEPLATE**

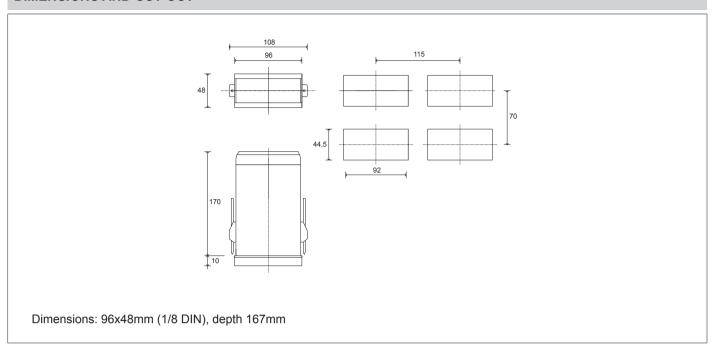
- A Process variable display, digit height 14mm, red
- B Index value for displayed process variable
- C "FUNCTION" button
- D "LOWER" button
- E "RAISE" button
- F special functions
- G "CAL-RST" button
- H "PEAK" button
- I Alarm setpoint signals, red LEDs
- L Function indicators



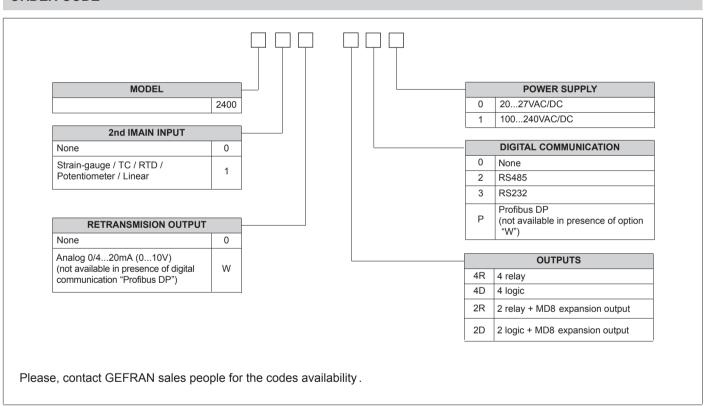
IP54 front panel protection (IP65 available)



#### **DIMENSIONS AND CUT OUT**



#### **ORDER CODE**



GEFRAN spa reserves the right to make any kind of design or functional modification at any moment without prior notice.



Conformity C/UL/US File no. E216851



The instrument conforms to the European Directives 2004/108/CE and 2006/95/CE with reference to the generic standards: **EN 61000-6-2** (immunity in industrial environment) **EN 61000-6-3** (emission in residential environment) **EN 61010-1** (safety)

