



EXTRA-DUTY WEATHER RESISTANT PANEL MOUNT HOUSING (M8)

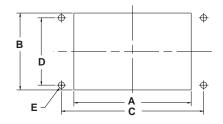
Designed for wet or damp locations, Extra-Duty M8 Thru-View® Housings allow customers to plug items into their customized GracePort® and close the cover to provide in-use protection against rain and moisture.

The NEC recognizes that most residential in-use receptacle covers are not suitable for commercial and industrial usage. In these applications they describe an industrial in-use cover as extra-duty. Built for long life, the industrial M8 extra-duty housing fits this need.

The extra-duty in-use cover requirement applies to devices plugged into 15-20 Amp/125-250Volt receptacles in wet or damp locations unattended by the worker. Wet locations are subject to routine high pressure spray then a standard UL Type 4/4X Thru-View® should be used.

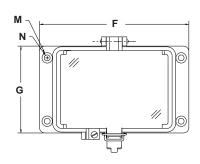
MOUNTING DIMENSIONS INCHES (MM)

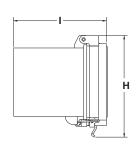
HOUSING CODE	WEIGHT (OZ)	А	В	С	D	EØ
M8	17.6	4.80 ± .010 (122.0 ± .2)	3.15 ± .010 (80.0 ± .2)	5.83 ± .004 (148.0 ± .1)		.26 + .010 (6.5 + .2)

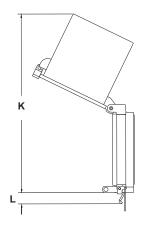


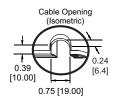
OVERALL DIMENSIONS INCHES (MM)

HOUSING CODE	F	G	Н	1	К	L	MØ	NØ
M8	6.50	3.78	5.02	4.59	9.03	0.57	.45 .20	.26 ± .004
	(165.0)	(96.0)	(127.6)	(116.7)	(229.4)	(14.4)	(11.5 5.2)	(6.5 ± .1)









Warning: Verify an electrical conductor has been de-energized using an adequately rated test instrument before working on it. Follow appropriate Energy Control (Lockout/Tagout) procedures as per OSHA Subpart S.

© Grace Engineered Products, Inc. All rights reserved. Specifications are subject to change with/without notice



GP-M8-DS-EN 2006

