## DIFFERENTIAL PRESSURE SWITCH GFS Series



# Precision pressure control/sensing

#### **FEATURES:**

- The housing contains a diaphragm, a snap-acting SPDT switch, range adjustment knob with increments
- The sample connections located on the side accept 6.35mm (0.25") OD tubing
- An enclosure cover guards against accidental contact with the live switch terminal screws and the set point adjusting knob with indication.
- Optional pressure ranges available.
- Includes 2 pick up tubes and 2 M (6.56') of PVC tubing



Peace of mind through reliable pressure monitoring

#### **SPECIFICATIONS:**

Adjustment Range	See Product Ordering Information	Electrical Rating	Max. 1.0A (0.4A) / 250 VAC, 50/60 Hz
Adjustment Knob Markings	Scaled in Pascal and "WC		Max. 0.1 A / 24 VDC
Switch Tolerance	±15%	Electrical Connections	AMP flat plug 6.3 mm x 0.8 mm
<b>Maximum Operating Pressure</b>	1.45 PSI (10 kPa) for all pressure ranges		Push-on screw terminals
Medium	Air, non-combustible and		Cable conduit with cable relief
	non-aggressive gases	Mechanical Working Life	Over 10 million switching operations
Temperature Range	Medium and ambient temperature	Housing Materials	Switch body made of PA 6.6
	-20°C to 60°C (-4°F to 140°F)		Cover made of PC
	Storage temperature	Protection Category	IP54 with cover (NEMA 13)
	-40°C to 85°C (-40°F to 185°F)	Weight	With cover 160 g
Diaphragm Material	Silicone, tempered at 200°C,	Included Accessories	2 meters of PVC hose and 2
	free of gas emissions		plastic tubes
Pressure Connections	2 plastic pipe connections pieces		Set of 3 push-on screw terminals
	(P1 and P2), external diameter 6.0 mm	Approvals	ETL Approved, No. 3192203
	P1 for connection to higher pressure	Approval Standards	UL508 & CSA 22.2

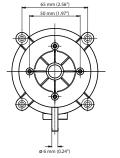
#### PRODUCT ORDERING INFORMATION

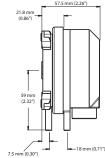
MODEL	Product	oduct Description			
GFS	GFS Adjustable Airflow Switch with Setpoint Indication				
	CODE Range				
	80 83 86	0.08" to 1.20" w.c. (20 to 300 Pa), Switch differential 0.04" w.c. (10 Pa) 0.2" to 2.00" w.c. (50 to 500 Pa), Switch differential 0.08" w.c. (20 Pa) 2.00" to 10.00" w.c. (500 to 2500 Pa), Switch differential 0.60" w.c. (150 Pa)			
		CODE N-IK M-IK	Electrical Connections 1/2"NPT Connection M20 Connection		
	<b>↓</b>	<b>1</b>			
GFS	80	N-IK			

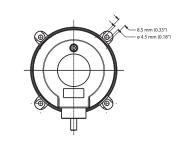
Greystone Energy Systems Inc. reserves the right to make design modifications without prior notice.

P2 for connection to lower pressure

### **Dimensions in millimeters and (inches)**

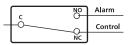




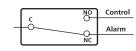


### **Alarm or Control**

To prove excessive airflow or pressure



To prove insufficient airflow or pressure









Greystone Energy Systems Inc. is one of North America's largest ISO registered manufacturers of HVAC/R sensors and transmitters for Building Automation Management Systems.

We have conscientiously established a worldwide reputation as an industry leader by maintaining leadingedge design technology, prompt technical support, and a commitment to on-time deliveries. We take pride in our Quality Management System which is ISO 9001 certified, assuring our customers of consistent product reliability.