Residential Delivery Systems

Removable neoprene gaskets allow for independent use of either side of the receptacle with the cover closed Low voltage divider optional provides for power and voice/data in a compact space Back and side knockouts for proper wiring access

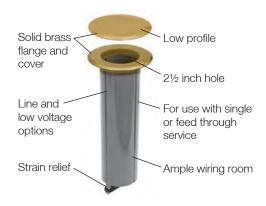
Pre-assembled flange and cover for fast installation

Top screw fastening and side joist mounting provided

Recessed receptacle minimizes plug protrusion; allowing furniture to be located over the plug

Height accessible adjustments after the box is mounted

Drop-In Floor Box



Note: Template cutout provided with instructions for proper installation.

The Right Choice for that Perfect Finishing Touch!



















Solid Brass

Brass Plated Note: Not all configurations are available in all colors. See below for details.

Floor Boxes for Structural Wood Floors

Description	Material	Finish	Cat. Number	Material	Finish	Cat. Number
Decorator duplex receptacle floor box kit; includes steel box, flange and hinged door cover assembly with 15A 125V tamper-resistant duplex receptacle; designed for installation in wood floors; mounts to sub-floor or joists.	Solid Brass Aluminum Aluminum Aluminum Aluminum	Clear Lacquer Stainless Paint Almond Paint Black Paint Chestnut Brown Paint	RF515BR RF515SS RF515AL RF515BK RF515BN	Aluminum Aluminum Aluminum Aluminum	Brass Plated Chrome Plated Copper Plated Nickel Plated	RF515BP RF515CH RF515CU RF515NI
Flush fit for hardwood and tile floors (same as above).	Solid Brass	Clear Lacquer	RF509BR			
Flange and hinged door cover assembly; includes tamper-resistant duplex receptacle; neoprene gaskets; for use with steel box RF500.	Solid Brass Aluminum Aluminum Aluminum Aluminum	Clear Lacquer Stainless Paint Almond Paint Black Paint Chestnut Brown Paint	RF506BR RF506SS RF506AL RF506BK RF506BN	Aluminum Aluminum Aluminum Aluminum	Brass Plated Chrome Plated Copper Plated Nickel Plated	RF506BP RF506CH RF506CU RF506NI
Adjustable floor box; 3 inch deep; three (3) ½ inch knockouts: one on bottom; one on each side; non-metallic sheathed cable clamps on each side.				Steel	-	RF500



RF515BR



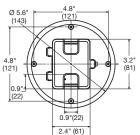
Drop-In Floor Box for Structural Wood Floors

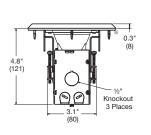
Description	Material	Rating	Cat. Number
Drop-in floor box; mounts in 2.50 inch hole opening; includes solid brass cover; single 125V tamper-resistant receptacle; optional device mounts for two	Solid Bras Solid Bras		RF151R RF201R
voice/data video ports: suitable for feed through circuitry: impact resistant box.		•	



Dimensions Inches (mm)

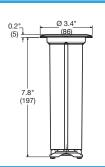
Wood Floor Boxes





Drop-In Floor Box







HUBBELL® Wiring Device-Kellems