## **Part Numbers**

## Pilot Lights

Appearance	Lens	Rated Voltage	Part Number	Lamp Color
The same of the sa	Color	12V DC 24V DC	AP22M-2Q② <b>①</b>	R G Y A S PW
Time 3	Clear		AP22M-2Q@C①	R G Y A S

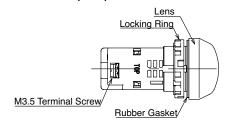
- 1. In place of ① insert LED color. Red (R), Green (G), Yellow (Y), Amber (A), Blue (S), and White (PW).
- 2. White (PW) only available as colored lens.
- 3. In place of ② insert voltage code. For 12V DC use (3), for 24V DC use (4).
- 4. LED cannot be removed or replaced.

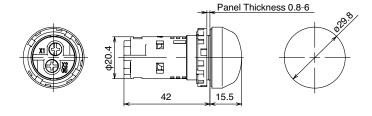
## Accessories & Replacement Parts

Appearance	Material	Part Number	Notes
Locking Ring Wrench	Metal (brass)	MW9Z-T1	Used for mounting unit into a panel.
Lens	Resin	YW9Z-PL12①	Dimension: ø29.8 H14.5 In place of ③ insert color: R (Red), G (geen), Y (Yellow), A (Amber), S (Blue), C (Clear*)
Rubber Gasket	Nitrile rubber	HW9Z-WM	t 0.5 0.71 (6 ± 0.15) 0.28 (0±0.15)

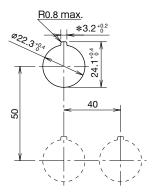
- 1. Nameplates: HWAM, HWAS-0, and CWAM. Go to www.IDEC.com/usa and review HW and CW Series catalogs for detailed information.
- 2. \*Use a clear lens (C) for a PW (White) LED.

# **Dimensions (mm)**





# Panel cut-out (mm)



A 3.2mm  $^{+0.2}_{0}$  opening (notch) is used to stop rotation. (Not necessary if a nameplate is not used.)