



ELECTRONIC THERMAL OVERLOAD RELAY, PHASE FAILURE/SINGLE-PHASE SENSITIVE. THREE-POLE (THREE-PHASE), MANUAL OR AUTOMATIC RESETTING, 0.4...2A



Product designation			RFE45
Product type designation			Motor protection relay
General characteristics			
Number of poles		Nr.	3
Overvoltage category			<u> </u>
Pollution degree			3
Frontal IP degree			IP20
Type of release			Electronic thermal
Protection fuse			
	gG (IEC)	Α	6
	aM (IEC)	Α	4
Phase failure detection			yes
Reset mode			Manual or automatic
Power circuit characteristics			
Rated insulation voltage Ui IEC/EN		V	1000
Rated impulse withstand voltage Uimp		kV	6
Rated operational voltage		V	690
Operational frequency			
	min	Hz	50
	max	Hz	60
Operational current le			
·	Operational current min	Α	0.4
	Derational current max	Α	2
Tripping class	,		5 - 10 - 20 - 30
Test Button			yes
Trip indicator			yes
Terminals			
	type		screw and washer
	screw		M4
	width	mm	12
	tool		Phillips 2
Tightening torque for terminals			·
	min	Nm	3.1
	max	Nm	3.1
	min	Ibin	2.3
	max	lbin	2.3
Conductor section			
	AWG/kcmil max		6
Auxiliary circuit characteristics			
Auxiliary contacts			
	NO	Nr.	1

RFE450200





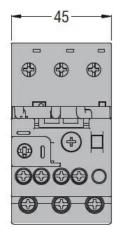
ELECTRONIC THERMAL OVERLOAD RELAY, PHASE FAILURE/SINGLE-PHASE SENSITIVE. THREE-POLE (THREE-PHASE), MANUAL OR AUTOMATIC RESETTING, 0.4...2A

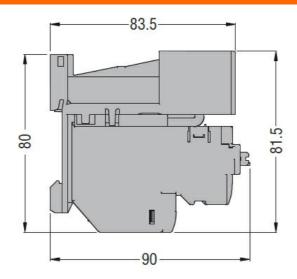
	NC	Nr.	1
Auxiliary Rated insulation voltage Ui IEC/EN	140	V	690
Auxiliary Rated impulse withstand voltage Uimp		kV	6
Auxiliary Rated operational voltage		V	690
Operating current AC15			
	24V	Α	3
	120V	Α	3
	240V	Α	1.5
	380V	Α	0.95
	480V	Α	0.75
	500V	Α	0.72
	600V	Α	0.6
Operating current DC13			
	125V	Α	0.11
	600V	Α	0.22
IEC Conventional free air thermal current Ith		Α	10
Terminals			
	Auxiliary circuit type		screw and
			washer
	Auxiliary circuit screw		M3,5
	Auxiliary circuit width	mm	7
	Auxiliary circuit tool		Phillips 2
Conductor section			
	Auxiliary circuit Flexible w/o lug max	mm²	2.5
	Auxiliary circut Flexible c/w lug max	mm²	2.5
Tightening torque for terminals			
	Auxiliary circuit min	Nm	0.8
	Auxiliary circuit max	Nm	0.8
	Auxiliary circuit min	lbin	0.6
	Auxiliary circuit max	Ibin	0.6
UL/CSA and IEC/EN 60947-5-1 designation			B600-R300
Ambient conditions			
Operating temperature		0.0	0.5
	min	°C	-25
21	max	°C	70
Storage temperature		۰.	FF
	min	°C	-55
Componentian towns and the	max	°C	80
Compensation temperature		°C	0E
	min	°C	-25 -70
May altituda	max	°C	70
Max altitude Mechanical features		m	3000
Operating position	~~ ···~ - I		Vertical plan
	normal allowable		Vertical plan ±30°
	allowable		Direct mounting
Fixing			on BF09
Living			BF38
Weight		g	195
UL technical data		9	
Full-load current (FLA) for three-phase AC motor			
. a sad danone (i Erty for throo phase Ao motor	at 480V	Α	2
	at 460 V	A	2
	at 000 V	А	

ELECTRONIC THERMAL OVERLOAD RELAY, PHASE FAILURE/SINGLE-PHASE SENSITIVE. THREE-POLE (THREE-PHASE), MANUAL OR AUTOMATIC RESETTING, 0.4...2A

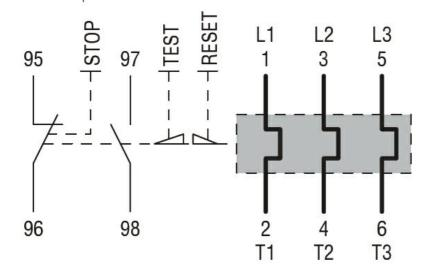
ENERGY AND AUTOMATION

Dimensions





Wiring diagrams



Certifications and compliance

Compliance

CSA C22.2 n° 60947-1

CSA C22.2 n° 60947-4-1

IEC/EN 60947-1; IEC/EN 60947-4-1

UL 60947-1

UL 60947-4-1

Certifications

cULus

ETIM classification

ETIM 8.0

EC001080 -Electronic overload relay