

M12 FEMALE 0°

PVC 5X0.34 GRAY, UL/CSA 3m

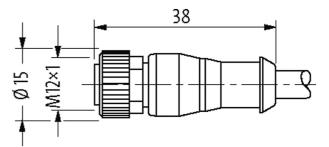
Female straight M12, 5-pole A-coded Art-No. 7005 - M12 Lite - (plastic hexagonal screw) on request Plastic housings with good resistance against chemicals and oils. The resistance to aggressive media should be individually tested for your application. Further details on request. Further cable lengths on request.

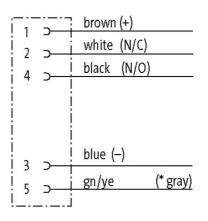
Illustration



stay connected

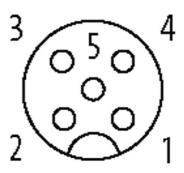






(* for cable type 126, 732, 219, 619, 729)

Female



Product may differ from Image

Approvals			
cup*	* only for products with UL/CSA approved cable	cCSAus	
Listed			
Form			
Form	12241		
General data			
Standards	DIN EN 61076-2-101 (M12)		

The information in this brochure has been compiled with the utmost care. Liability for the correctness completeness and topicality of the information is restricted to gross negligence. Version: 10/20

INTERNET DATA SHEET for Article Number 7000-12241-2150300



stay connected

		stay connected
Mounting method	inserted, tightened	
Material (contact)	Copper alloy	
Material (contact surface)	Au	
Material (gasket)	FKM	
Pollution Degree	3	
Stripping length (jacket)	20 mm	
Temperature range	-25+85 °C, depending on cable quality	
Cables		
No./diameter of wires	5× 0.34 mm²	
Wire isolation	PVC (br, wh, bl, bk, gnye)	
Material (jacket)	PVC (UL/CSA)	
Outer Ø	5.2 mm ±5%	
Bend radius (moving)	10× outer Ø	
Temperature range (fixed)	-30+80 °C	
Temperature range (mobile)	-5+80 °C	
Cable identification	215	
Cable Type	1 (PVC)	
Approval (cable)	UL (AWM-Style 2464/1731), CSA	
Cable weight [g/m]	48.40	
Material (wire)	Cu wire, bare	
Resistor (core)	max. 60 Ω/km (20 °C)	
Single wire Ø (core)	0.15 mm	
Construction (core)	19× 0.15 mm (multi-strand wire class 5)	
Diameter (core)	5× 0.34 mm ²	
AWG	similar to AWG 22	
Material (wire isolation)	PVC	
Material property (wire isolation)	CFC-, cadmium-, silicone- and lead-free	
Shore hardness (wire isolation)	45 ±5 D	
Wire-Ø incl. isolation	1.25 mm ±5%	
Color/numbering of wires	br, bk, bl, wh, gnye longitudinally striped	
Stranding combination	5 wires twisted around central filler	
Shield	no	
	10	
Material (jacket)	PVC	
Material property (jacket)	CFC-, cadmium-, silicone- and lead-free	
Shore hardness (jacket)	85 ±5 A	
Outer-Ø (jacket)	5.2 mm ±5%	
Color (jacket)	gray	
chemical resistance	good resistance to oil, gasoline and chemicals	
thermal resistance	flame retardant UL 1581 VW1 / CSA FT1	
Nominal voltage	UL 300 V AC	
Test voltage	2000 V AC	
Current load capacity	to DIN VDE 0298-4	
Temperature range (fixed)	-30+80 °C	
Temperature range (mobile)	-5+80 °C	
Bend radius (fixed)	5× outer Ø	
Bend radius (moving)	10× outer Ø	
Jacket Color	gray	
Technical Data		
Operating voltage	max. 125 V AC/DC	

The information in this brochure has been compiled with the utmost care. Liability for the correctness completeness and topicality of the information is restricted to gross negligence. Version: 10/20



stay connected

Operating voltage (only UL listed)	max. 30 V AC/DC
Rated surge voltage	1.5 kV
Operating current per contact	max. 4 A
No. of poles	5
Material group	IEC 60664-1, category I
Coding	A-coded
LED display	no
Locking of ports	Screw thread (M12×1 mm) recommended torque 0.6 Nm, self-securing
Compression gland	M12 (SW13)
Protection	IP65, IP66K, IP67 inserted and tightened (EN 60529)
Locking material	Zinc die casting, matte nickel plated
Material	PUR
suitable for corrugated tube (internal \emptyset)	10 mm
Commercial data	
country of origin	CZ
customs tariff number	85444290
EAN	4048879211451
eClass	27279218
Packaging unit	1

The information in this brochure has been compiled with the utmost care. Liability for the correctness completeness and topicality of the information is restricted to gross negligence. Version: 10/20