

M12 FEMALE 90°

PVC 5X0.34 black UL/CSA 50m

Female 90° M12, 5-pole

Art-No. 7005 - M12 Lite - (plastic hexagonal screw) on request

with cable sleeves

Plastic housings with good resistance against chemicals and oils.

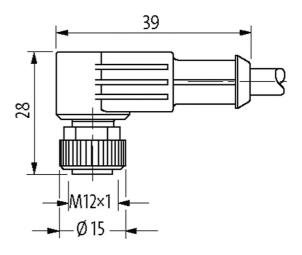
The resistance to aggressive media should be individually tested for your application. Further details on request.

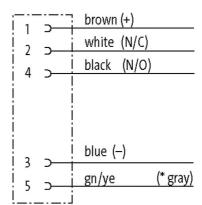
Further cable lengths on request.

Illustration



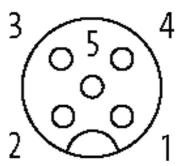






(* for cable type 126, 732, 219, 619, 729)

Female



Product may differ from Image

Approvals





* only for products with UL/CSA approved cable

cCSAus

Form	
Form	12361
General data	
Standards	DIN EN 61076-2-101 (M12)
Pollution Degree	3
Temperature range	-25+85 °C, depending on cable quality
Cables	25100 G, deponding on basis quality
	5 AAL - A
No./diameter of wires	5× 0.34 mm ²
Wire isolation	PVC (ltr, wh, bl, bk, gnye)
Material (jacket) Outer Ø	PVC (UL/CSA) 5.2 mm ±5%
Bend radius (moving)	10× outer Ø
Temperature range (fixed)	-30+80 °C
Temperature range (mobile)	-5+80 °C
Cable identification	615
Cable Type	1 (PVC)
Approval (cable)	UL (AWM-Style 2464/1731), CSA
Cable weight [g/m]	48.40
Material (wire)	Cu wire, bare
Resistor (core)	max. 60 Ω/km (20 °C)
Single wire Ø (core)	0.15 mm
Construction (core)	19× 0.15 mm (multi-strand wire class 5)
Diameter (core)	5× 0.34 mm²
AWG	similar to AWG 22
Material (wire isolation)	PVC
Material property (wire isolation)	CFC-, cadmium-, silicone- and lead-free
Shore hardness (wire isolation)	45 ±5 D
Wire-Ø incl. isolation	1.25 mm ±5%
Color/numbering of wires	br, bk, bl, wh, gnye longitudinally striped
Stranding combination	5 wires twisted around central filler
Shield	no
Material (jacket)	PVC
Material property (jacket)	CFC-, cadmium-, silicone- and lead-free
Shore hardness (jacket)	85 ±5 A
Outer-Ø (jacket)	5.2 mm ±5%
Color (jacket)	black
chemical resistance	good resistance to oil, gasoline and chemicals
thermal resistance	flame retardant UL 1581 VW1 / CSA FT1
thermal resistance Nominal voltage	UL 300 V AC
Nominal voltage Test voltage	
Nominal voltage Test voltage Current load capacity	UL 300 V AC 2000 V AC to DIN VDE 0298-4
Nominal voltage Test voltage Current load capacity Temperature range (fixed)	UL 300 V AC 2000 V AC to DIN VDE 0298-4 -30+80 °C
Nominal voltage Test voltage Current load capacity Temperature range (fixed) Temperature range (mobile)	UL 300 V AC 2000 V AC to DIN VDE 0298-4 -30+80 °C -5+80 °C
Nominal voltage Test voltage Current load capacity Temperature range (fixed) Temperature range (mobile) Bend radius (fixed)	UL 300 V AC 2000 V AC to DIN VDE 0298-4 -30+80 °C -5+80 °C 5× outer Ø
Nominal voltage Test voltage Current load capacity Temperature range (fixed) Temperature range (mobile)	UL 300 V AC 2000 V AC to DIN VDE 0298-4 -30+80 °C -5+80 °C



Technical Data	
Operating voltage	max. 125 V AC/DC
Operating voltage (only UL listed)	max. 30 V AC/DC
Operating current per contact	max. 4 A
Rated surge voltage	1.5 kV
Material group	IEC 60664-1, category I
Coding	A-coded
Locking of ports	Screw thread (M12×1 mm) recommended torque 0.6 Nm, self-securing
Compression gland	M12 (SW13)
Protection	IP65, IP66K, IP67 inserted and tightened (EN 60529)
Locking material	Zinc die casting, matte nickel plated
Material	PUR
suitable for corrugated tube (internal Ø)	10 mm
Commercial data	
country of origin	CZ
customs tariff number	85444290
EAN	4048879292412
eClass	27279218
Packaging unit	1