


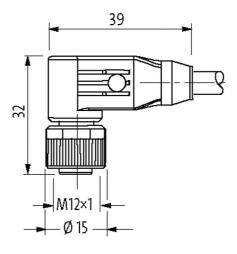
M12 female 90° with cable

PVC 8x0.25 gy UL/CSA 30m

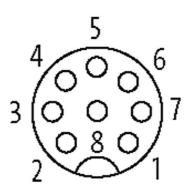
Female 90° M12, 8-pole Art-No. 7005 - M12 Lite - (plastic hexagonal screw) on request with cable sleeves Plastic housings with good resistance against chemicals and oils. The resistance to aggressive media should be individually tested for your application. Further details on request. Further cable lengths on request.

Illustration





Female



Product may differ from Image

Approvals

The information in this brochure has been compiled with the utmost care. Liability for the correctness completeness and topicality of the information is restricted to gross negligence. Version: 10/20



* د(VL US Listed

* only for products with UL/CSA approved cable cCSAus

Form		
Form	17061	
Cables		
No./diameter of wires	8× 0.25 mm²	
Wire isolation	PVC (bl, wh, gn, ye, gr, pk, rd, br)	
Material (jacket)	PVC (UL/CSA)	
Outer Ø	6.0 mm ±5%	
Bend radius (moving)	10× outer Ø	
Temperature range (fixed)	-30+80 °C	
Temperature range (mobile)	-5+80 °C	
Cable identification	207	
Cable Type	1 (PVC)	
Approval (cable)	UL (AWM-Style 2464/1731), CSA	
Cable weight [g/m]	58,30	
Material (wire)	Cu wire, bare	
Resistor (core)	max. 79 Ω/km (20 °C)	
Single wire Ø (core)	0.1 mm	
Construction (core)	32× 0.1 mm (multi-strand wire class 6)	
Diameter (core)	8× 0.25 mm ²	
AWG	similar to AWG 24	
Material (wire isolation)	PVC	
Material property (wire isolation)	CFC-, cadmium-, silicone- and lead-free	
Shore hardness (wire isolation)	45 ±5 D	
Wire-Ø incl. isolation	1.2 mm ±5%	
Color/numbering of wires	br, wh, rd, bl, pk, gr, ye, gn	
Stranding combination	8 wires twisted around central filler	
Shield	no	
Material (jacket)	PVC	
Material property (jacket)	CFC-, cadmium-, silicone- and lead-free	
Shore hardness (jacket)	85 ±5 A	
Outer-Ø (jacket)	6.0 mm ±5%	
Color (jacket)	gray	
chemical resistance thermal resistance	good resistance to oil, gasoline and chemicals	
	flame retardant UL 1581 VW1 / CSA FT1	
Nominal voltage Test voltage	UL 300 V AC 2000 V AC	
Current load capacity	to DIN VDE 0298-4	
Temperature range (fixed)	-30+80 °C	
Temperature range (mobile)	-5+80 °C	
Bend radius (fixed)	-5+80 °C	
Bend radius (moving)	10× outer Ø	
Jacket Color	gray	
Technical Data		
Operating voltage	max. 30 V AC/DC	
Operating voltage (only UL listed)	max. 30 V AC/DC	
Rated surge voltage	0.8 kV	

The information in this brochure has been compiled with the utmost care. Liability for the correctness completeness and topicality of the information is restricted to gross negligence. Version: 10/20



stay connected

Operating current per contact	max. 2 A	
Material group	IEC 60664-1, category I	
Coding	A-coded	
Locking of ports	Screw thread (M12×1 mm) recommended torque 0.6 Nm, self-securing	
Compression gland	M12 (SW13)	
Protection	IP65, IP66K, IP67 inserted and tightened (EN 60529)	
Locking material	Zinc die casting, matte nickel plated	
Material	PUR	
suitable for corrugated tube (internal \emptyset)	without	
General data		
Standards	DIN EN 61076-2-101 (M12)	
Pollution Degree	3	
Temperature range	-25+85 °C, depending on cable quality	
Material (gasket)	FKM	
Commercial data		
country of origin	DE	
customs tariff number	85444290	
EAN	4048879611428	
eClass	27279218	
Packaging unit	1	
Sketch		

 i 1		white
į 2	ب	brown
 ; 3	ا 	green
	-	yellow
i '		gray
5	<u></u>	pink
6	>	blue
7	<u>у</u>	
8	2	red

Product may differ from Image