

## 7/8" male $0^{\circ}$ / 7/8" female $0^{\circ}$

PUR 5x1.5 gy UL/CSA+drag chain 10m

Male straight – female straight

7/8" - 7/8", 5-pole

Power cable

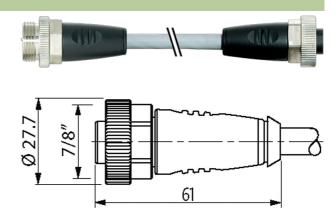
Further cable lengths on request.

Plastic housings with good resistance against chemicals and oils.

The resistance to aggressive media should be individually tested for your application. Further details on request.

## **Link to Product**

## Illustration



Product may differ from Image

	Approvais	
Ī	cCSAus	* only for products with UL/CSA approved cable

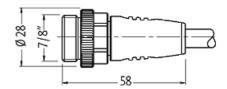
Form		
Form	50021	
General data		
Temperature range	-25+85 °C, depending on cable quality	
Cables		
No./diameter of wires	5× 1.5 mm²	
Wire isolation	PP (br, wh, bl, bk, gnye)	
C-track properties	5 Mio.	
Material (jacket)	PUR (UL/CSA)	
Outer Ø	8.7 mm ±5%	
Bend radius (moving)	10× outer Ø	
Temperature range (fixed)	-50+80 °C	
Temperature range (mobile)	-20+80 °C	
Cable identification	961	
Cable Type	3 (PUR)	
Approval (cable)	cURus (AWM-Style 21223/10492)	
Cable weight [g/m]	129,80	
Material (wire)	Cu wire, bare	
Resistor (core)	max. 13.3 <b>Ω</b> /km (20 °C)	

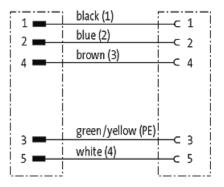


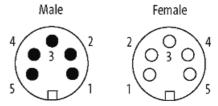
Single wire Ø (core)	0.15 mm	
Construction (core)	84× 0.15 mm (multi-strand wire class 6)	
Diameter (core)	5× 1.5 mm²	
AWG	similar to AWG 16	
Material (wire isolation)	PP	
Material property (wire isolation)	CFC-, halogen-, cadmium-, silicone- and lead-free	
Shore hardness (wire isolation)	60 ±5 D	
Wire-Ø incl. isolation	2.3 mm ±5%	
Color/numbering of wires	bl, bk, wh, br, num; gnye longitudinally striped	
Stranding combination	5 wires twisted around central filler	
Shield	no	
Material (jacket)	PUR	
Material property (jacket)	CFC-, halogen-, cadmium-, silicone- and lead-free, matt, low-adhesion, machine easy to process, abrasion-resistant, hydrolysis and microbial resistant	
Shore hardness (jacket)	90 ±5 A	
Outer-Ø (jacket)	8.7 mm ±5%	
Color (jacket)	gray	
chemical resistance	good resistance to oil, gasoline and chemicals (EN 60811-404)	
thermal resistance	flame retardant UL 1581 VW1 / CSA FT1 / IEC 60332-1, IEC 60332-2-2	
Nominal voltage	1000 V AC	
Test voltage	10.0 kV	
Current load capacity	to DIN VDE 0298-4	
Temperature range (fixed)	-50+80 °C	
Temperature range (mobile)	-20+80 °C	
Bend radius (fixed)	7.5× outer Ø	
Bend radius (moving)	10× outer Ø	
No. of bending cycles (C-track)	max. 5 Mio. (25 °C)	
Traversing distance (C-track)	max. 5 m (horizontal)	
Travel speed (C-track)	max. 3.3 m/s	
Acceleration (C-track)	max. 5 m/s <sup>2</sup>	
Torsion stress	±180°/m	
No. of torsion cycles	max. 2 Mio. (25 °C)	
Torsion speed	35 cycles/min	
Jacket Color	gray	
Technical Data		
Operating voltage	max. 230/400 V AC/DC	
Rated surge voltage	3.0 kV	
Operating current per contact	max. 12 A	
Locking of ports	Screw thread 7/8" (recommended torque 1.5 Nm) self-securing	
Protection	IP67 inserted and tightened (EN 60529)	
Commercial data		
country of origin	CZ	
customs tariff number	85444290	
EAN	4048879138598	
eClass	27279218	
Packaging unit	1	
Sketch		
J5.011		



stay connected







Product may differ from Image