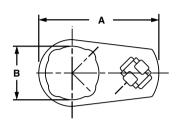


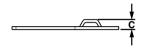
A. System Overview

Control Panel Mounts

- Installed behind control panel switch
- Ideal for high strain areas where cable is routed from panel to panel door
- Compatible with most control panel switch designs
- Indoor use only







	Used with	Length A		Width B		Height C			Mounting	Std. Pkg.	Std. Ctn.
Part Number	Cable Ties‡	ln.	mm	ln.	mm	ln.	mm	Material	Method	Qty.	Qty.
CPM87S-C	M, I, S	2.01	51.1	0.89	22.6	0.17	4.3	Zinc plated steel	Control panel switch	100	1000
CPM122S-C	M, I, S	2.82	71.7	1.22	31.0	0.17	4.3	Zinc plated steel	Control panel switch	100	1000

‡Cable tie cross section sizes: M = Miniature, I = Intermediate, and S = Standard.

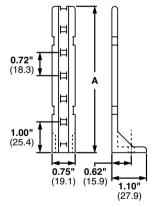
C UL U

Pan-Post™ Standoff

• Supports cable bundles above or away from surface

• For indoor use only





Material: Nylon 6.6

	Used with	He	ight A	Color	Mounting Method	Std. Pkg.	Std. Ctn. Qty.
Part Number	Cable Ties‡	ln.	mm			Qty.	
PP1S-S10-X	M, I, S	2.00	50.8	Natural	#10 (M5) Screw	10	100
PP1S-S12-X		2.00	50.8		#12 (M5.5) Screw	10	100
PP2S-S10-X		4.60	116.8		#10 (M5) Screw	10	100
PP2S-S12-X		4.60	116.8		#12 (M5.5) Screw	10	100

‡Cable tie cross section sizes: M = Miniature, I = Intermediate, and S = Standard.

B1. Cable Ties

B2. Cable Accessories

B3. Stainless Steel Cable Ties & Accessories

> C1. Wiring Duct

C2. Abrasion Protection

C3. Cable Management

> D1. Terminals

D2. Power Connectors

D3. Grounding Connectors

E1. Labeling Systems

> E2. Labels

E3. Pre-Printed & Write-On Markers

E4. Permanent Identification

> E5. Industrial Safety Solutions

F. Keystone Cabling Systems

G. Part Number Index