SKH-A

SKH-A model SKHB-A model (with electronic buzzer)







IP54

(12V, 24V only

Colors Red, Amber, Green, Blue, Purple Globe The material is AS resin, which is translucent and highly weather resistant.

The SKH Series features an 118mm diameter, built-in 90dB audible alarm, and automobile incandescent bulbs as a light source for high vibration resistance, ideal for moving vehicles.

- \cdot Automobile incandescent bulbs for high vibration resistance
- Built-in 90dB audible alarm
- · Available colors: Red, Amber, Green, Blue

Specifications

	Model		Power current		current	Number of flashes	Bulb		M
SI	KH model	SKHB model	Rated Voltage	SKH model	SKHB model	Nulliber of liasties	Buib	Number	Mass
Sł	(H-101A	SKHB-12A	12V DC	0.8A	0.85A		12V 10W	9	0.41cm
Sł	KH-102A	SKHB-24A	24V DC	0.5A	0.55A		24V 10W	10	0.4kg
Sł	CH-110A	SKHB-100A	100V AC	0.065A	0.115A	170/minute	40) / 5) 4/	10	0.01
Sł	KH-120A	SKHB-200A	200V AC	0.030A	0.080A		12V 5W	12	0.6kg
SKH	I-102AAC	SKHB-24AAC	24V AC	0.5A	0.55A		24V 10W	10	0.4kg
Boats	SKH-102SA	_	24V DC	0.5A	_	470/	24V 10W	10	0.4kg
only	SKH-110SA	_	100V AC	0.065A	_	170/minute	12V 5W	12	0.6kg

Bulb Shape Glass Bulb G18, Base BA15S

Light bulb	No.	Model
9		D01201003A-F1
10		D02401003A-F1
12		D01200503A-F1

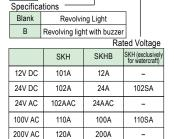
SKH

Light bulbs come in packs of

Stock for some light bulbs may be limited, as products become discontinued. We ask for your understanding in this regard.

Model Code

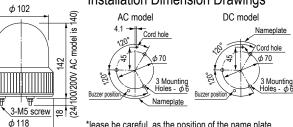




0-1	
Col	ors
R	Red
Υ	Amber
G	Green
В	Blue
Р	Purple

Dimensions (mm)

Installation Dimension Drawings



*lease be careful, as the position of the name plate against the installation surface changes according to how the globe is fastened.

*To pass a 100V outlet, a ϕ 30 cord hole is required.

Nominal Cross-sectional Area : Wire Type Lead Line Length SKH-101A,102A,102AAC 0.5mm²: AV: 300 SKHB-12A,24A,24AAC 0.5mm² : AV : 300

SKH-110A (with plug), 120A 0.75mm² : VCTFK : 310

SKHB-100A (with plug), 200A 0.75mm² : VCTKF : 310 (Signal Wire : 0.5mm² : AV : 300)

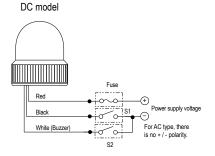
*Please send inquiries for the size of watercraft specifications (SKH-SA type).

Optional Parts

For details, see pages 182 to 187.

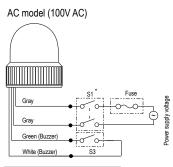
Optional Parts	Model	
Wallmount Bracket	SZ-007	

Wiring Diagram



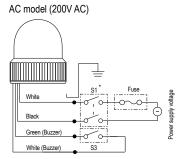
Contact S1	Contact S2	Description
ON	OFF	Revolving Light
OFF	ON	Buzzer
ON	ON	Revolving light & buzzer

*Wiring diagram is for model B. There is no white wire for units without a buzzer



Contact S3	Description
OFF	Revolving Light
ON	Revolving light & buzzer

* Wiring diagram is for model B. There are no white and green wires for units without a buzzer. Buzzer contact open circuit voltage 12V DC Short circuit current 40mA



Contact S3	Description
OFF	Revolving Light
ON	Revolving light & buzzer

* Wiring diagram is for model B.

There are no white and green wires for units without a buzzer Buzzer contact open circuit voltage 12V DC Short circuit current 40mA