

### **Model Number**

NJ2-D-US-1.250-V93

Cylinder Position Switch

## Features

- 2-wire AC/DC
- Weld Immune
- Sensing range 2 mm
- 3000 psi rating

#### Accessories

V93-G-YE2M-STOOW Female cordset, 7/8" - 16 UNF, 3-pin, PUR cable SPACER 0.160 TO 0.375 : X.XXX" Spacer for cylinder switches SPACER 0.380 TO 0.875 : X.XXX" Spacer for cylinder switches

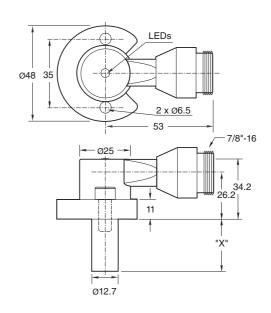
| Technical Data   |                |
|--|----------------|
| General specifications   |                |
| Switching element function                                       |                |
| Rated operating distance   | s <sub>n</sub> |
| Installation   | ۹n             |
| Output polarity  |                |
| Assured operating distance                                       | sa             |
| Reduction factor r <sub>Al</sub>                                 | ŭ              |
| Reduction factor r <sub>304</sub>                                |                |
| Nominal ratings  |                |
| Operating voltage  | UB             |
| Switching frequency  | f              |
| Hysteresis   | Н              |
| Reverse polarity protection                                      |                |
| Short-circuit protection   |                |
| Voltage drop   | Ud             |
| Momentary current  |                |
| (20 ms, 0.1 Hz)  |                |
| Operating current  | IL.            |
| Off-state current  | l <sub>r</sub> |
| Mag. Field strength, AC fields<br>Mag. Field strength, DC fields |                |
| Limit data   |                |
|  |                |
| Operating pressure dynamically                                   |                |
| Indicators/operating means                                       |                |
| LED green  |                |
| LED red  |                |
| LED red/green  |                |
| Standard conformity  |                |
| Standards  |                |
| Ambient conditions   |                |
| Ambient temperature  |                |
| Mechanical specifications  |                |
| Connection type  |                |
| Degree of protection   |                |

| AC/DC          | NO                  |  |
|----------------|---------------------|--|
| 2 mm           |                     |  |
| flush          |                     |  |
| AC/DC          | NO                  |  |
| 0 1.62 mm      |                     |  |
| 0.4            |                     |  |
| 0.85           |                     |  |
|                |                     |  |
|                | C/20 300 V DC       |  |
| 0 20 Hz        |                     |  |
| 10 20 % 1      | 5 typ.              |  |
| yes            |                     |  |
| yes            |                     |  |
| ≤7 V           |                     |  |
| ≤ 3 A          |                     |  |
|                |                     |  |
| 8 300 mA       |                     |  |
| < 1.7 mA       |                     |  |
| 250 mT         |                     |  |
| 100 mT         |                     |  |
|                |                     |  |
| 3000 psi       |                     |  |
|                |                     |  |
| Power on       |                     |  |
| Output status  | 3                   |  |
| Short circuit/ | overload indication |  |
|                |                     |  |
| EN 60947-5-    | 2                   |  |
|                |                     |  |
| -25 70 °C      | (-13 158 °F)        |  |
|                |                     |  |

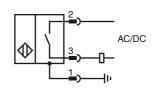
Connector 7/8"-16 UN , 3-pin IP67

Housing: zinc Probe: aluminum X = 1.250 in (31.8 mm)

cULus Listed, General Purpose cCSAus Listed, General Purpose



## **Electrical Connection**

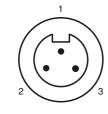


Material Note Approvals and certificates UL approval CSA approval

# Dimensions

Release date: 2015-04-09 16:03 Date of issue: 2015-04-09 905109\_eng.xml

## Pinout



#### Wire colors



#### NPT Type Mounting Holes: 1000 and 3000 psi NPT Types: Mounting hole screw thread shall be 1/4" - 20. Minimum thread engagement depth is 0.250" (6.35 mm) Hole spacing is 35 mm center to center.



#### Mounting Screws: Standard 1000 and 3000 psi models use two, self-locking 1/4"- 20 socket head cap screws (provided). Recommended tightening torque: 150 in lb (16.95 N-m).

