

## **Model Number**

NJ2-D-US-1.025-V93

Cylinder Position Switch

## Features

- 2-wire AC/DC ٠
- Weld Immune
- Sensing range 2 mm
- 3000 psi rating

### Accessories

V93-G-YE2M-STOOW Female cordset, 7/8" - 16 UNF, 3-pin, PUR cable SPACER 0.160 TO 0.375 : X.XXX" Spacer for cylinder switches SPACER 0.380 TO 0.875 : X.XXX" Spacer for cylinder switches

Technical Data	
General specifications	
Switching element function	
Rated operating distance	s <sub>n</sub>
Installation	
Output polarity	
Assured operating distance	sa
Reduction factor r <sub>Al</sub>	
Reduction factor r <sub>304</sub>	
Nominal ratings	
Operating voltage	UB
Switching frequency	f
Hysteresis	Н
Reverse polarity protection	
Short-circuit protection	
Voltage drop	Ud
Momentary current	
(20 ms, 0.1 Hz) Operating current	Ц
Off-state current	۱ <u>۲</u>
Mag. Field strength, AC fields	۲
Mag. Field strength, DC fields	
Limit data	
Operating pressure dynamically	
Indicators/operating means	
LED green	
LED green	
LED red/green	
Standard conformity	
Standards	
Ambient conditions	
Ambient temperature	
Mechanical specifications	
Connection type	
Degree of protection	

Material

UL approval

CSA approval

**Dimensions** 

Approvals and certificates

Note

flush NO AC/DC 0 ... 1.62 mm 0.4 sa 0.85 20 ... 250 V AC/20 ... 300 V DC  $\mathsf{U}_\mathsf{B}$ 0 ... 20 Hz 10 ... 20 % 15 typ. н yes yes Ud \_ ≤7 V  $\leq$  3 A 8 ... 300 mA < 1.7 mA 250 mT 100 mT 3000 psi Power on Output status Short circuit/overload indication EN 60947-5-2 -25 ... 70 °C (-13 ... 158 °F) Connector 7/8"-16 UN , 3-pin IP67

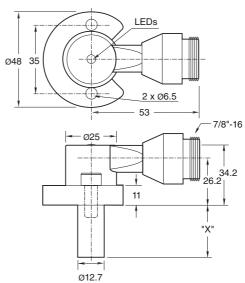
Housing: zinc Probe: aluminum X = 1.025 in (26 mm)

AC/DC

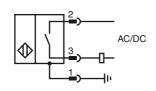
2 mm

NO

cULus Listed, General Purpose cCSAus Listed, General Purpose



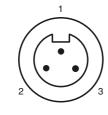
# **Electrical Connection**



Refer to "General Notes Relating to Pepperl+Fuchs Product Information".

1

## Pinout



### Wire colors



#### NPT Type Mounting Holes: 1000 and 3000 psi NPT Types: Mounting hole screw thread shall be 1/4" - 20. Minimum thread engagement depth is 0.250" (6.35 mm) Hole spacing is 35 mm center to center.



#### Mounting Screws: Standard 1000 and 3000 psi models use two, self-locking 1/4"- 20 socket head cap screws (provided). Recommended tightening torque: 150 in lb (16.95 N-m).

