Get ready for a revolutionary new way

to cool your electrical enclosures



THERMAL MANAGEMENT FOR ELECTRICAL ENCLOSURES



The Technology of Cooling for Electric Enclosures

	PA	ASSIVE COOLIN	NG	ACTIVE COOLING			
Description		ues relying on natural sing minimal energy.	heat transfer	Cooling techniques relying on external devices to increase the rate of heat removal using mechanical and/or electrical energy.			
Technology	Fans & Exhaust	Heat Exc	hangers	Cooling Units	Thermo Electric Cooler		
	Tans & Exhaust	Air to Air	Air to Water				
Level of Protection	Open Loop	Closed Loop Closed Loop		Closed Loop	Closed Loop		
Energy Usage	Ł						
					of air inside of enclosure with surroundings. tem separating internal and surrounding air.		



One of the best technologies to use when there is a temperature difference between the internal target temperature and the surrounding temperature is air to air technology ($\Delta T \ge 10^{\circ}$ C). An air/air heat exchanger removes heat from inside of the enclosure to the cooler environment using the least amount of energy while still providing a closed loop ingress protection.

IDEAL APPLICATIONS

FOOD & BEVERAGE

- Temperature controlled environment
- providing required ΔT
- · Wash down requirement · Protection against corrosion and contamination
- · Energy conscious

VARIABLE **FREQUENCY DRIVES**

• Technology advancement in VFD • Drives are rated to a min. of 103°F; this allows for the required ΔT needed for an air/air heat exchanger

IT - INDUSTRIAL 4.0

- Digital technology is more prominent and connectivity is crucial
- Stand alone IT racks in factories that house
- sensitive components
- Components that require cooling and dust protection



AGRICULTURE

- · Technology advancement with remote sensors and drives
- Requires low maintenance solution
- Harsh environments with rain and dust
- Irrigation system with pumps and drives

NDUSTRIAL AUTOMATION

- Processing, assembling and
- packaging equipment Automation, textile and paper finishing Indoor applications where avoiding
- downtime is critical

RUBBER/PLASTIC PROCESSING

 Harsh & corrosive environment · Climate controlled environment providing the required ΔT

Capacity Per Density vs. conventional heat exchanger and/or heat pipe solutions. One of the most compact units for the available cooling capacity.

Energy Efficient

air to cool warmer internal air without an active component such as a compressor which consumes high amounts of energy.

Narrow Width

Width of the unit is maintained at 12 inches to fit onto the side of a smaller NEMA enclosure.

Reduced Maintenance


With only two mechanical components (fans), potential failure point is reduced to ensure continuous uptime of your processes.

Flexible Mounting Options

Unit can be installed vertically or horizontally, allowing the cool air to be focused where it is needed most.



Produces superior Cooling





PKS 3000 S E R I E S **AIR/AIR HEAT EXCHANGERS** 22-180 W/°C

The PKS 3000 Series Air/Air Heat Exchangers use Pfannenberg's Kinetic System™ next generation cooling to exchange and remove heat from an electrical enclosure. This is a perfect solution when concerned with the open loop designs that don't prevent corrosive gas, humidity and dust from entering the enclosure. Designed for indoor cooling, outdoor or remote applications that require a closed loop system to protect electronics. Available in 4 models; PKS 313X, PKS 320X, PKS 330X, PKS 336X.





Closed Loop Design

Designed to isolate external ambient air from internal air eliminating the risk of contaminants entering the cabinet. Compared to Filterfans® with Rainhoods; the PKS seals against gaseous substances, humidity and airborne particulates such as dust, keeping it away from sensitive components within the electrical enclosure.

Easy Installation

Compact lightweight design means that the unit can be installed by just one person.

Self Protected from Harsh

Uniquely designed to operate in NEMA 3R, 4, and 4X environments. An example of this is the location of our control electronics within our dry cool interior circuit.

Eliminates Hotspots

High CFM fan with superior air flow, ideal for eliminating hot spots.





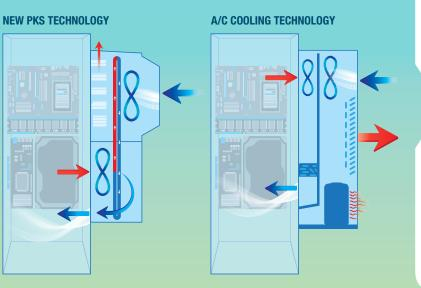


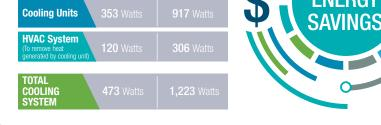
Replacing 2 A/C units with 2 PKS units is equivalent to Removing the Carbon Footprint of ONE VEHICLE!

TECHNOLOGY COMPARISON

REDUCE

FENERGY 🗶 MAINTENANCE 🕻 SPACE







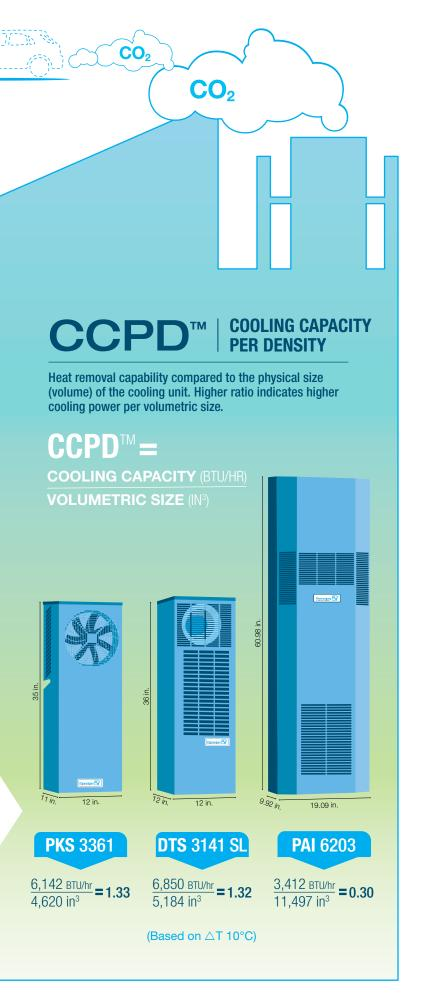
REDUCE **MAINTENANCE**

Total cost of ownership includes potential repair or replacement. The simple design of the PKS means that only the fan has the potential to be replaced.

Potential Mechanical Failure Point	Estimated Cost to Repair/Replace	Meantime Between Failure (MBTF)	A/C	Filter- fans®	PKS
Fan	\$600	60,000 hrs	Х	x	х
Compressor	\$1,400	78,000 hrs	х		
Expansion Valve	\$800		Х		
Condensate Tray	\$300		Х		
Brazed Joints	\$600		Х		
Filters	\$20	2,000- 4,000 hrs		X	

TOTAL COOLING SYSTEM POWER AUDIT

unit that consumes	s is more than just choo less energy to operate. ation. The other half is t	. This is	1 unit 10 units . 50 units .	\$10.80
amount of heat relea unit to the surroundi HVAC building system have to remove outo	ing area, which the m would then		1 wk (6 days)	1 unit \$6.48 10 units \$64.80 50 units \$324.00
Power Consumption PKS	A/C	TOTAL ENERGY		1 unit \$25.92
Cooling Units 353 Watts	917 Watts	SAVINGS		10 units \$259.20 50 units \$1,296.00
HVAC System (To remove heat generated by cooling unit) 120 Watts	306 Watts			1 unit \$311.04
TOTAL COOLING 473 Watts SYSTEM	1,223 Watts	0		10 units \$3,110.40 50 units \$15,552.00



PKS 313X (65 Watts/°C) Kinetic System Air/Air Heat Exchangers

The offer (of maria, of the obstern min min heat Exchangers											
Model Number	Part Number	Voltage 50/60 Hz	Specific Cooling Capacity		Cooling Capacity @ $\Delta T = 20^{\circ}C$	Power Consumption	Nominal Run Current	Mounting Dimensions* (Inches)			Weight (without packaging)
		(VAC)	(W/°C)	(W/°F)	(BTU/hr)	(Watts)	(Amps)	Width	Depth	Height	(lbs)
PKS 3131	12480311005	115	65	36	4,400	75	<1	12	11	35	44
Indoor Rated	12480321005	230	65	36	4,400	75	<1	12	11	35	44
(NEMA Type 12)	12480331005	400/460	65	36	4,400	75	<1	12	11	35	47
PKS 3133	12480313005	115	65	36	4,400	75	<1	12	11	35	50
Outdoor Rated	12480323005	230	65	36	4,400	75	<1	12	11	35	50
(NEMA Type 3R/4)	12480333005	400/460	65	36	4,400	75	<1	12	11	35	53
PKS 3134	12480314008	115	65	36	4,400	75	<1	12	11	35	50
Washdown (NEMA Type 4/4x)	12480324008	230	65	36	4,400	75	<1	12	11	35	50
	12480334008	400/460	65	36	4,400	75	<1	12	11	35	53

PKS 320X (100 Watts/°C) Kinetic System Air/Air Heat Exchangers

Model Number	Part Number	Voltage 50/60 Hz	Specific Cooling Capacity		Cooling Capacity @ $\Delta T = 20^{\circ}C$	Power Consumption	Nominal Run Current	Mounting Dimensions* (Inches)			Weight
		(VAC)	(W/°C)	(W/°F)	(BTU/hr)	(Watts)	(Amps)	Width	Depth	Height	(lbs)
PKS 3201	12480511005	115	100	56	6,800	75	<1	12	11	35	44
Indoor Rated	12480521005	230	100	56	6,800	75	<1	12	11	35	44
(NEMA Type 12)	12480531005	400/460	100	56	6,800	75	<1	12	11	35	47
PKS 3203	12480513005	115	100	56	6,800	75	<1	12	11	35	50
Outdoor Rated	12480523005	230	100	56	6,800	75	<1	12	11	35	50
(NEMA Type 3R/4)	12480533005	400/460	100	56	6,800	75	<1	12	11	35	53
PKS 3204	12480514008	115	100	56	6,800	75	<1	12	11	35	50
Washdown	12480524008	230	100	56	6,800	75	<1	12	11	35	50
(NEMA Type 4/4x)	12480534008	400/460	100	56	6,800	75	<1	12	11	35	53

PKS 330X (150 Watts/°C) Kinetic System Air/Air Heat Exchangers

	De this share	Voltage 50/60 Hz	Specific Cooling Capacity		Cooling Capacity @ $\Delta T = 20^{\circ}C$	Power Consumption	Nominal Run Current	Mounting Dimensions* (Inches)			Weight
Model Number	Part Number	(VAC)	(W/°C)	(W/°F)	(BTU/hr)	(Watts)	(Amps)	Width	Depth	Height	(without packaging) (Ibs)
PKS 3301	12480811005	115	150	83	10,200	353	3	12	11	35	54
Indoor Rated	12480821005	230	150	83	10,200	245	<2	12	11	35	54
(NEMA Type 12)	12480831005	400/460	150	83	10,200	245	<1	12	11	35	64
PKS 3303	12480813005	115	150	83	10,200	345	<3	12	11	35	60
Outdoor Rated	12480823005	230	150	83	10,200	245	<2	12	11	35	60
(NEMA Type 3R/4)	12480833005	400/460	150	83	10,200	245	<1	12	11	35	70
PKS 3304	12480814008	115	150	83	10,200	345	<3	12	11	35	60
Washdown (NEMA Type 4/4x)	12480824008	230	150	83	10,200	245	<2	12	11	35	60
	12480834008	400/460	150	83	10,200	245	<1	12	11	35	70

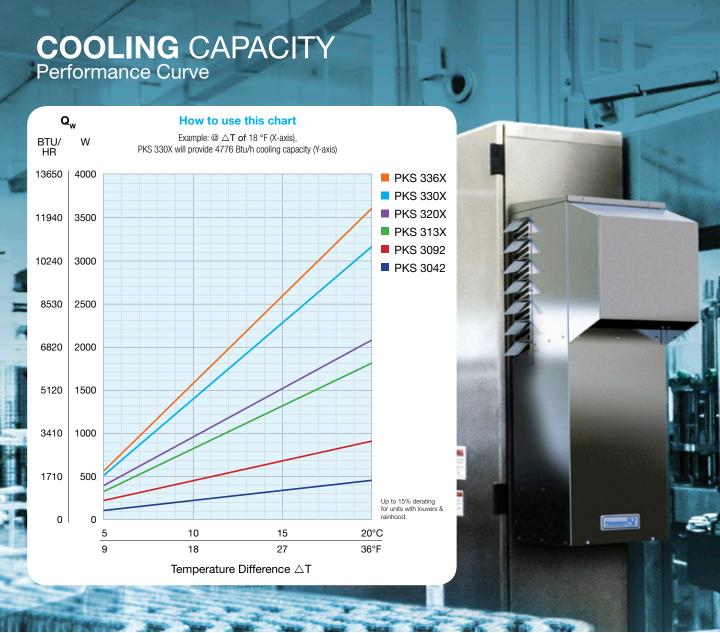
PKS 336X (180 Watts/°C) Kinetic System Air/Air Heat Exchangers

Model Number	Part Number	Voltage 50/60 Hz	Specific Cooling Capacity		Cooling Capacity @ ∆T = 20°C	Consumption	Nominal Run Current	Mounting Dimensions* (Inches)			Weight
		(VAC)	(W/°C)	(W/°F)	(BTU/hr)	(Watts)	(Amps)	Width	Depth	Height	(lbs)
PKS 3361	12480911005	115	180	100	12,200	353	<3	12	11	35	54
Indoor Rated	12480921005	230	180	100	12,200	245	<2	12	11	35	54
(NEMA Type 12)	12480931005	400/460	180	100	12,200	245	<1	12	11	35	64
PKS 3363	12480913005	115	180	100	12,200	345	<3	12	11	35	60
Outdoor Rated	12480923005	230	180	100	12,200	245	<2	12	11	35	60
(NEMA Type 3R/4)	12480933005	400/460	180	100	12,200	245	<1	12	11	35	70
PKS 3364	12480914008	115	180	100	12,200	345	<3	12	11	35	60
Washdown (NEMA Type 4/4x)	12480924008	230	180	100	12,200	245	<2	12	11	35	60
	12480934008	400/460	180	100	12,200	245	<1	12	11	35	70

PKS Mini 30X2 (22 & 45 Watts/°C) Heatsink Air/Air Heat Exchangers												
Model Number	Part Number	Voltage 60 Hz (VAC)	Specific Cooling Capacity		Cooling Capacity @ △T = 20°C	Power Consumption	Nominal Run Current	Width	Depth	Height	Weight (without packaging)	
			(W/°C)	(W/°F)	(BTU/hr)	(Watts)	(Amps)				(lbs)	
PKS 3042	12480112009	115	22	12	1,400	82	0.72	12	7.89	12	17	
PKS 3092	12480212009	115	45	25	3,000	163	1.44	12	7.89	22.75	35	
IP Rating:	ONLY availabl	ONLY available as washdown (NEMA Type 4/4X) design										

Additional Data	PKS 313X	PKS 320X	PKS 330X	PKS 336X	PKS Mini 30X2	
Ambient Temp. Range		Min: -25°C / -13	-25°C to +55°C (-13°F to +131°F)			
Control Range	20	0°C to 60°C (68°F to 14	°C (95°F)	N/A		
Design	Housing	/Cover: Indoor/Outdoor Washdown -	Mounting Plate: powder coated aluminum Cover: 316 stainless steel			

*Note the 3R/4/4x units have required louvers on the sides which add an additional 3" to the width and a rainhood on the front which adds an additional 4" to the depth.



For additional technical data, drawings and templates visit www.pfannenbergusa.com Subject to technical amendments and misprints.



22-180 W/°C



Pfannenberg's innovation has made it one of the largest globally operating manufacturers of thermal management and process cooling equipment today. Our wide product range stretches from complete system solutions for machine cooling and enclosure air conditioning to individual warning and signaling components.

We speak your language - In addition to manufacturing facilities located on three continents, Pfannenberg has developed a worldwide network of local subsidiaries and sales partners eager to meet your service needs.

Global Service We're there when you need us -Worldwide



Pfannenberg Service Centers Germany (headquarters), USA, China, UK, Italy, Brazil, France, Russia, Singapore and India

Service Support Centers Visit www.pfannenberg.com/support/service/ for a complete list. Service Agents Serving 42 countries on 5 continents

Contact Your Local Representative: