When failure is not an option: Single Redundancy Module

# SLR02

- Easy set-up of N+1 redundancies on the DIN-Rail
- · Decoupling diodes
- Ready relay contacts
- For use with 24...28V power supplies up to max. 35A



**( E** 

## **Short description**

When failures might cause cost extensive downtimes, you should design a redundant power supply by using several (N+1) identical power supplies.

The redundancy module SLR02 is designed to create an N+1 redundancy in combination with the PULS 24...28V power supplies units SL10, SL20 or SL30 or other 24...28V power supplies with an output current of up to 30A (max. 35A). One SLR02 is required for two power supply units. The module decouples the power supply outputs from each other, so that in case of failure one power supply unit cannot overload the other power

### **Decoupling part**

Voltage • nominal value • max. rated	24 V DC 35 V, short-term 45 V
$\begin{array}{l} \text{Voltage drop} \\ \text{V}_{in} \rightarrow \text{V}_{out} \end{array}$	typ. 0.5 V
Current per input  nominal value  max. rated	20-30 A 35 A
Output current • nominal value • max. rated	20-30 A 35 A

Parallel operation for increasing the power is only permissible if the total output current cannot exceed the maximum rated value of 35A (danger of overloading).

Inverse battery protection	yes	
Connection  Connector size range	via stable screw termi solid: 0.5 - 6 mm <sup>2</sup>	

Note: The GND connector on the module exclusively serves as intrinsic power supply

#### Construction / Mechanics\*

Housing dimensions and Weight

W x H x D
 Free space for ventilation
 Weight
 48 mm x 124 mm x 102 mm (+ DIN Rail) above/below 10 mm recommended left/right 10 mm recommended
 Weight

Design advantages:

 All connection blocks are easy to reach as mounted at the front panel

#### **Order information**

supply units.

A relay-changeover contact, picked up under normal conditions and dropped in case of failure, indicates the status of each connected power supply unit.

A Single Redundancy Module, the SLR01, is available to design a redundancy with one attached power supply unit and an output current of up to 40A (max. 50A). For smaller current values of 2.5A, 5A and 10A PULS also offers the SLR2, SLR5 and SLR10 power supplies with integrated redundancy modules.

### **Relay contacts**

Relay type	Changeover contact, picked-up during norma operation
<ul><li>relay picks up ("ok")</li><li>relay drops out</li></ul>	when $V_{in} < V_{low}$ or $V_{in} > V_{high}$
Upper limit V <sub>high</sub> ■ hysteresis	30 V ± 5% fix appr. 0.7 V
Lower limit V <sub>low</sub> • guaranteed range • preset • hysteresis	adjustable 1627 V 22 V ± 1% appr. 0.7 V  OK  22.0 V  picks up  4-picks up  4-drops out
Contact load	28 V DC/1 A or 120 V AC/0.5 A
<ul><li>Connection</li><li>connector size range</li></ul>	via stable screw terminals solid: 0.5 - 6 mm <sup>2</sup> flexible: 0.5-4 mm <sup>2</sup>
I EDs on the front namel	

LEDs on the front panel

for inputs  $\frac{1}{2}$  green LED, when  $\frac{1}{2}$  between  $\frac{1}{2}$  and  $\frac{1}{2}$  green LED, when  $\frac{1}{2}$  appr. 2.5...3.5 V

Note:

- All relay contacts are potential-free.
- The SLR02 includes two of these relay contacts, each per input.

#### **Further information**

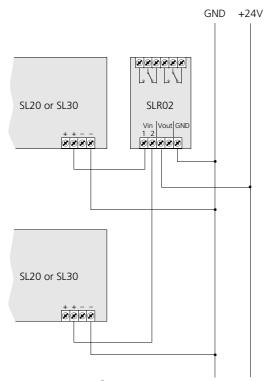
Test voltage • relay cont., V <sub>in</sub> , V <sub>out</sub> • V <sub>in</sub> , V <sub>out</sub> / housing	500 V AC 500 V AC
Ambient temperature range T <sub>amb</sub>	Operation: -10°C+70°C Storage: -25°C+85°C
Efficiency	> 97 %

\*For further information see data sheets "The SilverLine", "SilverLine Family Branches"  $\,$ 

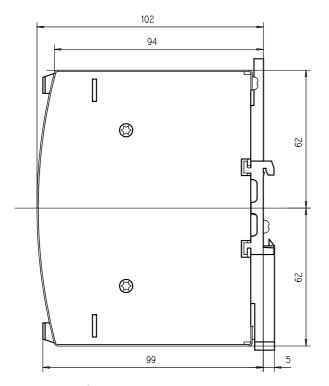
Description
Single Redundancy Module
(Screw mounting set, two needed per unit)

slr02e / 040204 1/2

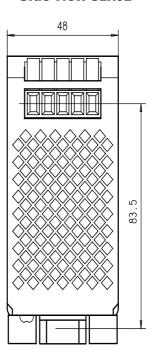
# **Power wiring SLR02**



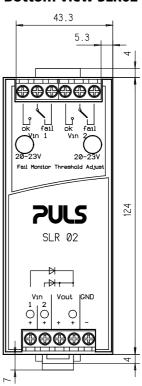
#### Front view SLR02



#### **Side view SLR02**



#### **Bottom view SLR02**



Further information, especially about EMC, Connections, Safety, Approvals, Mechanics and Mounting, see page 2 of "The SilverLine" data sheet.

Unless otherwise stated, specifications are valid for AC 230V input voltage, +25°C ambient temperature, and 5 min. run-in time. They are subject to change without prior notice.