

TAC

Maintenance Parts

Printed in U.S.A. F-26033-2

MAINTENANCE PARTS

SECTION INDEX

The following index contains two columns of part numbers. Locate the part number requiring maintenance in the first column. The second indicates the current kit or assembly part number which should be used to maintain those items requiring maintenance.

| Part Number Requiring Maintenance | Part Number Containing Required Maintenance Parts | Description | Page |
|-----------------------------------------|------------------------------------------------------------|----------------------------------------------------------------------------|------------|
| AD-8802-101 | AD-8802-101 | Econostat Heating Controls, Electronic | 447 |
| AD-8802-102 | AD-8802-102 | Econostat Heating Controls, Electronic | 447 |
| AD8969-203 | AD-8969-203 | Resistor Kit | |
| AE-629 | AE-629 | Cabinet, Control | |
| AE-630 | AE-630 | Cabinet, Control | |
| AE-631 | AE-631 | Cabinet, Control | |
| AE-632 | AE-632 | Cabinet, Control | |
| AE-622-501 | AE-622-501 | Cabinet Control | 448 |
| AE-662-502 | AE-662-502 | Cabinet, Control | 448 |
| AE-662-503 | AE-662-503 | Cabinet, Control | 448 |
| AL-99 | AL-99 | Valve, Solenoid Air | 448 |
| AL-100 | AL-100 | Valve, Solenoid Air | 448 |
| AL-109 | AL-109 | Valve, Solenoid Air | 448 |
| AL-110 | AL-110 | Valve, Solenoid Air | 448 |
| AL-120 | AL-120 | Valve, Solenoid Air | 448 |
| AL-125 | AL-125 | Valve, Solenoid Air | |
| AL-130 | AL-130 | Valve, Solenoid Air | |
| AL-140 | AL-140 | Valve, Solenoid Air | |
| AL-161-4 | AL-161-4 | Valve, Three-Way Air Switching | |
| AL-170 | AL-170 | Valve, Solenoid Áir | |
| AL-171 | AL-171 | Valve, Solenoid Air | |
| AL-180 | AL-180 | Valve, Solenoid Air | |
| AL-181 | AL-181 | Valve, Solenoid Air | |
| AL-182 | AL-182 | Valve, Solenoid Air | 448 |
| AL-183 | AL-183 | Valve, Solenoid Air | |
| AL-185 | AL-185 | Valve, Solenoid Air | |
| AM-363 | AM-363 | Gasket, Weather Resistant | |
| AM-602 | AM-602 | Linkage Adapter, Hydraulic Actuator | |
| AM-603 | AM-603 | Linkage Adapter, Hydraulic Actuator | 449 |
| AV-21 | AV-21 | Linkage, Electric Gear Train Actuator | 450 |
| AV-27 | AV-27 | Linkage, Electric Gear Train Actuator | |
| AV-29 | AV-29 | Linkage, Electric Gear Train Actuator | |
| AV-30 | AV-30 | Linkage, Electric Gear Train Actuator | |
| AV-91 | AV-91 | Linkage, Electric Gear Train Actuator | |
| AV-92 | AV-92 | Linkage, Electric Gear Train Actuator | |
| AV-93 | AV-93 | Linkage, Electric Gear Train Actuator | 450 |
| AV-94 | AV-94 | Linkage, Electric Gear Train Actuator | |
| AV-300 | AV-300 | Linkage, Electric Gear Train Actuator | 450 |
| AV-329 | AV-329 | Linkage, Electric Gear Train Actuator | 450 |
| AV-330 | AV-329 AV-330 | Linkage, Electric Gear Train Actuator | |
| AV-352 | AV-352 | Linkage, Electric Gear Train Actuator | |
| AV-390 | AV-392 AV-390 | Linkage, Electric Gear Train Actuator | |
| AV-390 AV-391 | AV-390 AV-391 | Linkage, Electric Gear Train Actuator | |
| AV-391 AV-392 | AV-391 AV-392 | Linkage, Electric Gear Train Actuator | 450 450 |
| AV-392 AV-393 | AV-392 AV-393 | Linkage, Electric Gear Train Actuator | |
| AV-393 AV-394 | AV-393 AV-394 | Linkage, Electric Gear Train Actuator | |
| AV-394 AV-395 | | Linkage, Electric Gear Train ActuatorLinkage, Electric Gear Train Actuator | |
| | AV-395 | Linkage, Electric Gear Train ActuatorLinkage, Electric Gear Train Actuator | |
| AV-396 | AV-396 AV-400 | Linkage, Electric Gear Train Actuator | 450 450 |
| | | | |

The following index contains two columns of part numbers. Locate the part number requiring maintenance in the first column. The second indicates the current kit or assembly part number which should be used to maintain those items requiring maintenance.

| Part Number Requiring Maintenance | Part Number Containing Required Maintenance Parts | Description | Page |
|-----------------------------------------|------------------------------------------------------------|------------------------------------------------|------|
| AV-401 | AV-401 | Linkage, Pneumatic Actuator Valve | 450 |
| AV-420 | AV-420 | Linkage, Pneumatic Actuator Valve | 451 |
| AV-430-0-0-1 | AV-430-0-0-1 | Linkage, Pneu, & Hydraulic Actuator Valve | 451 |
| AV-600 | AV-600 | Linkage, Round Hydraulic Actuator Valve | 451 |
| AV-601 | AV-601 | Linkage, Round Hydraulic Actuator Valve | 451 |
| AV-650 | AV-650 | Linkage, Electric Gear Train Actuator | |
| CP-8161-333 | CP-8161-333 | Controller, Six-Stage Electronic Programmable | |
| CYBC-372 | VB-202 Series | Valves, Two-Way | 490 |
| CYBC-374 | VB-202 Series | Valves, Two-Way | 490 |
| CYBC-375 | VB-202 Series | Valves, Two-Way | 490 |
| CYBC-406 | VB-202Series | Valves, Two-Way | 490 |
| CYBC-408 | VB-202Series | Valves, Two-Way | 490 |
| CYBC-409 | VB-202Series | Valves, Two-Way | |
| DYBB-121 | VB-804 Series | Valves, Mixing 1/2" thru 6" Bodies | |
| DYBB-123 | VB-804 Series | Valves, Mixing 1/2" thru 6" Bodies | |
| DYBB-140 | VB-804 Series | Valves, Mixing 1/2" thru 6" Bodies | |
| DYBB-142 | VB-804 Series | Valves, Mixing 1/2" thru 6" Bodies | |
| DYBB-208 | VB-131-1-4-X | Valves, Inverted Flared | |
| DYBB-209 | VB-131-1-4-X | Valves, Inverted Flared | |
| DYBB-268 | VB-131-1-4-X | Valves, Inverted Flared | |
| DYBB-275 | VB-252 Series | Valves, Two-Way N.C. 3/4" thru 4" | |
| DYBB-282 | VB-131-1-4-X | Valves, Inverted Flared | |
| DYBB-293 | VB-334 Series | Valves, SAE Flared Sequencing | |
| DYBB-294 | VB-324 Series | Valves, SAE Flared Mixing | |
| DYBB-295 | VB-324 Series | Valves, SAE Flared Mixing | |
| DYBB-296 | VB-334 Series | Valves, SAE Flared Sequencing | |
| DYBB-297 | VB-324 Series | Valves, SAE Flared Mixing | |
| DYBB-298 | VB-324 Series | Valves, SAE Flared Mixing | |
| DYBB-299 | VB-324 Series | Valves, SAE Flared Mixing | |
| DYBB-300 | VB-324 Series | Valves, SAE Flared Mixing | |
| DYBB-301 | VB-324 Series | Valves, SAE Flared Mixing | |
| DYBB-302 | VB-314 Series | Valves, Globe Screwed Mixing | |
| DYBB-303 | VB-314 Series | Valves, Globe Screwed Mixing | |
| DYBB-304 | VB-354 Series VB-354 Series | Valves, Inverted Flared Mixing | |
| DYBB-305 | | Valves, Inverted Flared Mixing | |
| DYBB-306 | VB-131-2-3 | Valves, Inverted FlaredValves, Inverted Flared | 409 |
| DY8B-307 DY8B-308 | VB-131-2-3 | Valves, Inverted Flared | |
| DYBB-308 | VB-131-1-3 VB-131-1-3 | Valves, Inverted Flared | |
| DYBB-310 | VB-131-2-4 | Valves, Inverted Flared | |
| DYBB-310 | VB-131-2-4 | Valves, Inverted Flared | |
| DYBB-313 | VB-151-2-4 VB-354 Series | Valves, Inverted Flared Mixing | |
| DYBB-313 | VB-354 Series | Valves, Inverted Flared Mixing | |
| DYBB-314 | VB-354 Series | Valves, Inverted Flared Mixing | |
| DYBB-315 | VB-334 Series VB-314 Series | Valves, Globe Screwed Mixing | |
| DYBB-316 DYBB-317 | VB-314 Series | Valves, Globe Screwed Mixing | |
| DYBB-317 DYBB-318 | VB-314 Series | Valves, Globe Screwed Mixing | |
| H18 | H18 | Cover, Humidistat Replacement | |
| H53 | H53 | Cover, Humidity Transmitter Replacement | |
| M556 Series | M556 Series | Actuator, Pneumatic Damper | |
| M573 Series | M573 Series | Actuator, Pneumatic Damper | |

The following index contains two columns of part numbers. Locate the part number requiring maintenance in the first column. The second indicates the current kit or assembly part number which should b used to maintain those items requiring maintenance.

| Part Number Requiring Maintenance | Part Number Containing Required Maintenance Parts | Description | Page |
|-----------------------------------------|------------------------------------------------------------|-----------------------------------------------------|------|
| M574 Series | M574 Series | Actuator, Pneumatic Damper | |
| M693 Series | M693 Series | Actuator, Pneumatic Damper | |
| MA-305 | MA-305 | Actuator, Two-Position Oil Submerged | |
| MA-305-0-0-1 | MA-305-0-0-1 | Actuator, Two-Position Oil Submerged | |
| MA-305-0-0-2 | MA-305-0-0-2 | Actuator, Two-Position Oil Submerged | |
| MA-308 | MA-308 | Actuator, Two-Position Oil Submerged | |
| MA-308-0-0-1 | MA-308-0-0-1 | Actuator, Two-Position Oil Submerged | |
| MA-308-0-0-2 | MA-308-0-0-2 | Actuator, Two-Position Oil Submerged | |
| MA-318 | MA-318 | Actuator, Two-Position Oil Submerged | |
| MA-318-0-0-2 | MA-318-0-0-2 | Actuator, Two-Position Oil Submerged | |
| MA-405 | MA-405 | Actuator, Two-Position Oil Submerged | |
| MA-405-0-0-1 | MA-405-0-0-1 | Actuator, Two-Position Oil Submerged | |
| MA-405-0-0-2 | MA-405-0-0-2 | Actuator, Two-Position Oil Submerged | |
| MA-406 | MA-406 | Actuator, Two-Position Oil Submerged | |
| MA-406-0-0-1 | MA-406-0-0-1 | Actuator, Two-Position Oil Submerged | |
| MA-406-0-0-2 | MA-406-0-0-2 MA-407 | Actuator, Two-Position Oil Submerged | |
| MA-407 | ма-407 МА-407-0-0-1 | Actuator, Two-Position Oil Submerged | |
| MA-407-0-0-1 | MA-407-0-0-1 MA-407-0-0-2 | Actuator, Two-Position Oil Submerged | |
| MA-407-0-0-2 | MA-407-0-0-2 MA-408 | Actuator, Two-Position Oil Submerged | |
| MA-408 MA-408-0-0-2 | MA-408-0-0-2 | Actuator, Two-Position Oil Submerged | |
| MA-409 | MA-409 MA-409 | Actuator, Two-Position Oil Submerged | |
| MA-409-0-0-2 | MA-409-0-0-2 | Actuator, Two-Position Oil Submerged | |
| MA-418 | MA-418 | Actuator, Two-Position Oil Submerged | |
| MA-418-0-0-2 | MA-418-0-0-2 | Actuator, Two-Position Oil Submerged | |
| MA-419 | MA-419 | Actuator, Two-Position Oil Submerged | |
| MA-419-0-0-2 | MA-419-0-0-2 | Actuator, Two-Position Oil Submerged | |
| MA-5210 Series | MA-5210 Series | Actuator, Two-Position | |
| MA-5330 Series | MA-5330 Series | Actuator, Two-Position | |
| MA-12323-102 | MA-12323-102 | Wiring Harness | 456 |
| MC-300 Series | MC-300 Series | Actuator, Three-Wire Two-Position | |
| MC-400 Series | MC-400 Series | Actuator, Three-Wire Two-Position | 456 |
| MC-4000 Series | MC-4000 Series | Actuator, Three-Wire Two-Position | |
| MC-9610 | MC-9610 | Actuator, High Torque Oil Submerged | |
| MC-9810 | MC-9810 | Actuator, High Torque Oil Submerged | |
| ME-12323-102 | ME-12323-102 | Wiring Harness | |
| MK-2400 | MK-2400 | Actuator, Pneumatic Damper | |
| MK-2410 | MK-2410 | Actuator, Pneumatic Damper | |
| MK-2420 | MK-2420 | Actuator, Pneumatic Damper | |
| MK-2690 | MK-2690 | Actuator, Pneumatic Valve | |
| MK-3100 Series | MK-3100 Series | Actuator, Pneumatic Damper | |
| MK-3200 Series | MK-3200 Series | Actuator, Pneumatic Damper | |
| MK-3300 Series | MK-3300 Series | Actuator, Pneumatic Damper | |
| MK-3800 Series | MK-3800 Series | Actuator, Pneumatic Damper | |
| MK-4400 Series | MK-4400 Series | Actuator, Pneumatic Damper | |
| MK-4600 Series | MK-4600 Series | Actuator, Pneumatic Valve | |
| MK-4700 Series | MK-4700 Series | Actuator, Pneumatic Valve | |
| MK-4800 Series | MK-4800 Series | Actuator, Pneumatic Valve | |
| MK-6000 Series | MK-6000 Series | Actuator, Pneumatic Valve | |
| MK-7000 Series | MK-7000 Series | Actuator, Pneumatic DamperActuator, Pneumatic Valve | |
| MK-8800 Series | MK-8800 Series | Actuator, Friedmatic valve, | 402 |

The following index contains two columns of part numbers. Locate the part number requiring maintenance in the first column. The second indicates the current kit or assembly part number which should be used to maintain those items requiring maintenance.

| Part Number Con | Part Number taining Required Maintenance Parts | Description | Page |
|-------------------|---------------------------------------------------------|----------------------------------------------|------|
| MK-8900 Series | MK-8900 Series | Actuator, Pneumatic Valve | 462 |
| MP-300 Series | MP-300 Series | Actuator, Proportional Electric | 463 |
| MP-400 Series | MP-400 Series | Actuator, Proportional Electric | 463 |
| MP-500 | MP-500 | Actuator, Proportional Hydraulic for Dampers | |
| MP-2XXX-0-0-1 | MP-2XXX-0-0-1 | Actuator, Electric | |
| MP-2XXX-0-2-1 | MP-2XXX-0-2-1 | Actuator, Electric | 465 |
| MP-2XXX-500-0-1 | MP-2XXX-500-0-1 | Actuator, Electric | 465 |
| MP-2XXX-500-2-1 | MP-2XXX-500-2-1 | Actuator, Electric | |
| MP-2XXX-60X-0-1 | MP-2XXX-60X-0-1 | Actuator, Electric | 465 |
| MP-4000 Series | MP-4000 Series | Actuator, Reversible Electric | 463 |
| MP-5210 Series | MP-5210 Series | Actuator, Proportional | 456 |
| MP-5230 Series | MP-5230 Series | Actuator, Proportional | 456 |
| MP-5410 Series | MP-5410 Series | Actuator, Proportional | 456 |
| MP-5430 Series | MP-5430 Series | Actuator, Proportional | |
| MP-9700 | MP-9700 | Actuator, High Torque Oil Submerged | |
| MP-9710 | MP-9710 | Actuator, High Torque Oil Submerged | 457 |
| MP-9713 | MP-9713 | Actuator, High Torque Oil Submerged | 457 |
| MP-9730 | MP-9730 | Actuator, High Torque Oil Submerged | 457 |
| MP-9750 | MP-9750 | Actuator, High Torque Oil Submerged | 457 |
| MP-9810 | MP-9810 | Actuator, High Torque Oil Submerged | 457 |
| MP-9830 | MP-9830 | Actuator, High Torque Oil Submerged | 457 |
| MPR-5XXX Series | MPR-5XXX Series | Actuator, Proportional | 456 |
| MU-477-XXX | MU-477-XXX | Actuator, Proportional Combination | 466 |
| MU-478-XXX | MU-478-XXX | Actuator, Proportional Combination | 466 |
| MU-479-XXX | MU-479-XXX | Actuator, Proportional Combination | 466 |
| MU-500 | MU-500 | Actuator, Electronic Unit Ventilator Valve | |
| MU-2270 | MU-2270 | Actuator, Damper Proportional Electronic | |
| MU-2271 | MU-2271 | Actuator, Damper Proportional Electronic | |
| MU-2273 | MU-2273 | Actuator, Damper Proportional Electronic | |
| MU-5000 | MU-5000 | Actuator, Rectangular Hydraulic | |
| MU-21302 | MU-21302 | Actuator, Combination Prop. Temperature | |
| MU-4080X-208-6-XX | MU-4080X-208-6-XX | Actuator, Electronic Unit Ventilator | |
| MU-46104 | MU-46104 | Actuator, Combination Prop. Temperature | |
| MU-46105 | MU-46105 | Actuator, Combination Prop. Temperature | |
| MU-47102 | MU-47102 | Actuator, Combination Prop. Temperature | |
| MU-47302 | MU-47302 | Actuator, Combination Prop. Temperature | |
| MU-47312 | MU-47312 | Actuator, Combination Prop. Temperature | 468 |
| MU-4770X-000-6-XX | MU-4770X-000-6-XX | Actuator, Electronic Unit Ventilator | |
| MU-4770X-213-6-XX | MU-4770X-213-6-XX | Actuator, Electronic Unit Ventilator | |
| | MU-477XX-XXX-3-XX | Actuator, Proportional Combination | |
| | MU-477XX-XXX-4-XX | Actuator, Proportional Combination | |
| MU-4790X-XXX-6-XX | | Actuator, Electronic Unit Ventilator | |
| | MU-479XX-XXX-3-XX | Actuator, Proportional Combination | |
| | MU-479XX-XXX-4-XX | Actuator, Proportional Combination | |
| | MU-4X8XX-XXX-3-XX | Actuator, Proportional Combination | 466 |
| | MU-4X8XX-XXX-4-XX | Actuator, Proportional Combination | 456 |
| MU-48102 | MU-48102 | Actuator, Combination Prop. Temperature | |
| MU-48103 | MU-48103 | Actuator, Combination Prop. Temperature | |
| MU-48104 | MU-48104 | Actuator, Combination Prop. Temperature | |
| MU-48105 | MU-48105 | Actuator, Combination Prop. Temperature | |
| MU-48302 | MU-48302 | Actuator, Combination Prop. Temperature | 468 |

The following index contains two columns of part numbers. Locate the part number requiring maintenance in the first column. The second indicates the current kit or assembly part number which should b used to maintain those items requiring maintenance.

| Part Number Requiring Maintenance | Part Number Containing Required Maintenance Parts | Description | Page |
|-----------------------------------------|------------------------------------------------------------|-------------------------------------------------------------------------------------|-------|
| MUP-48101 | MUP-48101 | Actuator, Combination Pressure Control | 470 |
| MUP-48102 | MUP-48102 | Actuator, Combination Pressure Control | |
| MUP-48103 | MUP-48103 | Actuator, Combination Pressure Control | |
| MUP-48104 | MUP-48104 | Actuator, Combination Pressure Control | |
| MUP-48105 | MUP-48105 | Actuator, Combination Pressure Control | |
| MUP-48106 | MUP-48106 | Actuator, Combination Pressure Control | |
| MUP-48202 | MUP-48202 | Actuator, Combination Pressure Control | |
| MUP-48203 | MUP-48203 | Actuator, Combination Pressure Control | |
| MUP-48204 | MUP-48204 | Actuator, Combination Pressure Control | |
| OYBB-109 | VB-202 Series | Valves, Two-Way | |
| OYBB-110 | VB-202 Series | Valves, Two-Way | |
| OYBB-113 | VB-212 Series | Valves, Two-Way S/S Trim | |
| OYBB-114 | VB-212 Series | Valves, Two-Way S/S Trim | |
| OYBB-115 | VB-202 Series | Valves, Two-WayValves, Two-Way | |
| OYBB-116 | VB-202 Series | Valves, Two-Way S/S Trim | |
| OYBB-119 | VB-212 Series | Valves, Two-Way S/S Trim | |
| OYBB-120 | VB-212 Series OYBB-233 Series | Valves, N.C. Globe Screwed | |
| OYBB-223 OYBB-242 | OYBB-233 Series | Valves, N.C. Globe Screwed | |
| OYBB-257 | OYBB-233 Series | Valves, N.C. Globe Screwed | |
| OYBB-258 | OYBB-233 Series | Valves, N.C. Globe Screwed | 472 |
| OYBB-259 | OYBB-233 Series | Valves, N.C. Globe Screwed | |
| OYBB-276 | VB-260-0-1-X | Valves, N.O. Screwed End Two-Way S/S Trim | |
| OYBB-309 | VB-262-1-X | Valves, N.O. Screwed End Two-Way S/S Trim | |
| R527 Series | R527 Series | Relay, E-P Diverting | |
| RKS-1001 | RKS-1001 | Receiver-Controller, Pneumatic | 473 |
| RKS-2001 | RKS-2001 | Receiver-Controller, Pneumatic | 473 |
| RKS-3002 | RKS-3002 | Receiver-Controller, Pneumatic | |
| RKS-4002 | RKS-4002 | Receiver-Controller, Pneumatic | 473 |
| RKS-5001-0-1 | RKS-5001-0-1 | Receiver-Controller, Pneumatic | 474 |
| RKSR-4000 | RKSR-4000 | Receiver-Controller, Pneumatic | 473 |
| S510 | S510 | Selector Switch, Pneumatic | 475 |
| S511 | S511 | Selector Switch, Pneumatic | |
| S520 | S520 | Selector Switch, Pneumatic | |
| S530 | S530 | Selector Switch, Pneumatic | |
| S540 | \$540 | Selector Switch, Pneumatic | |
| SP-4 | SP-4 | Program Switch, Less Actuator and Linkage | |
| SP-6 | SP-6 | Program Switch, Less Actuator and Linkage | 475 |
| SP-10 | SP-10 | Program Switch, Less Actuator and Linkage | 475 |
| SP-20 | SP-20 | Program Switch, Less Actuator and Linkage Program Switch, Less Actuator and Linkage | |
| SP-30 | SP-30 | Program Switch, Less Actuator and Linkage | |
| SP-40 | SP-40 | Program Switch Assembly, Electric Actuated | 475 |
| SP-10000 Series | | Program Switch Assembly, Hydraulic Actuated | . 475 |
| SP-20000 Series SP-30000 Series | | Program Switch Assembly, Pneumatic Actuated | 475 |
| SP-40000 Series | | Program Switch Assembly, Hydraulic Actuated | 475 |
| T1X | T1X | Thermostat | |
| T2X | T1X | Thermostat | |
| T3X | T1X | Thermostat | |
| T460 | T460 | Unit Temperature Controller | |
| T461 | T461 | Unit Temperature Controller | |
| | | • | |

The following index contains two columns of part numbers. Locate the part number requiring maintenance in the first column. The second indicates the current kit or assembly part number which should be used to maintain those items requiring maintenance.

| Part Number Requiring Maintenance | Part Number Containing Required Maintenance Parts | Description | Page |
|-----------------------------------------|------------------------------------------------------------|---------------------------------------------|------|
| T462 | T462 | Unit Temperature Controller | 476 |
| T463 | T463 | Unit Temperature Controller | 476 |
| TA-101 | TA-101 | Contact Covers | 476 |
| TA-1101 | TA-1101 | Contact Covers | 476 |
| TC-1XX | TC-1XX | Contact Covers | 476 |
| TC-115X | TC-115X | Contact Covers | 476 |
| TC-116X | TC-116X | Contact Covers | 476 |
| TK-100X | TK-100X | Thermostat, Pneumatic Room | 477 |
| TK-1X7X | TK-1X7X | Thermostat, Submaster Room | 478 |
| TK-110X | TK-110X | Thermostat, Pneumatic Room | 477 |
| TK-12X1 | TK-12X1 | Thermostat, Pneumatic Room | 477 |
| TK-13XX | TK-13XX | Thermostat, Pneumatic Room | 497 |
| TK-16XX | TK-16XX | Thermostat, Pneumatic Room | |
| TK-17XX | TK-17XX | Thermostat, Pneumatic Dual Setpoint Room | 480 |
| TK-18XX | TK-18XX | Thermostat, Pneumatic Zero Energy Band Room | |
| TK-2XXX | TK-2XXX | Thermostat, Pneumatic Bulb | |
| TK-3XXX | TK-3XXX | Thermostat, Pneumatic Bulb | 483 |
| TK-4XXX | TK-4XXX | Thermostat, Pneumatic Bulb | 483 |
| TK-6024 | TK-6024 | Thermostat, Pneumatic Bulb | 484 |
| TK-6124 | TK-6124 | Thermostat, Pneumatic Bulb | 484 |
| TK-8024 | TK-8024 | Thermostat, Pneumatic Bulb | |
| TK-8124 | TK-8124 | Thermostat, Pneumatic Bulb | 484 |
| TK-9X01-0-0-1 | TK-9X01-0-0-1 | Thermostat, Pneumatic Room, Mullion | |
| TK-1XXXX | TK-1XXXX | Thermostat Covers | 487 |
| TK-5XXXX | TK-5XXXX | Thermostat Covers | |
| TKR-1001 | TKR-1001 | Thermostat, Pneumatic Room | |
| TKR-1101 | TKR-1101 | Thermostat, Pneumatic Room | 477 |
| TP-1XX | TP-1XX | Contact Covers | 476 |
| TP-10XX | TP-10XX | Contact Covers | |
| TP-101XX | TP-101XX | Contact Covers | 476 |
| TPC-1XXXX | TPC-1XXXX | Contact Covers | |
| VA-11 | VB-111 Series | Valves, Union End | |
| VA-12 | VB-121 Series | Valves, SAE Flared | |
| VA-20 | VB-202Series | Valves, Two-Way | |
| VA-100 | VB-804 Series | Valves, Mixing 1/2" thru 6" Bodies | |
| VA-101 | VB-314 Series | Valves, Globe Screwed Mixing | |
| VA-1100 | VB-111 Series | Valves, Union End | |
| VA-1102 | VB-111 Series | Valves, Union End | |
| VA-1112 | VB-111 Series | Valves, Union End | |
| VA-1203 | VA-1203 | Valve, Electric Zone | |
| VA-1210 | VB-121 Series | Valves, SAE Flared | |
| VA-1212 | VB-121 Series | Valves, SAE Flared | |
| VA-1300 | VB-131 Series | Valves, Inverted Flared | |
| VA-1302 | VB-131 Series | Valves, Inverted Flared | |
| VA-1312 | VB-131 Series | Valves, inverted Flared | |
| VA-1403 | VA-1403 | Valve, Electric Zone | |
| VA-1512 | VB-151 Series | Valves, N.C. Globe Screwed | |
| VA-2001 | VB-202 Series | Valves, Two-Way | |
| VA-2021 | VB-202 Series | Valves, Two-Way | |
| VA-2101 | VB-212 Series | Valves, Two-Way S/S Trim | |
| VA-2121 | VB-212 Series | Valves, Two-Way S/S Trim | 491 |

The following index contains two columns of part numbers. Locate the part number requiring maintenance in the first column. The second indicates the current kit or assembly part number which should b used to maintain those items requiring maintenance.

| Part Number | Part Number Containing Required | | |
|----------------------------------|------------------------------------|---------------------------------------------|---------|
| Requiring Maintenance | Maintenance Parts | Description | Page |
| VA-2402 | OYBB-233 Series | Valves, N.C. Globe Screwed | 472 |
| VA-3041 | VB-804 Series | Valves, Mixing 1/2" thru 6" Bodies | 495 |
| VA-3140 | VB-314 Series | Valves, Globe Screwed Mixing | 493 |
| VA-3142 | VB-314 Series | Valves, Globe Screwed Mixing | 493 |
| VA-3203 | VA-3203 | Valve, Electric Zone | 488 |
| VA-3240 | VB-324 Series | Valves, SAE Flared Mixing | 493 |
| VA-3242 | VB-324 Series | Valves, SAE Flared Mixing | 493 |
| VA-3403 | VA-3403 | Valve, Electric Zone | 488 |
| VA-3500 | VB-354 Series | Valves, Inverted Flared Mixing | 494 |
| VA-3502 | VB-354 Series | Valves, Inverted Flared Mixing | 494 |
| VA-3542 | VB-354 Series | Valves, Inverted Flared Mixing | 494 |
| VA-8041 | VB-804 Series | Valves, Mixing 1/2" thru 6" Bodies | 495 |
| VA-8171 | VB-817-0-X-X | Valves, 1/2" thru 2" Screwed End Diverting | 496 |
| VA-9211 | VB-9211 Series | Valves, N.O. Union End | 497 |
| VA-9212 | VB-9212 Series | Valves, N.O. Flared End | 497 |
| VA-9213 | VB-9213 Series | Valves, N.O. Screwed or Flanged End | 498-499 |
| VA-9214 | VB-9214 | Valves, N.O. Union Sweat End | 500 |
| VA-9221 | VB-9221 Series | Valves, N.C. Union End | 501 |
| VA-9222 | VB-9222 Series | Valves, N.C. Flared End | 501 |
| VA-9223 | VB-9223 Series | Valves, N.C. Screwed or Flanged End | 502-503 |
| VA-9224 | VB-9224 | Valves, N.C. Union Sweat End | 504 |
| VA-9253 | VB-9253 Series | Valves, N.O. Screwed End Two-Way S/S Trim | 505 |
| VA-9263 | VB-9263 Series | Valves, N.C. Screwed End Two-Way S/S Trim | |
| VA-9273 | VB-9273 Series | Valves, N.O. Screwed End Two-Way S/S Trim | 507 |
| VA-9283 | VB-9283 Series | Valves, N.C. Screwed End Two-Way S/S Trim | 508 |
| VA-9312 | VB-9312 Series | Valves, Flared End Mixing | 509 |
| VA-9313 | VB-9313 Series | Valves, Screwed or Flanged End Mixing | 509-510 |
| VA-9314 | VB-9314 | Valves, Mixing 1/2" thru 2" Union Sweat End | |
| VA-9323 | VB-9323 Series | Valves, Screwed or Flanged End Diverting | |
| VB-111 Series | VB-111 Series | Valves, Union End | |
| VB-121 Series | VB-121 Series | Valves, SAE Flared | 405 |
| VB-131 Series | VB-131 Series | Valves, Inverted Flared | 490 |
| VB-151 Series | VB-151 Series | Valves, Two-Way | 490 |
| VB-202 Series | VB-202 Series | Valves, Two-Way S/S Trim | 491 |
| VB-212 Series | VB-212 Series | Valves, Two-Way N.C. 3/4" thru 4" | 491 |
| VB-252 Series | VB-252 Series | Valves, N.O. Screwed End Two-Way S/S Trim | 492 |
| VB-260-0-1-X | VB-260-0-1-X | Valves, N.O. Screwed End Two-Way 5/5 Trim | 492 |
| VB-262-0-1-X | VB-262-0-1-X | Valves, Globe Screwed Mixing | 493 |
| VB-314 Series | VB-314 Series | Valves, SAE Flared Mixing | 493 |
| VB-324 Series | VB-324 Series VB-334 Series | Valves, SAE Flared Sequencing | 494 |
| VB-334 Series | VB-354 Series | Valves, Inverted Flared Mixing | 494 |
| VB-354 Series | | Valves, Mixing 1/2" thru 6" Bodies | 495 |
| VB-804 Series | VB-804 Series VB-817-0-X-X | Valves, 1/2" thru 2" Screwed End Diverting | 496 |
| VB-817-0-X-X | VB-917-0-X-X VB-9211 Series | Valves, N.O. Union End | 497 |
| VB-9211 Series | | Valves, N.O. Flared End | 497 |
| VB-9212 Series | | Valves, N.O. 1/2" thru 2" Screwed End | 498 |
| VB-9213 Series | AD-AS 19 Selles | Valves, N.O. 1/2 till u.2 Screwed End | 499 |
| VB-9213 Series | | Valves, Mixing 1/2" thru 2" Union Sweat End | 500 |
| VB-9214 Series VB-9221 Series | | Valves, N.C. Union End | 501 |
| VB-9221 Series VB-9222 Series | | Valves, N.C. Flared End | |
| VD-3ZZZ Selles | A D-2555 Octob | ENDANGE LEIGHT I DOLLAN WITHOUT HISTORY | |

The following index contains two columns of part numbers. Locate the part number requiring maintenance in the first column. The second indicates the current kit or assembly part number which should be used to maintain those items requiring maintenance.

| Part Number Co Requiring Maintenance | Part Number ontaining Required Maintenance Parts | Description | Page |
|--------------------------------------------|-----------------------------------------------------------|---------------------------------------------------------------------------------|------|
| VB-9223 Series | VB-9223 Series | Valves, N.C. 1/2" thru 2" Screwed End | 502 |
| VB-9223 Series | VB-9223 Series | Valves, N.C. 2-1/2" thru 6" Flanged End | 503 |
| VB-9224 Series | VB-9224 Series | Valves, Mixing 1/2" thru 2" Union Sweat End | 504 |
| VB-9253 Series | VB-9253 Series | Valves, N.O. Screwed End Two-Way S/S Trim | |
| VB-9263 Series | VB-9263 Series | Valves, N.C. Screwed End Two-Way S/S Trim | 506 |
| VB-9273 Series | VB-9273 Series | Valves, N.O. Screwed End Two-Way S/S Trim | 507 |
| VB-9283 Series | VB-9283 Series | Valves, N.C. Screwed End , Two-Way S/S Trim | 508 |
| VB-9312 Series | VB-9312 Series | Valves, Flared End Mixing | 509 |
| VB-9313 Series | VB-9313 Series | Valves, 1/2" thru 2" Screwed End Mixing | 509 |
| VB-9313 Series | VB-9313 Series | Valves, 2-1/2" thru 6" Flanged End Mixing | 510 |
| VB-9314 Series | VB-9314 Series | Valves, Mixing 1/2" thru 2" Union Sweat End | 511 |
| VB-9323 Series | VB-9323 Series | Valves, Screwed End Diverting | |
| | s VB-9323-0-5-X Series | Valves, Diverting 2-1/2" thru 6" Globe Flanged | |
| VB-9332 Series | VB-9332 Series | Valves, Flared End Sequencing | |
| VC-20 Series | VB-202 Series | Valves, Two-Way | |
| VC-21 Series | VB-212 Series | Valves, Two-Way S/S Trim | |
| VC-100 | VB-804 Series | Valves, Mixing 1/2" thru 6" Bodies | 495 |
| VC-2004 | VB-202 Series | Valves, Two-Way | |
| VC-2005 | VB-202Series | Valves, Two-Way | |
| VC-2006 | VB-202 Series | Valves, Two-Way | |
| VC-2007 | VB-202Series | Valves, Two-Way | |
| VC-2024 | VB-202 Series | Valves, Two-Way | |
| VC-2104 | VB-212 Series | Valves, Two-Way S/S Trim | |
| VC-2106 | VB-212 Series | Valves, Two-Way S/S Trim | 491 |
| VC-2107 | VB-212 Series | Valves, Two-Way S/S Trim | 491 |
| VC-2124 VC-2304 | VB-212 Series | Valves, Two-Way S/S Trim | 491 |
| VC-2304 VC-2307 | VB-260-0-1-X VB-260-0-1-X | Valves, N.O. Screwed End Two-Way S/S Trim | 492 |
| VC-2507 VC-2604 | VB-260-0-1-X VB-260-0-1-X | Valves, N.O. Screwed End Two-Way S/S Trim | |
| VC-3044 | VB-804 Series | Valves, N.O. Screwed End Two-Way S/S Trim Valves, Mixing 1/2" thru 6" Bodies | |
| VC-3044 VC-3047 | VB-804 Series | Valves, Mixing 1/2" thru 6" Bodies | |
| VC-8044 | VB-804 Series | Valves, Mixing 1/2" thru 6" Bodies | |
| VC-8174 | VB-817-0-X-X | Valves, 1/2" thru 2" Screwed End Diverting | |
| VC-9213 | VB-9213 Series | Valves, N.O. Screwed or Flanged End | |
| VC-9214 | VB-9214 | Valves, N.O. Union Sweat End | |
| VC-9223 | VB-9223 Series | Valves, N.C. Screwed or Flanged End | |
| VC-9253 | VB-9253 Series | Valves, N.O. Screwed End Two-Way S/S Trim | |
| VC-9273 | VB-9273 Series | Valves, N.O. Screwed End Two-Way S/S Trim | |
| VC-9313 | VB-9313 Series | Valves, Screwed or Flanged End Mixing | |
| VC-9314 | VB-9314 | Valves, Mixing 1/2" thru 2" Union Sweat End | 511 |
| VC-9323 | VB-9323 Series | Valves, Screwed or Flanged End Diverting | |
| VK-1114 | VB-111 Series | Valves, Union End | |
| VK-1115 | VB-111 Series | Valves, Union End | |
| VK-1214 | VB-121 Series | Valves, SAE Flared | |
| VK-1215 | VB-121 Series | Valves, SAE Flared | |
| VK-1314 | VB-131 Series | Valves, Inverted Flared | |
| VK-1315 | VB-131 Series | Valves, Inverted Flared | |
| VK-1514 | VB-151 Series | Valves, N.C. Globe Screwed | 490 |
| VK-1515 | VB-151 Series | Valves, N.C. Globe Screwed | |
| VK-2025 | VB-202 Series | Valves, Two-Way | |
| VK-2027 | VB-202 Series | Valves, Two-Way | |

The following index contains two columns of part numbers. Locate the part number requiring maintenance in the first column. The second indicates the current kit or assembly part number which should b used to maintain those items requiring maintenance.

| Part Number Requiring Maintenance | Part Number Containing Required Maintenance Parts | Description | Page |
|-----------------------------------------|------------------------------------------------------------|---------------------------------------------|-----------------|
| VK-2125 | VB-212 Series | Valves, Two-Way S/S Trim | 491 |
| VK-2127 | VB-212 Series | Valves, Two-Way S/S Trim | 491 |
| VK-2454 | OYBB-233 Series | Valves, N.C. Globe Screwed | 472 |
| VK-2455 | OYBB-233 Series | Valves, N.C. Globe Screwed | 472 |
| VK-2525 | VB-252 Series | Valves, Two-Way N.C. 3/4" thru 4" | |
| VK-2527 | VB-252 Series | Valves, Two-Way N.C. 3/4" thru 4" | 491 |
| VK-3045 | VB-804 Series | Valves, Mixing 1/2" thru 6" Bodies | 495 |
| VK-3047 | VB-804 Series | Valves, Mixing 1/2" thru 6" Bodies | 495 |
| VK-3144 | VB-314 Series | Valves, Globe Screwed Mixing | 493 |
| VK-3145 | VB-314 Series | Valves, Globe Screwed Mixing | 493 |
| VK-3244 | VB-324 Series | Valves, SAE Flared Mixing | 493 |
| VK-3245 | VB-324 Series | Valves, SAE Flared Mixing | 493 |
| VK-3344 | VB-334 Series | Valves, SAE Flared Sequencing | 494 |
| VK-3345 | VB-334 Series | Valves, SAE Flared Sequencing | 494 |
| VK-3544 | VB-354 Series | Valves, Inverted Flared Mixing | 404 |
| VK-3545 | VB-354 Series | Valves, Inverted Flared Mixing | 495 |
| VK-8045 | VB-804 Series | Valves, Mixing 1/2" thru 6" Bodies | 495 |
| VK-8047 | VB-804 Series | Valves, Mixing 1/2" thru 6" Bodies | 496 |
| VK-8177 | VB-817-0-X-X | Valves, N.O. Union End | 497 |
| VK-9211 | VB-9211 Series | Valves, N.O. Flared End | 497 |
| VK-9212 | VB-9212 Series | Valves, N.O. Screwed or Flanged End | 498-499 |
| VK-9213 | VB-9213 Series | Valves, N.O. Union Sweat End | 500 |
| VK-9214 | VB-9214 | Valves, N.C. Union End | |
| VK-9221 | VB-9221 Series VB-9222 Series | Valves, N.C. Flared End | 501 |
| VK-9222 | VB-9223 Series | Valves, N.C. Screwed or Flanged End | 502-503 |
| VK-9223 | VB-9223 Series VB-9224 | Valves, N.C. Union Sweat End | 504 |
| VK-9224 VK-9253 | VB-9253 Series | Valves, N.O. Screwed End Two-Way S/S Trim | 505 |
| VK-9253 VK-9263 | VB-9263 Series | Valves, N.C. Screwed End Two-Way S/S Trim | 506 |
| VK-9263 VK-9273 | VB-9273 Series | Valves, N.O. Screwed End Two-Way S/S Trim | 507 |
| VK-9273 VK-9283 | VB-9283 Series | Valves, N.C. Screwed End Two-Way S/S Trim | 508 |
| VK-9263 VK-9312 | VB-9312 Series | Valves, Flared End Mixing | 509 |
| VK-9312 VK-9313 | VB-9313 Series | Valves, Screwed or Flanged End Mixing | 509-510 |
| VK-9314 | VB-9314 | Valves, Mixing 1/2" thru 2" Union Sweat End | 511 |
| VK-9323 | VB-9323 Series | Valves, Screwed or Flanged End Diverting | 512-513 |
| VK-9332 | VB-9332 Series | Valves, Flared End Sequencing | 513 |
| VM-9214 | VB-9213 | Valves, N.O. Screwed End | 498- 499 |
| VM-9214 | VB-9214 | Valves, N.O. Union Sweat End | 500 |
| VM-9252 | VB-9253 | Valves, N.O. Screwed End Two-Way S/S Trim | 505 |
| VM-9273 | VB-9273 | Valves, N.O. Screwed End Two-Way S/S Trim | 507 |
| VM-9313 | VB-9313 | Valves, Mixing 1/2" thru 2" Screwed End | 509-510 |
| VM-9314 | VB-9314 | Valves, Mixing 1/2" thru 2" Union Sweat End | 511 |
| VM-9323 | VB-9323 | Valves, Diverting Screwed End | 512-513 |
| VP-82 Series | VB-202 Series | Valves, Two-Way | 490 |
| VP-83 | VB-212 Series | Valves, Two-Way S/S Trim | 491 |
| VP-100 Series | VB-804 Series | Valves, Mixing 1/2" thru 6" Bodies | 495 |
| VP-1112 | VB-111 Series | Valves, Union End | 488 |
| VP-1212 | VB-121 Series | Valves, SAE Flared | 489 |
| VP-1312 | VB-131 Series | Valves, Inverted Flared | 489 |
| VP-1512 | VB-151 Series | Valves, N.C. Globe Screwed | |
| VP-2024 | VB-202 Series | Valves, Two-Way | 490 |

The following index contains two columns of part numbers. Locate the part number requiring maintenance in the first column. The second indicates the current kit or assembly part number which should be used to maintain those items requiring maintenance.

| Part Number Requiring Maintenance | Part Number Containing Required Maintenance Parts | Description | Page |
|-----------------------------------------|------------------------------------------------------------|--------------------------------------------|------|
| VP-2025 | VB-202 Series | Valves, Two-Way | 490 |
| VP-2026 | VB-202 Series | Valves, Two-Way | 490 |
| VP-2124 | VB-212 Series | Valves, Two-Way S/S Trim | 491 |
| VP-2452 | OYBB-233 Series | Valves, N.C. Globe Screwed | 472 |
| VP-2624 | VB-262-0-1-X | Valves, N.O. Screwed End Two-Way S/S Trim | 492 |
| VP-3044 | VB-804 Series | Valves, Mixing 1/2" thru 6" Bodies | |
| VP-3045 | VB-804 Series | Valves, Mixing 1/2" thru 6" Bodies | 495 |
| VP-3046 | VB-804 Series | Valves, Mixing 1/2" thru 6" Bodies | 495 |
| VP-3142 | VB-314 Series | Valves, Globe Screwed Mixing | 493 |
| VP-3242 | VB-324 Series | Valves, SAE Flared Mixing | 493 |
| VP-3342 | VB-334 Series | Valves, SAE Flared Sequencing | 494 |
| VP-3542 | VB-354 Series | Valves, Inverted Flared Mixing | 494 |
| VP-8044 | VB-804 Series | Valves, Mixing 1/2" thru 6" Bodies | 495 |
| VP-8045 | VB-804 Series | Valves, Mixing 1/2" thru 6" Bodies | |
| VP-8174 | VB-817-0-X-X | Valves, 1/2" thru 2" Screwed End Diverting | 496 |
| VP-9213 | VB-9213 Series | Valves, N.O. Screwed or Flanged End | |
| VP-9214 | VB-9214 | Valves, N.O. Union Sweat End | |
| VP-9223 | VB-9223 Series | Valves, N.C. Screwed or Flanged End | |
| VP-9253 | VB-9253 Series | Valves, N.O. Screwed End Two-Way S/S Trim | |
| VP-9273 | VB-9273 Series | Valves, N.O. Screwed End Two-Way S/S Trim | |
| VP-9283 | VB-9283 Series | Valves, N.C. Screwed End Two-Way S/S Trim | |
| VP-9313 | VB-9313 Series | Valves, Screwed or Flanged End Mixing | |
| VP-9314 | VB-9314 | Valves, Mixing Union Sweat End | |
| VP-9323 | VB-9323 Series | Valves, Screwed or Flanged End Diverting | |
| VS-9211 | VB-9211 Series | Valves, N.O. Union End | |
| VS-9212 | VB-9212 Series | Valves, N.O. Flared End | |
| VS-9213 | VB-9213 Series | Valves, N.O. Screwed or Flanged End | |
| VS-9221 | VB-9221 Series | Valves, N.C. Union End | |
| VS-9222 | VB-9222 Series | Valves, N.C. Flared End | |
| VS-9223 | VB-9223 Series | Valves, N.C. Screwed or Flanged End | |
| VS-9224 | VB-9224 | Valves, N.C. Union Sweat End | |
| VS-9253 | VB-9253 Series | Valves, N.O. Screwed End Two-Way S/S Trim | |
| VS-9263 | VB-9263 Series | Valves, N.C. Screwed End Two-Way S/S Trim | |
| VS-9273 | VB-9273 Series | Valves, N.O. Screwed End Two-Way S/S Trim | |
| VS-9283 | VB-9283 Series | Valves, N.C. Screwed End Two-Way S/S Trim | |
| VS-9312 | VB-9312 Series | Valves, Flared End Mixing | |
| VS-9313 | VB-9313 Series | Valves, Screwed or Flanged End Mixing | |
| VS-9314 | VB-9314 | Valves, Mixing Union Sweat End | |
| VS-9323 | VB-9323 Series | Valves, Screwed or Flanged End Diverting | |
| VS-9332 | VB-9332 Series | Valves, Flared End Sequencing | |
| ¹ VU-82 | VB-202 Series | Valves, Two-Way | |
| VU-84 | VB-111 Series | Valves, Union End | |
| VU-85 | OYBB-233 Series | Valves, N.C. Globe Screwed | |
| VU-86 | VB-121 Series | Valves, SAE Flared | |
| VU-101 | VB-314 Series | Valves, Globe Screwed Mixing | |
| VU-1112 | VB-111 Series | Valves, Union End | |
| VU-1212 | VB-121 Series | Valves, SAE Flared | |
| VU-1312 | VB-131 Series | Valves, Inverted Flared | |
| VU-2024 | VB-202 Series | Valves, Two-Way | 490 |
| VU-2124 | VB-212 Series | Valves, Two-Way S/S Trim | |
| VU-2452 | OYBB-233 Series | Valves, N.C. Globe Screwed | 4/2 |

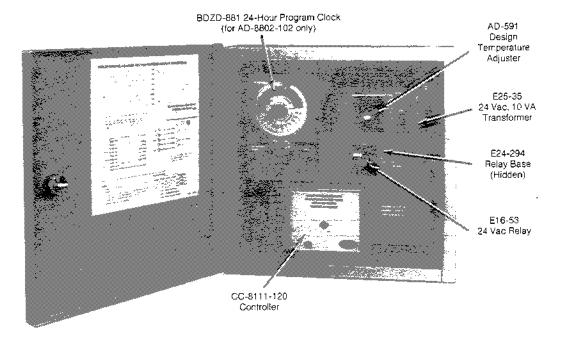
The following index contains two columns of part numbers. Locate the part number requiring maintenance in the first column. The second indicates the current kit or assembly part number which should b used to maintain those items requiring maintenance.

| Part Number Requiring Maintenance | Part Number Containing Required Maintenance Parts | Description | Page |
|-----------------------------------------|------------------------------------------------------------|------------------------------------------------|---------|
| VU-3044 | VB-804 Series | Valves, Mixing 1/2" thru 6" Bodies | 495 |
| VU-3142 | VB-314 Series | Valves, Globe Screwed Mixing | 493 |
| VU-3242 | VB-324 Series | Valves, SAE Flared Mixing | |
| VU-3342 | VB-334 Series | Valves, SAE Flared Sequencing | |
| VU-3542 | VB-354 Series | Valves, Inverted Flared Mixing | 494 |
| VU-8044 | VB-804 Series | Valves, Mixing 1/2" thru 6" Bodies | 495 |
| VU-8174 | VB-817-0-X-X | Valves, 1/2" thru 2" Screwed End Diverting | |
| VU-9213 | VB-9213 Series | Valves, N.O. Screwed or Flanged End | 498-499 |
| VU-9223 | VB-9223 Series | Valves, N.C. Screwed or Flanged End | 502-503 |
| VU-9253 | VB-9253 Series | Valves, N.O. Screwed End Two-Way S/S Trim | 505 |
| VU-9273 | VB-9273 Series | Valves, N.O. Screwed End Two-Way S/S Trim, | |
| VU-9313 | VB-9313 Series | Valves, Screwed or Flanged End Mixing | |
| YBA-530 | VB-111-0-4 | Valves, Union End | |
| YBA-531 | VB-111-0-3 | Valves, Union End | |
| YBA-532 | VB-111-0-4 | Valves, Union End | |
| YBA-533 | VB-111-0-3 | Valves, Union End | |
| YBA-541 | VB-111-0-3 | Valves, Union End | |
| YBA-542 | VB-111-0-4 | Valves, Union End | |
| YBA-543 | VB-111-0-3 | Valves, Union End | |
| YBA-544 | VB-111-0-4 | Valves, Union End | |
| YBA-546 | VB-121-0-4 | Valves, SAE Flared | |
| YBA-565 | VB-111-0-4 | Valves, Union End | 488 |
| YBA-566 | VB-111-0-4 | Valves, Union End | |
| YBA-567 | VB-111-0-4 | Valves, Union End | |
| YBA-568 | VB-111-0-3 | Valves, Union End | |
| YBA-569 | VB-111-0-3 | Valves, Union End | |
| YBA-570 | VB-111-0-3 | Valves, Union End | |
| YBA-571 | VB-121-0-3 | Valves, SAE Flared | |
| YBA-572 | VB-121-0-3 | Valves, SAE Flared | |
| YBA-573 | VB-121-0-3 | Valves, SAE Flared | |
| YBA-574 | VB-121-0-4 | Valves, SAE Flared | |
| YBA-575 | VB-121-0-4 | Valves, SAE Flared | |
| YBA-576 | VB-121-0-4 | Valves, SAE Flared | |
| YBA-585 | VB-121-0-3 | Valves, SAE Flared | |
| YBA-586 | VB-121-0-4 | Valves, SAE Flared | |
| YBA-588 | VB-121-0-4 | Valves, SAE Flared | 489 |
| YBA-589 | V B-121-0-3 | Valves, SAE Flared | |
| YBA-590 | VB-121-0-3 | Valves, SAE Flared | |
| YBA-591 | VB-121-0-4 | Valves, SAE Flared | |
| YBA-595 | VB-131-1-4 | Valves, Inverted FlaredValves, Inverted Flared | |
| YBA-596 | VB-131-1-4 | Valves, Inverted Flared | |
| YBA-597 | VB-131-1-4 | Valves, inverted Flared | |
| YBA-602 | VB-131-1-3 VB-131-2-4 | Valves, Inverted FlaredValves, Inverted Flared | |
| YBA-603 | · | Valves, Inverted Flared | |
| YBA-604 | VB-131-1-3 | Valves, Inverted Flared | |
| YBA-605 | VB-131-2-4 | Valves, Inverted Flared | |
| YBA-606 | VB-131-1-3 VB-131-2-4 | Valves, Inverted Flared | |
| YBA-607 | VB-131-2-4 VB-131-2-3 | Valves, Inverted Flared | |
| YBA-608 | VB-131-2-3 VB-131-2-3 | Valves, Inverted Flared | |
| YBA-609 YBA-610 | VB-131-2-3 VB-131-2-3 | Valves, Inverted Flared | |

Replacement parts for AD-8802-101 and -102 Econostat.

AD-8802-101 AD-8802-102


TS-8533 Outdoor Air Sensor



Resistor kit.

AD-8969-203

| Description | Application | Number in Kit |
|---------------------------------------------------------------------------------------------------------------|----------------------------------------------------------------------------------------------------------------------|------------------|
| 562,000 ohms (562K), ±1% tolerance, 1/4 watt. temperature coefficient (TC) of 100 PPM/°C metal film resistor. | Interfacing the 1 to 11 Vdc signal from HSP-6X81 ser- ies humidity transmitters to System 8000 controllers. | 6 |





| Cabinet Part Number | Replacement Lock & Key |
|---------------------|------------------------|
| AE-629 thru AE-632 | BYZP-268 |
| AE-662-501 | |
| AE-662-502 | SYZE-1090 |
| AE-662-503 | |

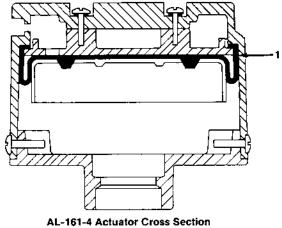


AE-629 AE-630 AE-631 AE-632 AE-662-501 AE-662-502 AE-662-503

Air switching valve.

| Item No. | Part No. | Description |
|----------|-----------|-------------|
| 1 | PNV-102-1 | Diaphragm |

AL-161-4



| Solenoid Part No. | Replacement Coil Part No. | Voltage (AC 60 Hz) | |
|----------------------|---------------------------|-----------------------|--|
| AL-170 AL-180 | PNR-325-024 | 24 | |
| AL-171 AL-181 | PNR-325-120 | 120 | |
| AL-182 | PNR-325-208 | 208 | |
| AL-183 | PNR-325-240 | 240 | |
| AL-185 | PNR-325-480 | 480 | |



AL-170 Series AL-180 Series



ENANGE PARTS

Weather resistant gasket cover kits designed to protect the internal components of non-spring return oil-submerged gear train actuators from undesirable external elements. Used on MC, MP, MU and MUP actuators except MC and MP-9000 series actuators.

Construction: Two gasketed covers.

Note: Back cover plate prevents the use of other accessory

kits.



AM-602 AM-603

AM-363

Adaptors for current-to-obsolete linkages and for obsolete-to-current linkages.


| Part No. | Application | Specifications |
|----------|-----------------------------------------------|----------------------------------------------------------------------------------|
| AM-602 | Adapts current actuators to obsolete linkages | Replace MA/MP-521X-XXX or MA/MP-521X-XXX-0-1 with MA/MP-521X-XXX-0-2 |
| AM-603 | Adapts obsolete actuators to current linkage | Adapts MA/MP-521X-X-XXX or MA/MP-521X-XXX-0-1 to AV-600 or AV-601-0-0-1 linkages |

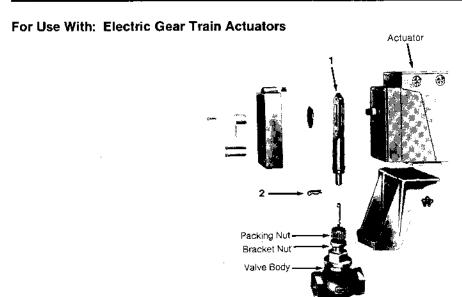


AT-82 Series thru

AT-90 Series

PKG-1093 battery and cover kit for digital indication kits.





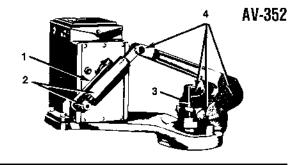
AV-21 AV-91 AV-300 AV-27 AV-92 AV-329 AV-29 AV-93 AV-330 AV-30 AV-94

AV-390 AV-391 AV-392 AV-393 AV-395 AV-396

| Item No. | Part No. | Description | |
|----------|------------|---------------------------------------------|--|
| | ADDA-104-2 | 150# plunger | |
| 1 | FYBA-53-9 | 300# plunger | |
| 2 | BDHE-136 | Valve connecting pin common to all linkages | |

For Use With: Electric Gear Train Actuators (Non-Spring Return)

| Item No. | Part No. | Description |
|----------|----------|---------------------------------------|
| 1 | AM-116 | Crank Arm |
| 2 | CYBC-361 | Plunger Assembly |
| 3 | XYBB-289 | 1/4" Stem Extension for 1/2—2" Valves |
| 4 | ADDA-937 | Parts Kit |



For Use With: MK-2690 Actuator

| Item No. | Part No. | Description |
|----------|----------|-----------------|
| 1 | YBA-648 | Stem extension |
| 2 | YBA-559 | Spring retainer |



AV-400

For Use With: MK-46XX Series Actuators

| Item No. | Part No. | Description |
|----------|----------|----------------------|
| 1 | BDHE-136 | Valve connecting pin |
| 2 | YBA-519 | Look nut |



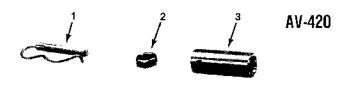
AV-401

MAINTENANCE PART

AV-600

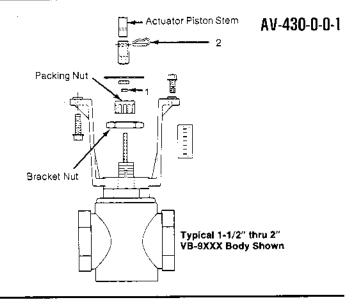
For Use With: MK-48XX Actuators

| Item No. | Part No. | Description |
|----------|----------|----------------|
| 1 | BDHE-136 | Connecting pin |
| 2 | YBA-519 | Lock nut |
| 3 | YBA-655 | Stem extension |



For Use With: MK-47XX, MK-68XX or MS-8XXXX Series Actuators

| Item No. | Part No. | Description |
|----------|----------|-------------------------------------------|
| 1 | YBA-519 | 1/4" lock nut used in 1-1/2"—2" valves |
| 2 | BDHE-136 | Valve connecting pin |



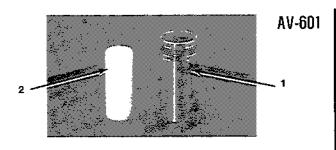
For Use With: MA-521X, MP-5X1X or MPR-5X1X Series Actuators

| Item No. | Part No. | Description |
|----------|--------------------|-----------------|
| 1 | YBA-558 YBA-648 | Stem extension |
| 2 | YBA-559 | Spring retainer |



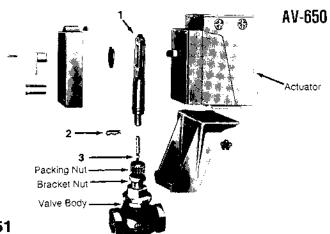
For Use With: MP-5XXX or MPR-5XXX Actuators

| Item No. | Part No. | Description |
|----------|----------|------------------|
| 1 | YBA-653 | Mounting bracket |
| 2 | YBA-654 | Spacer |



For Use With: Electric Gear Train Actuators


| Item No. Part No. | | Description |
|-------------------|------------|----------------------|
| 1 | ADDA-104-2 | 150# plunger |
| 2 | BDHE-136 | Valve connecting pin |
| 3 | YBA-519 | Lock nut |



Replacement plug-in circuit board BDZD-961-1 in CP-8161-333.

CP-8161-333

H18 H53




Replacement covers.

| Cover | For Use with |
|---------|--------------|
| C10-42 | H18 |
| C15-42* | H53 |

^{*}Can also be used as blank cover for H18.

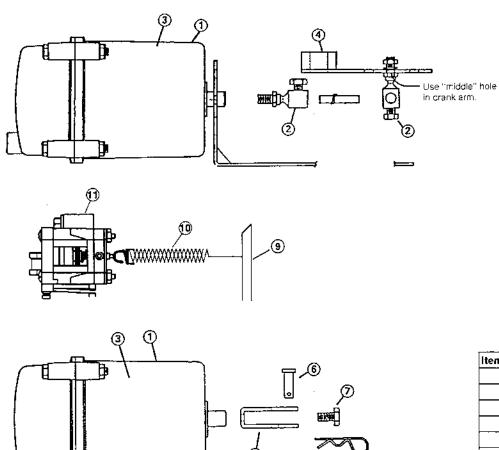






C15-42

M556 Series M573 Series M574 Series



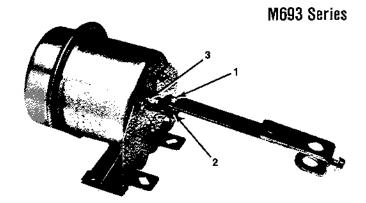
| Item No. | Description |
|----------|-----------------|
| 1 | Bare actuator |
| 2 | Ball joint |
| 3 | Diaphragm |
| 4 | Crank arm |
| 5 | Clevis |
| 6 | Pin |
| 7 | Bolt |
| 8 | Cotter pin |
| 9 | Feedback arm |
| 10 | Feedback spring |
| 11 | Positioner |

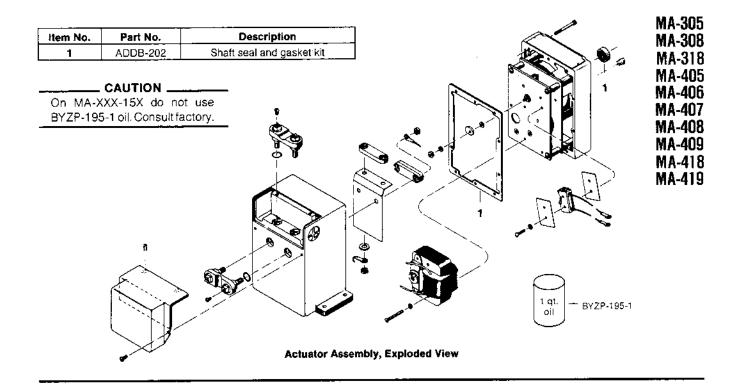
| | 1 | 2 | 2 | 3 | 4 | 9* | 10* | 11 | 12 |
|--------------------------|------------------|------------|------------|-----------|-----------|-----------------|--------------------|-------------|--------------------|
| Actuator Model Number | Bare Actuator | Ball Joint | Ball Joint | Diaphragm | Crank Arm | Feedback Arm | Feedback Spring | Positioner | Actuator Spring |
| M556-14 | | _ | _ | - | | N800-1501 | N800-2259 | N800-0555-P | |
| M556-51 | _ | _ | _ | _ | _ | _ | | _ | |
| M573-1108 | N800-0305 | N800-0803 | - | N800-9423 | | N800-1501 | N800-2257 | N800-0555-P | N800-4305 |
| M573-1111 | N800-0305 | N800-0803 | N800-0804 | N600-9423 | N800-1415 | N800-1501 | N800-2257 | N800-0555-P | N800-4305 |
| M573-3108 | N800-0303 | N800-0803 | | N800-9423 | - | | _ | | N800-4303 |
| M573-3111 | N800-0303 | N800-0803 | N800-0804 | N800-9423 | N800-1415 | _ | _ | | N800-4303 |
| M573-5108 | N800-0305 | N800-0803 | | N800-9423 | | _ | _ | _ | N800-4305 |
| M573-5111 | N800-0305 | N800-0803 | N800-0804 | N800-9423 | N800-1415 | | _ | | N800-4305 |
| M574-1208 | N800-0405 | N800-0803 | _ | N800-9424 | _ | N800-1501 | N800-2258 | N800-0555-P | N800-4405 |
| M574-1211 | N800-0405 | N800-0803 | N800-0804 | N800-9424 | N800-1415 | N800-1501 | N800-2258 | N800-0555-P | N800-4405 |
| M574-3208 | N800-0403 | N800-0803 | _ | N800-9424 | _ | | _ | - | N800-4403 |
| M574-3211 | N800-0403 | N800-0803 | N800-0804 | N800-9424 | N800-1415 | _ | | _ | N800-4403 |
| M574-5208 | N800-0405 | N800-0803 | | N800-9424 | _ | | - | _ | N800-4405 |
| M574-5211 | N800-0405 | N800-0803 | N800-0804 | N800-9424 | N800-1415 | _ | | _ | N800-4405 |

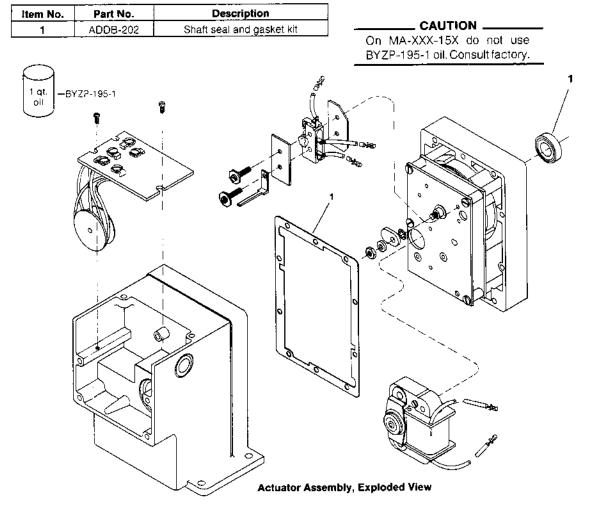
^{*}Included with N800-055-P positioner.

Pneumatic damper actuator.

| Item No. Part No. | | Description |
|-------------------|-----------|---------------|
| 1 | N800-1104 | Clevis pin |
| 2 | N800-1105 | Nylon bushing |
| 3 | N800-1106 | Nylon bearing |



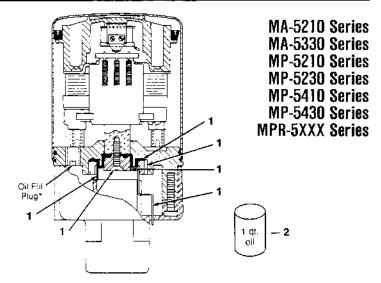




MA-305-0-0-1 MA-308-0-0-2 MA-308-0-0-2 MA-318-0-0-2 MA-405-0-0-1 MA-405-0-0-2 MA-406-0-0-1 MA-407-0-0-1 MA-407-0-0-2 MA-408-0-0-2 MA-418-0-0-2 MA-418-0-0-2 MA-419-0-0-2

| Item No. | Part No. | Description |
|----------|------------|---------------------|
| 1 | BDDH-109 | Lower diaphragm kit |
| 2 | BYZP-195-1 | One quart oil |

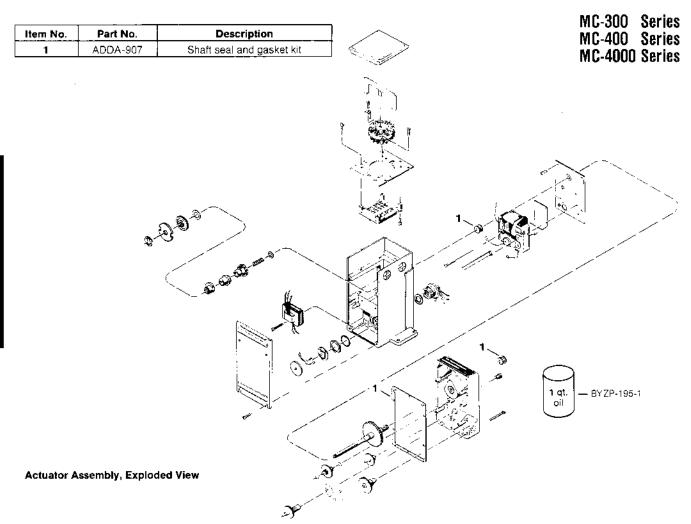
"NOTE: Oil level should be 1/8" below bottom of oil fill hole.

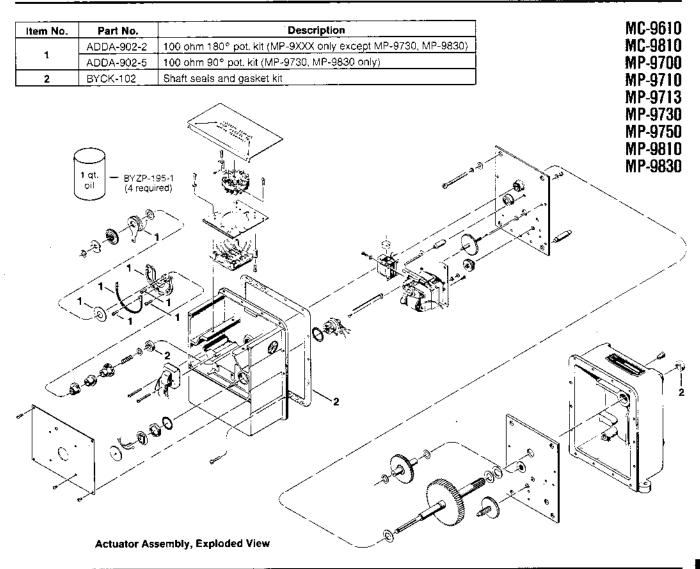


AM-217 wiring harness. Connector has 18" (457 mm) leads.



MA-12323-102





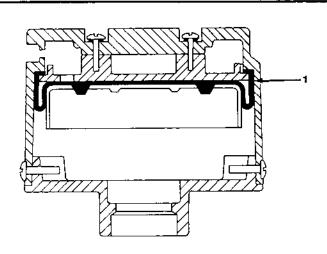
AM-218 wiring harness. Connector has 18" (457 mm) leads.



ME-12323-102

| Item No. | Part No. | Description |
|----------|-----------|-------------|
| 1 | PNV-102-1 | Diaphragm |

MK-2690's manufactured before 1972 are not repairable; replace with new.



MK-2410 MK-2420 MK-2690

MK-2400

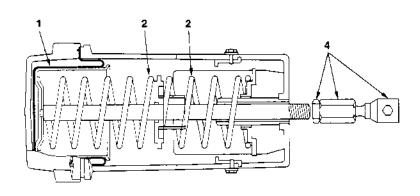
MK-2400, MK-2410, MK-2420 and MK-2690 Actuator Cross Section

MK-3100 Series MK-3200 Series MK-3300 Series MK-3800 Series

| Item No. | Description | Part No. | Actuator |
|----------|-----------------------------------|------------|---------------------------|
| 1 | Diaphragm | PND-2-1 | All |
| | 3-8 spring (green)* | PND-45-343 | MK-3X01 |
| | 5-10 spring (black)* | PND-45-345 | MK-3X11 |
| _ [| 8-13 spring (blue)* | PND-45-348 | MK-3X21 |
| 2 | 3-13 spring (white)* | PND-50-343 | MK-3X41 |
| Seco | Second stage spring 9-12 (gray) | PND-81 | MK-3X51 |
| | Second stage spring 11-17 (brown) | PND-82 | MK-3X61 |
| 3 | First stage spring 3-6 (violet) | PND-79 | MK-3X51, MK-3X61 |
| | Shaft connector | PND-504 | MK-3100, MK-3200, MK-3300 |
| 4 | Shaft clevis (not shown) | AM-535 | MK-3800 |
| _ | Shaft extension (not shown) | AM-533 | MK-3800 |
| | Piyot mounting plate | AM-536 | MK-3800 |
| 5 | Pivot stud | AM-534 | MK-3800 |

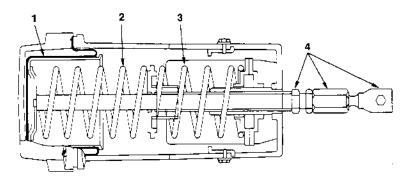
^{*}Two required per actuator.





5 Mounting Plate and Pivot Stud Not Shown

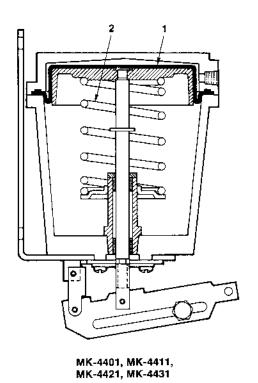
MK-3X51, MK-3X61 Dual Spring Range

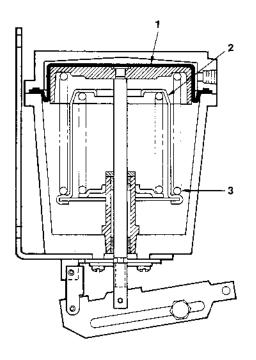


- 2 Mounting Plate Screws Not Shown
- 5 Mounting Plate and Pivot Stud Not Shown

MK-4400 Series

| Item No. | Description | Part No. | Actuator |
|----------|------------------------|-------------|---------------|
| 1 | Díaphragm | PNV-2 | All |
| | 3-8 spring (black) | PND-145-104 | MK-4401 |
| | 5-10 spring (black) | PND-145-104 | MK-4411 |
| 2 | 8-13 spring (blue) | PND-145-107 | MK-4421 |
| | 6-11 spring (blue) | PND-145-107 | MK-4431 |
| | 9-12 spring cannister | ADDH-257 | MK-4451 |
| | 11-17 spring cannister | ADDH-257-10 | MK-4461 |
| 3 | 3-6 spring (violet) | PND-143-083 | MK-4451, 4461 |

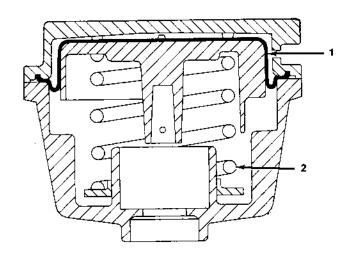




MK-4451, MK-4461

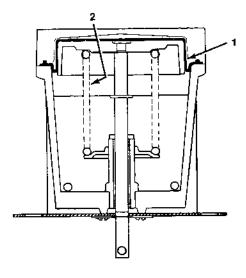
MK-4600 Series

| Item No. | Part No. | Description | Actuator |
|----------|-------------|------------------------------|-------------|
| 1 | PNV-2 | Diaphragm | All |
| | PNV-238 | 3-6 psi spring (brown) | MK-4601 |
| | PNV-045-044 | 3-8 psi spring (black) | MK-4601 |
| | PNV-045-044 | 5-10 psi spring (black) | MK-4611 |
| | PNV-045-048 | 8-13 psi spring (light blue) | M:K-4621 |
| 2 | PNV-239 | 10-13 psi spring (gray) | MK-4621 |
| | PNV-050-043 | 3-13 psi spring (white) | MK-4641 |
| | PNV-041-046 | 6-7 psi spring (red) | MK-4681 |
| | PNV-232 | 10-11.25 psi spring (orange) | MK-4621-422 |



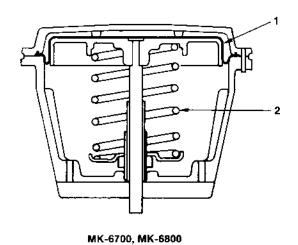
MK-4700 Series MK-4800 Series

| Item No. | Part No. | Description | Actuator |
|----------|-------------|-------------------------|---------------|
| 1 | PNV-2 | Diaphragm | Ali |
| | PND-145-104 | 3-8 psi spring (black) | MK-4701, 4801 |
| 2 | PND-145-104 | 5-10 psi spring (black) | MK-4711, 4811 |
| | PND-145-107 | 8-13 psi spring (blue) | MK-4721, 4821 |

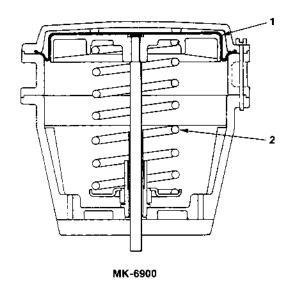


MK-6000 Series

| | MK-67XX, MK-68XX | | | | |
|----------|------------------|-------------------------|-------------------|--|--|
| Item No. | Part No. | Description | Actuator | | |
| 1 | PNV-202 | Diaphragm | All | | |
| | PNV-245-103 | 3-8 psi spring (green) | MK-6801 (MK-6701) | | |
| 2 | PNV-245-105 | 5-10 psi spring (black) | MK-6811 (MK-6711) | | |
| | PNV-245-108 | 8-13 psi spring (blue) | MK-6821 (MK-6721) | | |



| | MK-69XX | | |
|----------|-------------|-------------------------|----------|
| Item No. | Part No. | Description | Actuator |
| 1 | PNV-202 | Diaphragm | All |
| | PNV-245-143 | 3-8 psi spring (green) | MK-6901 |
| 2 | PNV-245-145 | 5-10 psi spring (black) | MK-6911 |

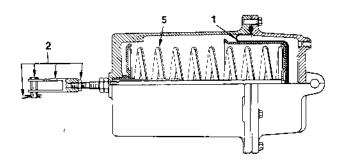


MK-7000 Series

| item No. | Part No. | Description | Actuator |
|----------|-------------|----------------------------|---------------------|
| 1 | PND-202 | Diaphragm | MK-7101, 7121, |
| | AM-535 | Otavia kit | 7821, 7921 |
| 2 | AM-541* | Clevis kit | |
| 3 | AM-534 | Pivot stud kit (not shown) | MK-7101, 7121 |
| 4 | AM-536 | Mounting plate (not shown) | MK-7101. 7121 |
| _ | PND-245-103 | 3-8 spring (green) | MK-7101 |
| 5 | PND-245-108 | 8-13 spring (blue) | MK-7121, 7821, 7921 |

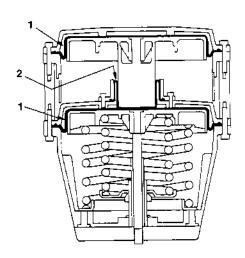
*Used with MK-7101-0-0-2, MK-7121-0-0-2, MK-7821-0-0-1, MK-7921-0-0-2.

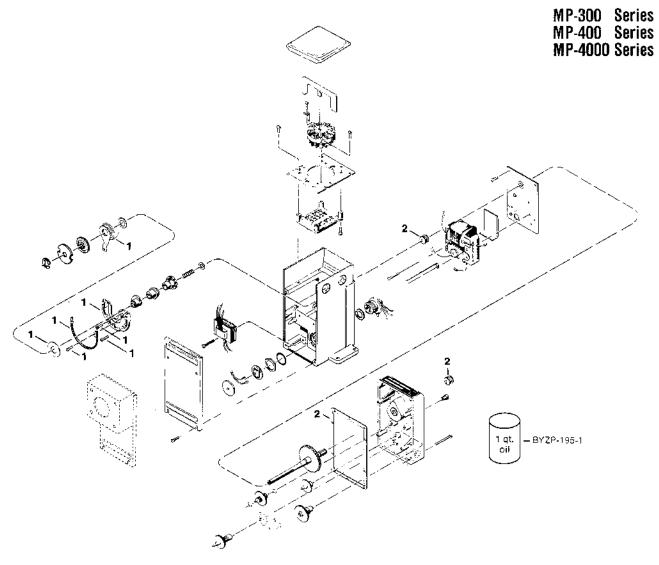
NOTE: Parts cannot be used with MK-7101 or MK-7121, which have spring exposed.



MK-8800 Series MK-8900 Series

| Item No. | Part No. | Description | Actuator |
|----------|----------------------|-------------------|----------|
| 1 | PNV-202 (2 required) | Diaphragms (2) | All |
| 2 | PNV-312 | Rolling diaphragm | All |



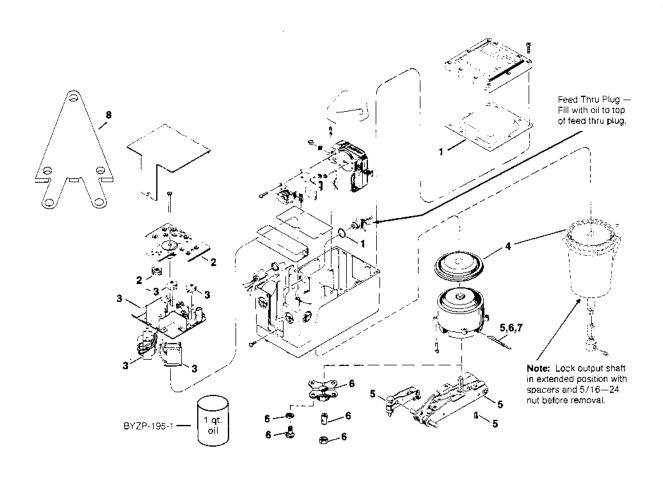


Actuator Assembly, Exploded View

| Item | | Item 1 Potentiometer Kit | itiometer Kit |
|------|--------------------------------|--------------------------|---------------|
| No. | Actuator | Part No. | Description |
| " | MP-XX0X-0-0-1 MP-XX0X-0-2-1 | ADDA-902-2 | 100Ω, 180° |
| | MP-XX1X-0-0-1 | ADDA-902-2 | 100Ω, 180° |
| | MP-XX2X-0-0-1 | ADDA-902-2 | 100Ω, 180° |
| | MP-XX3X-0-0-1 MP-XX3X-0-2-1 | ADDA-902-5 | 100Ω, 90° |
| _ | MP-XX4X-0-0-1 MP-XX4X-0-2-1 | ADDA-902-5 | 100Ω, 90° |
| 1 | MP-XX5X-0-0-1 MP-XX5X-0-2-1 | ADDA-902-2 | 100Ω, 180° |
| | MP-XX6X-0-0-1 MP-XX6X-0-2-1 | ADDA-902-2 | 100Ω, 180° |
| | MP-XX7X-0-0-1 | ADDA-902-4 | 50Ω, 180° |
| | MP-XX8X-0-0-1 MP-XX8X-0-2-1 | ADDA-902-2 | 100Ω, 180° |
| | MP-XX9X-0-0-1 | ADDA-902-2 | 100Ω, 180° |

| 14 | Item 1 Additional | Item 1 Additional Potentiometer Kits | | |
|----------|-------------------|--------------------------------------|--|--|
| Item No. | Part No. | Description | | |
| <u> </u> | ADDA-902-6 | 500Ω, 90° | | |
| | ADDA-902-7 | 50Ω, 90° | | |
| 1 | ADDA-902-8 | 1000Ω, 90° | | |
| | ADDA-902-9 | 500Ω, 180° | | |
| | ADDA-902-10 | 1000Ω, 180° | | |
| 2 | ADDA-907 | Shaft seal and gasket kit | | |

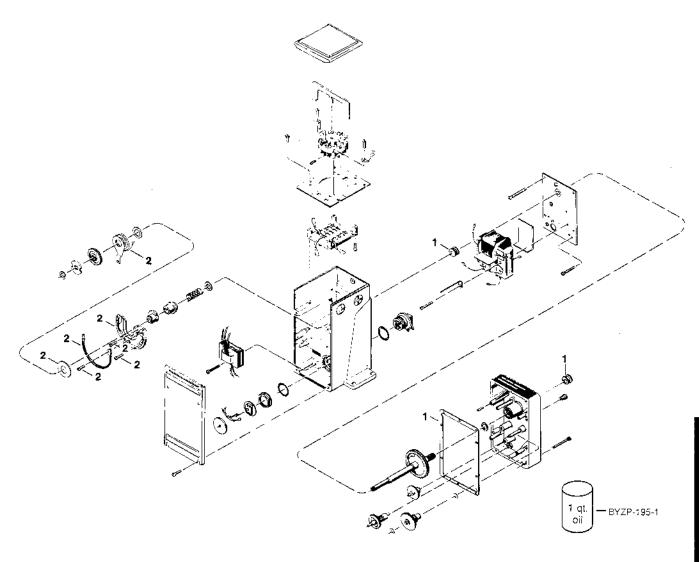
MP-500 MU-500 MU-5000



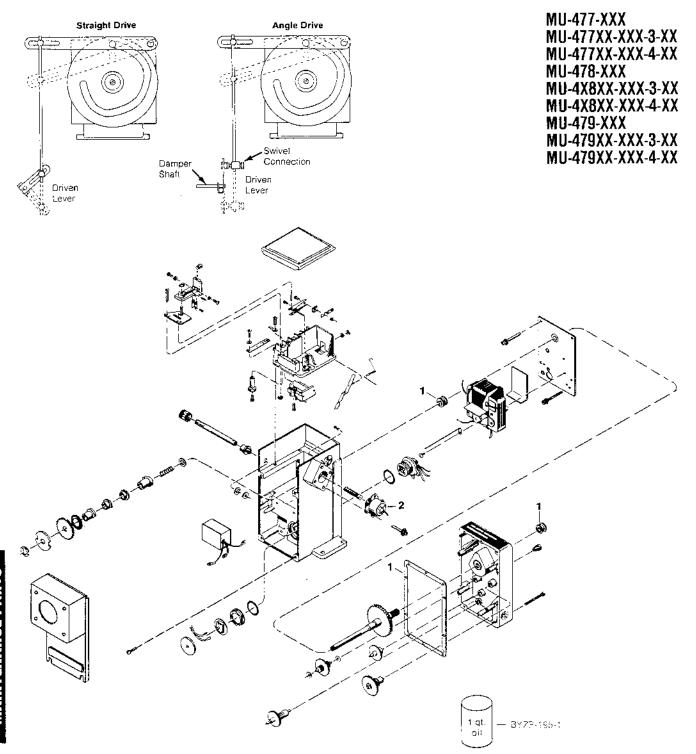
| Item No. | Part No. | Description | Where Used |
|----------|----------------|------------------------------------------------|-------------------------------------------------------------------------|
| 1 | ADDH-279 | Upper diaphragm and feed thru block gasket kit | All |
| _ | ADDH-159-0-1 | Temperature bridge | MU-501, 503, 505, 5011, 5031, 5051 |
| 2 | ADDH-161 | Temperature bridge summer/winter changeover | MU-502, 504, 5021, 5041 |
| | ADDH-160-0-2 | Temperature amplifier | MU-501, 503, 505, 5011, 5031, 5051 |
| 3 | ADDH-162-0-2 | Temperature amplifier summer/winter changeover | MU-502, 504, 5021, 5041 |
| 1 | ADDH-180-0-0-1 | Power supply | MP-511, 513, 515, 516, 517, 518 |
| 4 | ADDH-38-1 | Lower seal for 9/16" stroke actuator | MP-501, 503, 505, 511, 513, 515 MU-501, 502, 503, 504, 505, 506, 507 |
| | ADDH-102-1 | Lower seal for 2-1/4" stroke actuator | MP-506, 507, 508, 516, 517, 518 MU-508, 5011, 5021, 5031, 5041, 5051 |
| 5 | ADDH-98 | Damper linkage for 9/16" stroke actuator | MP-501, 503, 511, 513 MU-501, 502, 503, 504, 506, 507 |
| 6 | AV-308 | Valve linkage for 9/16" stroke actuator | MP-503, 513; MU-503, 504, 506 |
| 7 | ADDH-86 | Connecting pin for 9/16" stroke actuator | MP-501, 503, 505, 511, 513, 515 MU-501, 502, 503, 504, 505, 506, 507 |
| 8 | ADDH-46-1 | Damper mounting bracket | MP-501, 503, 505, 511, 513, 515 MU-501, 502, 503, 504, 505, 506, 507 |

| Item No. | Part No. | Description | Actuators Used with |
|----------|------------|-------------------------------|--------------------------------------------|
| 1 | ADDA-907 | Shaft seal and gasket kit | _ |
| | ADDA-902-2 | Potentiometer kit, 100Ω, 180° | MP-211X, MP-211X-500, MP-215X, MP-215X-500 |
| 2 | ADDA-902-5 | Potentiometer kit, 100Ω, 90° | MP-213X, MP-213X-500 |

MP-2XXX-0-0-1 MP-2XXX-500-0-1 MP-2XXX-60X-0-1 MP-2XXX-0-2-1 MP-2XXX-500-2-1



MP-2000 Actuator Assembly, Exploded View

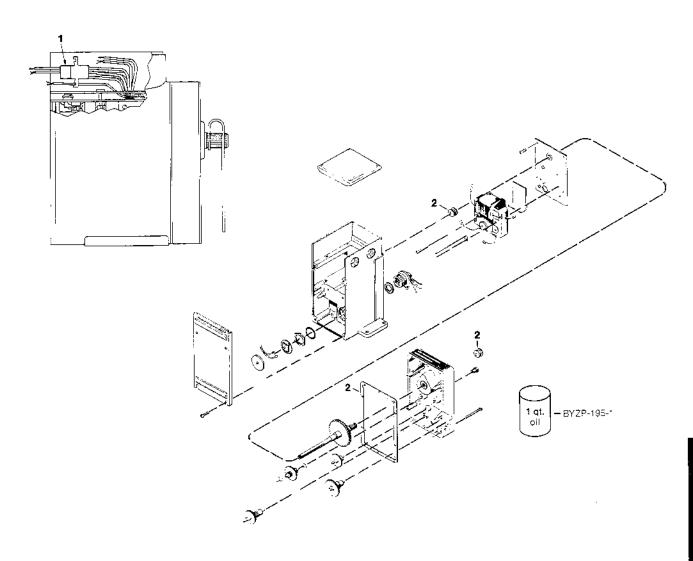


MU-477 Actuator Assembly, Exploded View

| Item | | | Where Used | | |
|------|------------|------------------------------------------------------------------|-------------------|---------------------------------|-------------------|
| No. | Part No. | Description | Face & Bypass | Electric Heat | Valve Control |
| 1 | ADDA-907 | Shaft seal and gasket kit | | | |
| | DYDK-96-12 | Room control thermal element. discharge bulb | | MU-478-XXX MU-4X8XX-XXX-3-XX | |
| 2 : | DYDK-97-12 | Unit control thermal element, dual bulb (discharge & return air) | MU-477XX-XXX-4-XX | MU-4X8XX-XXX-4-XX | MU-479XX-XXX-4-XX |

| Item No. | Part No. | Description |
|----------|----------|--------------------------------------|
| | AD-1736 | Wiring harness for 135 ohm slidewire |
| 1 | AD-1737 | Wiring harness for 2-11 Vdc output |
| | AD-1739 | Wiring harness for 6-9 Vdc input |
| 2 | ADDA-907 | Shaft seal and gasket kit |

MU-2270 MU-2271 MU-2273

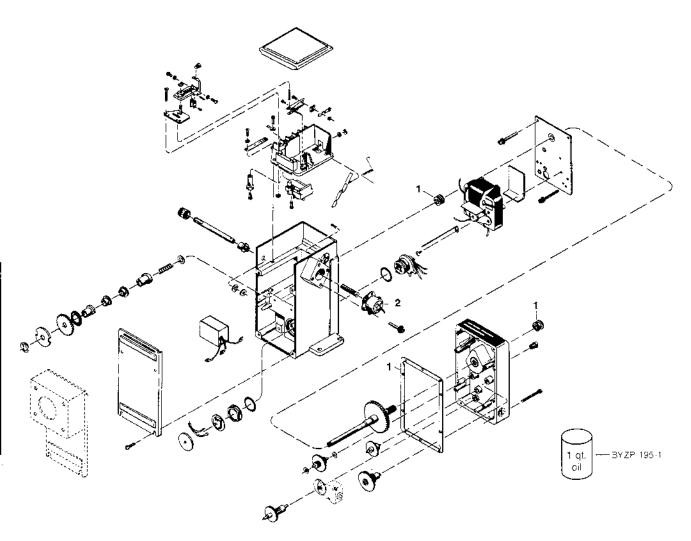


Actuator Assembly, Exploded View

| Item No. | Part No. | Description |
|----------|----------|---------------------------|
| 1 | ADDA-907 | Shaft seal and gasket kit |

| Item No. | Actuator No. | Thermal Element |
|----------|--------------|-----------------|
| | MU-21302 | DYDK-59-021 |
| | MU-46104 | DYDK-46-4 |
| | MU-46105 | DYDK-46-4 |
| | MU-47102 | DYDK-46-3 |
| | MU-47302 | DYDK-59-021 |
| 2 | MU-47312 | DYDK-59-021 |
| | MU-48102 | DYDK-46-3 |
| | MU-48103 | DYDK-46-3 |
| | MU-48104 | DYDK-46-4 |
| | MU-48105 | DYDK-46-4 |
| | MU-48302 | DYDK-59-021 |

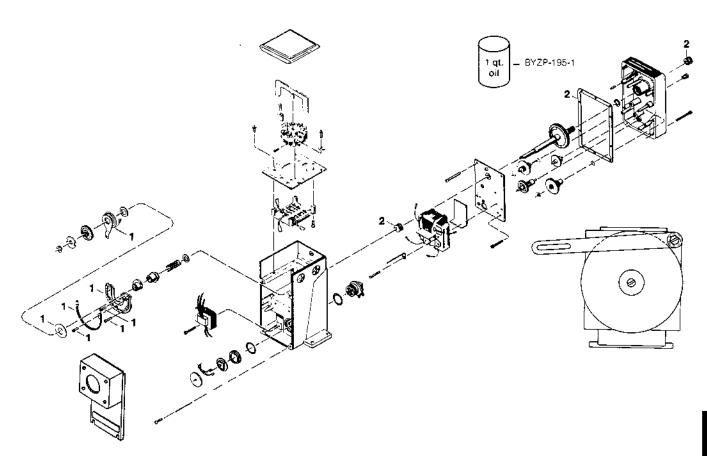
MU-21302 MU-46104 MU-46105 MU-47102 MU-47312 MU-48102 MU-48103 MU-48104 MU-48105 MU-48302



Actuator Assembly, Exploded View

| Item No. | Part No. | Description |
|----------|------------|-----------------------------------------------------------------------------------------|
| 1 | | Potentiometer 270°, 100 ohm for MU-4080X-208-6-XX, MU-4770X-213-6-XX, MU-4790X-XXX-6-XX |
| | ADDA-902-2 | Potentiometer 180°, 100 ohm for MU-4770X-000-6-XX face and bypass |
| 2 | ADDA-907 | Shaft seal and gasket kit |

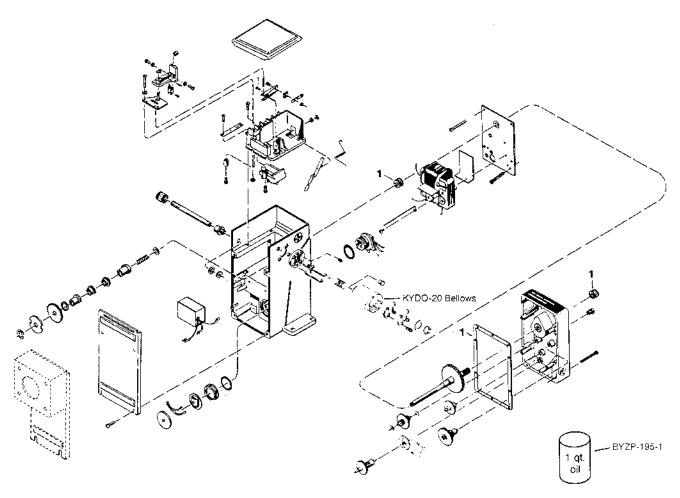
MU-4080X-208-6-XX MU-4770X-000-6-XX MU-4770X-213-6-XX MU-4790X-XXX-6-XX



Actuators

| Item No. | Part No. | Description |
|----------|----------|---------------------------|
| 1 | ADDA-907 | Shaft seal and gasket kit |

MUP-48102 MUP-48103 MUP-48104 MUP-48105 MUP-48106 MUP-48202 MUP-48203 MUP-48204



Actuator Assembly, Exploded View

Actuators

THERMAL ELEMENT REPLACEMENT PARTS LIST for MU-4XXXX

Thermal Elements for Combination Temperature Actuators (Armored Capillary)

| Actuator | | Replacement Thermal Element | | | | | | | | | |
|--------------------------------------------------------------|------------------|-----------------------------|------------------------|----------------|---------------------|------------------------------|------------------------------|------------------------------|-----|-----------|----------|
| Part Number | Unit Range °F | Bulb Style | Element Range °F | Letter Code | Maximum Temp. °F | Part Number 10' Capillary | Part Number 20' Capillary | Part Number 45' Capillary | | | |
| MU-46102, 46502, 47102, 47502, 48102, 48202, 48502, 48602 | 10 to 90 | | 0 to 160 | A | 230 | DYDK-46-3 | DYDK-46-6 | XYDK-636 | | | |
| MU-46103, 46503, 47103, 47503, 48103, 48203, 48503, 48603 | 50 to 130 | Straight | Straight 3/8" × 9-1/2" | A | 230 | D1DK-40-3 | D1DI(-40-0 | X1510-000 | | | |
| MU-46104, 46504, 47104, 47504, 48104, 48204, 48504, 48604 | 100 to 180 | | | | | | 9-1/2" | c | 320 | DYDK-46-4 | XYDK-812 |
| MU-46105, 46505, 47105, 47505, 48105, 48205, 48505, 48605 | 150 to 230 | | 90 10 250 | 90 10 250 | 520 | D10K-40-4 | XIDN-01Z | ATBIN-007 | | | |
| MU-46302, 47302, 48302, 48402, MU-21302 | 10 to 90 | Averaging 3/16"× | 0 to 160 | А | 230 | DYDK-59-021 | DYDK-59-071 | _ | | | |
| MU-46303, 47303, 48303, 48403 | 50 to 130 | 52" | | ! | | | | | | | |

Thermal Elements for Unit Ventilator Actuators with Thermal Elements on the Actuator

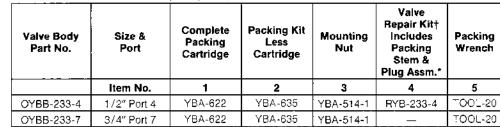
| Type Control | Description of Thermal Element | Part Number |
|--------------|--------------------------------------|-------------|
| Room control | Single discharge bulb | DYDK-96-12 |
| Unit control | Dual bulb (discharge and return air) | DYDK-97-12 |

Valve/Electric-Pneumatic Relay

OYBB-233 Series

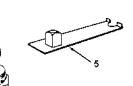
For Use With: VA-2402; VK-2454, VK-2455; VP-2452; VU-85, VU-2452;

OYBB-242, 257, 258, 259



[†]Instructions included with kit.

^{*} For best results apply a light coating of silicone grease to valve stem and inside of packing cartridge.




OYBB-233

Replacement coils.

| Part Number | Description |
|-------------|------------------|
| K527-24 | 24 Vac coil |
| K527-24 DC | 24 Vdc coil |
| K527-110 | 110 Vac coil |
| K527-230 | 208-240 Vac coil |

R527 Series



RKS-1001 RKS-2001 RKS-3002 RKS-4002 RKSR-4000

AT-523-011 Relay Repair Kit

| Item No. | Description | Quantity in Kit |
|-------------|---------------------|--------------------|
| 14 | Back Gasket | 4 |
| 33 | Pilot Diaphragm | 11 |
| 35 | Branch Diaphragm | 1 |
| 47 | Main Valve | 1 |
| 50 | Feed Back Diaphragm | . 1 |
| 54 | Valve Spring | 1 |
| 64 | Filter | 2 |
| 66 | Filter | 2 |
| 79 | Pilot Spring | 1 |

AT-523-020 Nozzle Kit

| Item No. | Description | Quantity in Kit |
|-------------|---------------------|--------------------|
| 20 | Washer | 2 |
| 21 | Spring | 1 |
| 39 | Screw | 2 |
| 56 | D.A. Nozzle Bracket | 1 |
| 57 | D.A. Nozzie | 1 |
| 65 | Nut | 1 |
| 67 | "O" Ring | 1 |

AT-523-030 Input Diaphragm Kit

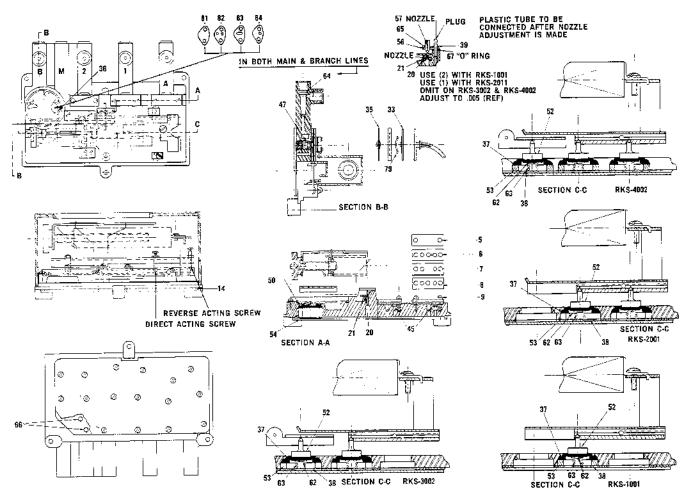
| 37 | Diaphragm | 3 |
|----|---------------|---|
| 38 | Wave Spring | 3 |
| 52 | Piston | 3 |
| 53 | Spacer | 3 |
| 62 | Diaphragm Cup | 3 |
| 63 | Spring | 3 |

AT-524-010 Input Restriction Kit

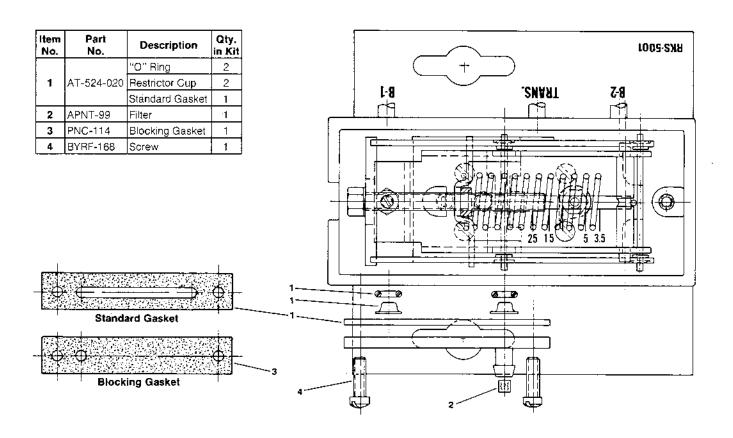
| Item No. | Description | Quantity in Kit |
|-------------|------------------|--------------------|
| 5 | Clamp Plate | 1 |
| 6 | Gasket | 1 |
| 7 | Restrictor Plate | 1 |
| 8 | Gasket | 1 |
| 9 | Screw | 2 |
| 45 | Filter | ī |

AT-528 Pilot Restrictor Kit

| 81 | Clamp Plate | 1 |
|----|------------------|-----|
| 82 | Gasket | 1 |
| 83 | Gasket | 1 |
| 84 | Restrictor Plate | 1 - |
| 36 | Screw | 2 |



RKS-5001-0-1



Switches

Selector switches.

| Part No. | Description |
|----------|-------------|
| K550 | Switch knob |
| K551 | Lock nut |



\$510 \$511 \$520 \$530 \$540

Program switch assembly.

| Item No. | Part No. | Description |
|----------|----------|-------------|
| 1 | CYZP-401 | Switch |



SP-4 thru SP-40 SP-10000 Series SP-20000 Series SP-30000 Series (except SP-36072) SP-40000 Series

| Part No. | Description | For Use with |
|----------|---------------------|---------------------|
| 6-441 | Cover screw | All |
| 6-534 | 1 mm feedback ball | T12, T13 only |
| 6-535 | 1/16" feedback ball | All except T12, T13 |

T1X T2X T3X

| Part No. | Description |
|----------|------------------------------------------------------------------------------------------|
| 100-50 | R.A. sensor for T460 or T462. Grey in color. Transmits 12 to 4 psi from 65 to 85°F. |
| 100-51 | D.A. sensor for T461 and T463, Black in color, Transmits 4 to 12 psi from 65 to 85°F. |
| C13-42 | Replacement cover |
| 220-07 | Mounting bracket |

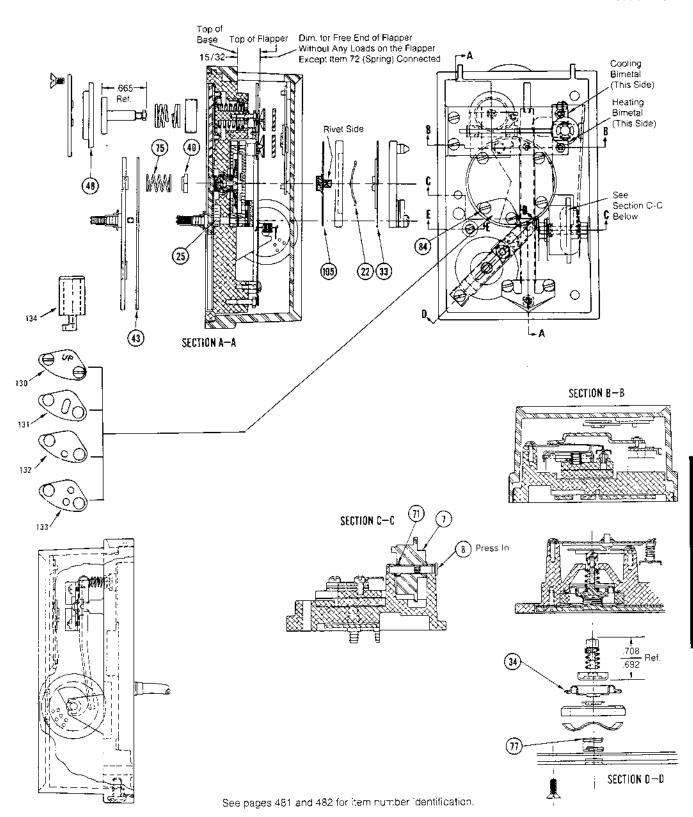
T460 T461 T462 T463

Contact covers.

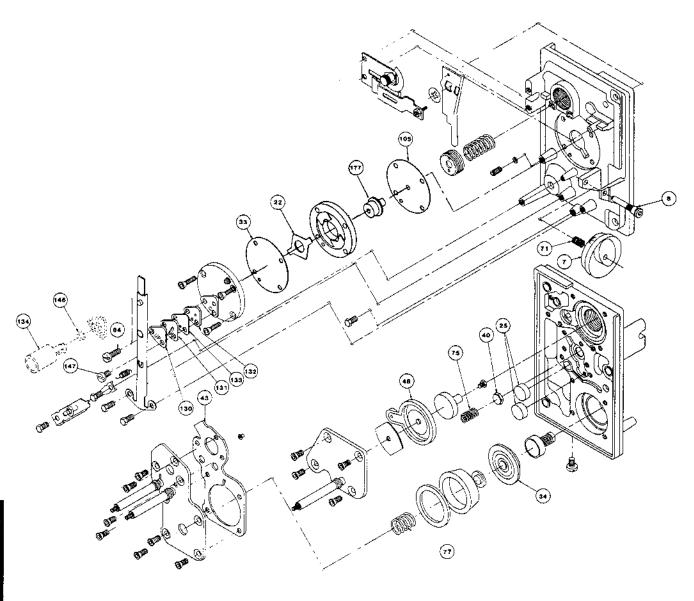
| Part Number | Plastic Contact Cover |
|--------------------------------------------|--------------------------|
| TA-101, TA-151, TA-115X | |
| TC-154, TC-164, TC-115X, TC-1161 | JYDA-73 |
| TP-101, TP-103, TP-101X, TP-103X, TP-101XX | |
| TPC-1XXXX | JYDA-73 requires (2) |

TA-101 TA-1101 TP-1XX TC-1XX TC-115X TC-116X TP-10X TP-10XX TP-101XX TPC-1XXXX

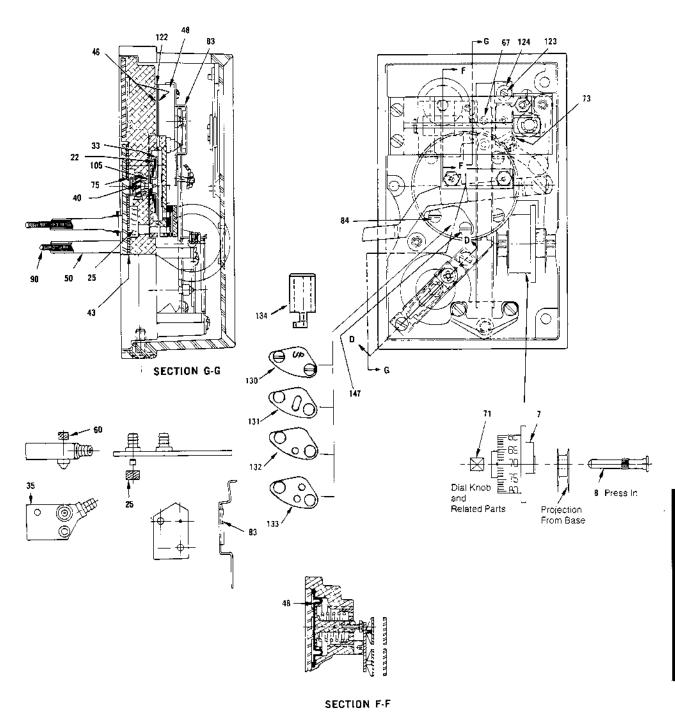
TK-100X TK-110X TK-12X1 TKR-1001 TKR-1101



TK-1X7X

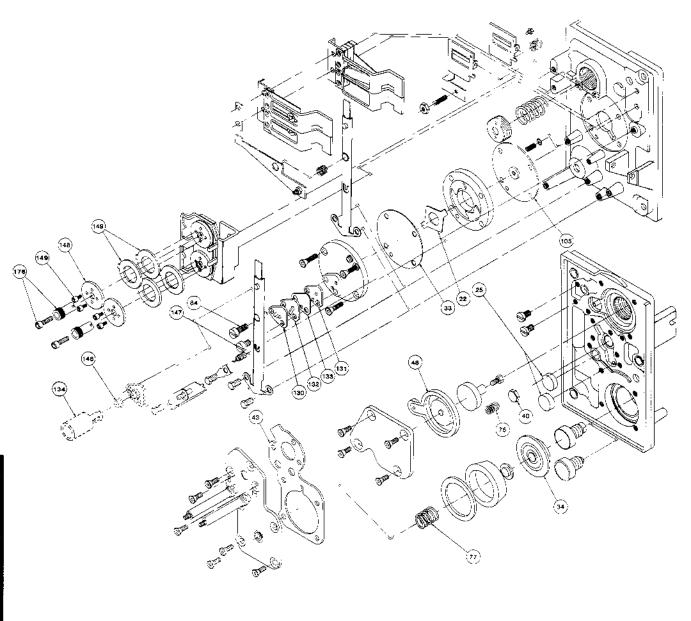


TK-13XX TK-16XX



See pages 481 and 482 for item number identification.

TK-17XX TK-18XX



AT-520-011-1 Relay Repair Kit

TOOL-115 (Torx T-8 screwdriver or offset wrench)

is required to install this kit for thermostats manufactured after 1-1-81.

| Item | | | | Quanti | ty Used | Description | | Quantity | | |
|-------|------|------|------|--------|---------|-------------|------|----------|----------------------------|--------|
| No. | 100X | 110X | 12X1 | 13XX | 16XX | 1X7X | 17XX | 18XX | Description | in Kit |
| 22 | 1 | 1 | 1 | 1 | 1 | 1 | 1 | t | Pilot Diaphragm Spring | 1 |
| 25 | 2 | 2 | 2 | 2 | 2 | 2 | 2 | 2 | Main Filter, Branch Filter | 2 |
| 33† | 1 | 1 | 1 | 1 | 1 | 1 | 1 | 1 | Pilot Diaphragm Assembly | 1 |
| 34 | 1 | 1 | 1 | 1 | 1 | 1 | 1 | 1 | Feedback Diaphragm | 1 |
| 40 | 1 | 1 | 1 | 1 | 1 | 1 | 1 | 1 | Main Valve Plug | 1 |
| 43 | 1 | 1 | 1 | 1 | 1 | 1 | 1 | 1 | Back Gasket | 1 |
| 48 | N/A | N/A | 1 | 1 | 1 | 1 | 1 | N/A | Switch Over Diaphragm | 1 |
| 75 | 1 | 1 | 1 | 1 | 1 1 | 1 | 1 | 1 | Main Valve Spring | 1 |
| 77 | 1 | 1 | 1 | 1 | , 1 | 1 | 1 | 1 1 | Feedback Spring | 1 |
| 105*† | 1 | 1 | 1 | 1 | , 1 | 1 | 1 | 1 1 | Branch Diaphragm Assembly | 1 |
| 177*† | 1 | 1 | 1 | 1 | 1 | 1 | 1 | 1 | Vent Nozzle | 1 |

^{*} Part numbers 105 and 177 were factory assembled as one part before 10-1-88.

AT-520-040 Replacement Setpoint Knob Kit

| Item |] | | Quanti | Description | Quantity | | | |
|------|------|------|--------|-------------|----------|------|-------------|--------|
| No. | 100X | 110X | 12X1 | 13XX | 16XX | 1X7X | Description | in Kit |
| 7 | 2 | 2 | 2 | 2 | 2 | 2 | Dial Knob | 2 |
| 8 | 1 | 1 | 1 | 1 | 1 | 1 | Dial Pin | 11 |
| 71 | 1 | 1 | 1 | 1 | 1. | 1 | Dial Spring | 1 |

AT-521-010, TK-16XX Replacement Auxiliary Nozzle Kit

| | · | - |
|-------------|-------------------------|-----------------|
| Item No. | Description | Quantity in Kit |
| 35 | Nozzle Block Assembly | _ 1 |
| 83 | Fiapper Assembly | 1 |
| 46 | Restriction Gasket | 2 |
| 50 | Air Tube | 1 |
| 60 | Filter | 1 |
| 73 | Tube Clamp | 1 |
| 122 | Restrictor Plate | 1 |
| 90 | Air Tube Support Spring | 1 |
| 67 | Nozzle Block Mtg. Screw | 1 |
| 123 | Nozzle Block Mtg. Screw | 1 _ |
| 124 | Washer | 1_ |

PKG-1052 Mounting Hardware Kit for TK-17XX, TK-18XX

| Description | Quantity in Kit |
|----------------------------------|--------------------|
| Mounting Bracket | 1 |
| External Setpoint Knobs | 2 |
| Setpoint Knob Screws | 2 |
| Thermostat Mounting Screws | 3 |
| Mounting Bracket Mounting Screws | 2 |

PKG-1019 Mounting Hardware Kit

| | | Quantit | y Used | Description | Quantity | | |
|------|------|---------|--------|-------------|----------|-------------------------|-----|
| 100X | 110X | 12X1 | 13XX | 16XX | 1X7X | Description in Ki | |
| 1 | 1 | 1 | 1 | | 1 | Mounting Bracket | 1 |
| 2 | 2 | 2 | 2 | 2 | 2 | Dial Pins | 2 . |
| 3 | 3 | 3 | 3 | 3 | 3 | Thermostat Mtg. Screw | 3 |
| 2 | 2 | 2 | 2 | 2 | 2 | Mtg. Bracket Mtg. Screw | 2 |

[†]Part numbers 33, 105 and 177 must be replaced as a set.

AT-527 Pilot Restrictor Kit for Aspirated (-600) Models

| Item | | | | Quanti | ty Used | Description | Quantity | | | |
|------|------|------|------|--------|---------|-------------|----------|------|---------------------------|--------|
| No. | 100X | 110X | 12X1 | 13XX | 16XX | 1X7X | 17XX | 18XX | Description | in Kit |
| 130 | 1 | 1 | 1 | 1 | 1 | 1 | 1 | 1 | Clamp Plate | 1 |
| 131 | 1 | 1 | 1 | 1 | 1 | 1 | 1 | 1 | Gasket | 1 |
| 132 | 1 | 1 | 1 | 1 | 1 | 1 | 1 | 1 | Gasket | 1 |
| 133 | 1 | 1 | 1 | 1 | 1 | 1 | 1 | 1 | Restrictor Plate | 1 |
| 134 | 1 | 1 | 1 | 1 | 1 | 1 | 1_1_ | 1 | Aspirating Tube | 1 |
| 146 | 1 | 1 | 1 | 1 | 1 | 1 | 1 | 1 | Aspirating Restrictor Cup | 1 |
| 84 | 1 | 1 | 1 | 1 | 11 | 1 | 1 | 1 | Screw | 1 |
| 147 | 1 | 1 | 1 | 1 | 1 | 1 | 1 | 1 | Screw | 1 |

AT-528 Pilot Restrictor Kit for Non-Aspirated Models

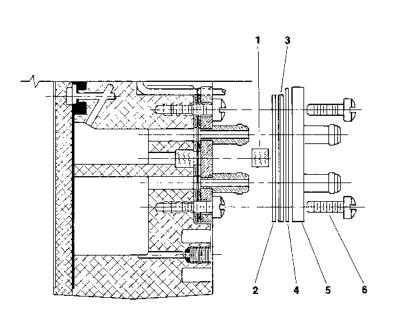
| Item | | | | Quantit | ty Used | D | Quantity | | | |
|------|------|------|------|---------|---------|------|----------|------|------------------|--------|
| No. | 100X | 110X | 12X1 | 13XX | 16XX | 1X7X | 17XX | 18XX | Description | in Kit |
| 130 | 1 | 1 | 1 | 1 | 1 | 1 | 1 | 1 | Clamp Plate | 1 |
| 131 | 1 | 1 | 1 | 1 | 1 | 1 | 1 | 1 | Gasket | 1 |
| 132 | 1 | 1 | 1 | 1 | 1 | 1 | 1 | 1 | Gasket | 1 |
| 133 | 1 | 1 | 1 | 1 | 1 | 1 | 1 | 1 | Restrictor Plate | 1 |
| 84 | 1 | 1 | 1 | 1 | 1 | 1 | 1 | 1 | Screw | 1 |
| 147 | 1 | 1 | 1 | 1 | 1 | 1 | 1 | 1 | Screw | 1 |

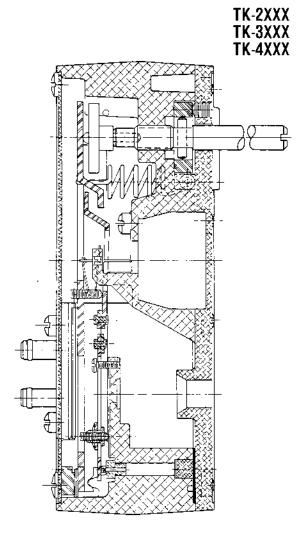
TK-17XX, TK-18XX Setpoint Scale Replacement Kits

| ltem No. | Description | Part No. | Quantity in Kit | |
|-------------|-----------------------------------|---------------|--------------------|--|
| 148 | Setpoint Scale 45-75°F (7-24°C) | APNT-941-10 | 1 | |
| 148 | Setpoint Scale 75-45°F (24-7°C) | APNT-941-20 | 1 | |
| 148 | Setpoint Scale 55-85°F (13-29°C) | APNT-941-30 | 1 | |
| 148 | Setpoint Scale 85-55°F (29-13°C) | APNT-941-40 1 | | |
| 148 | Setpoint Scale 75-105°F (24-41°C) | APNT-941-50 | 1 | |
| 148 | Setpoint Scale 105-75°F (41-24°C) | APNT-941-60 | 1 | |
| 148 | Setpoint Scale 35-65°F (2-18°C) | APNT-941-70 | 1 | |
| 148 | Setpoint Scale 65-35°F (18-2°C) | APNT-941-80 | 1 | |
| 149 | Dial Stops and Screws | AT-35 | 25 ea. | |
| 176 | External Dial Adjustment Kits | AT-37 | 25 ea. | |

AT-529 Restrictor Kit

| Item No. | Description | Quantity in Kit | | |
|-------------|-------------------|--------------------|--|--|
| 1 | Filter | 2 | | |
| 2 | Restrictor Gasket | 1 | | |
| 3 | Restrictor | 1 | | |
| 4 | Restrictor Gasket | 1 | | |
| 5 | Air Connector | 1 | | |
| 6 | Screws | 2 | | |





AT-520-011 Relay Repair Kit

| item No. | Quantity in Kit | Description |
|-------------|-----------------|--------------------------|
| 3 , | † | Branch Diaphragm |
| 18 | 1 | Main Valve |
| 19 | 1 | Valve Spring |
| 21 | 11 | Branch Filter |
| 22 | 1 | Pilot Diaphragm Spring |
| 23 | 1 | Gasket |
| 26 | 1 | Main Fifter |
| 27 | _ 1 | Pilot Diaphragm Assembly |
| 61 | 1 | Gasket |
| 65 | f | Feedback Diaphragm |
| 67 | 1 | Feedback Spring |

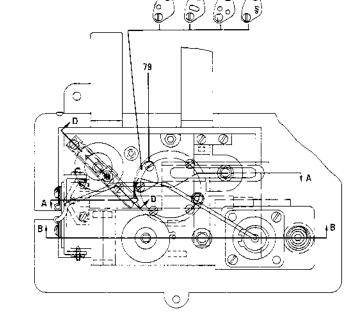
| Thermal | Elements | 6' | Capillary |
|---------|----------|----|-----------|
| | | | |

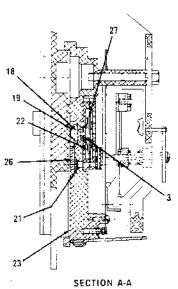
| 100 | 1 | DYDK-99-011 (Used on TK-6000) |
|-----|---|-------------------------------|
| 100 | 1 | DYDK-77-031 (Used on TK-8000) |



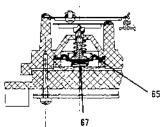
| ltem No. | Quantity in Kit | Description |
|-------------|-----------------|------------------|
| 110 | 1 | Clamp Plate |
| 111 | 1 | Gasket |
| 112 | 1 | Gasket |
| 113 | 1 | Restrictor Plate |
| 79 | 2 | Screws |

TK-6024 TK-6124 TK-8024 TK-8124

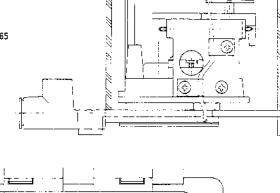


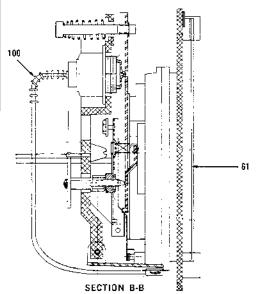


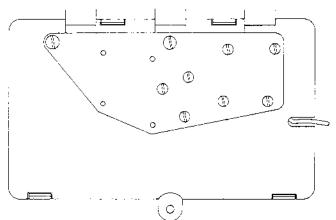




SECTION D-D







REPLACEMENT THERMAL ELEMENTS for TC-2XX, 3XX, 4XX; TK-6XXX, 7XXX, 8XXX; TP-2XX, 3XX, 4XX

Thermal Element Letter Code Identification (located on bellows cup)

| Letter Code | Range °F | Letter Code | Range | Range Letter Code | |
|----------------|----------|----------------|-----------------------------|----------------------|----------|
| A | 0-160 | E | 1:1 ratio | М | -40-÷120 |
| В | 50-210 | G | 1:1-1/2 ratio | 0 | 50-280 |
| С | 90-250 | Н | 1-1/2:1 ratio | Р | 120-280 |
| D | 190-350 | J K | 3-1/2:1 ratio 12:1 ratio | R | -40-280 |

Thermal Elements for Bulb Thermostats with Plain Capillary

| Contr | Control | | Replacement Thermal Element | | | | | | | | |
|--------------------------------------|------------------|----------------------------|-----------------------------|----------------|---------------------------------------|-----------------------------|------------------------------|--|--|--|--|
| Part Number | Unit Range °F | Bulb Style | Element Range °F | Letter Code | Maximum Temp. °F | Part Number 6' Capillary | Part Number 20' Capillary | | | | |
| TP-201 TC-201 TC-251 TC-281 | -40 to 40 | | -40 to 120 | м | 190 | DYDK-36-1 | XYDK-938 | | | | |
| TK-6XX5 Series | -20 to 120 | | | | | | | | | | |
| TK-6024 TK-6124 | -20 to 240 | | -40 to 280 | Ř | 310 | DYDK-99-11 | _ | | | | |
| TP-202 TC-202 TC-252 TC-282 | 10 to 90 | Straight 3/8"× | 0 > 400 | | 000 | EVEN 00 0 | S VSV 00 0 | | | | |
| TP-209 TP-203 TC-203 TC-253 | 50 to 130 | 9-1/2" | 0 to 160 | A | 230 | DYDK-36-2 | DYDK-36-9 | | | | |
| TP-204 TC-204 | 100 to 180 | | | | | | XYDK-808 | | | | |
| TP-205 TC-205 | 150 to 230 | | 90 to 250 | С | 320 | DYDK-36-3 | | | | | |
| TK-6XX7 Series | 100 to 240 | | | <u> </u> | | | | | | | |
| TP-301 TC-301 | -40 to 40 | | -40 to 120 | M: | 190 | DYDK-22-031 | _ | | | | |
| TK-7XX5 Series | -20 to 120 | | | <u> </u> | | | | | | | |
| TP-302 TC-302 | 10 to 90 | | | | | | | | | | |
| TP-303 TC-303 TP-307 | 50 to 130 | Coiled 3/4" × 7-1/2" | 0 to 160 | A | 230 | DYDK-22-011 | DYDK-22-051 | | | | |
| TP-304 TC-304 | 100 to 180 | | | | | DYDK-22-021 | XYDK-674-1 | | | | |
| TP-305 TC-305 | 150 to 230 | | 90 to 250 | C | 320 | | | | | | |
| TK-7XX7 Series | 100 to 240 | | | <u> </u> | | | | | | | |
| TP-401 TC-401 | -40 to 40 | | -40 to 120 | M | 190 | DYDK-59-041 | XYDK-1087-1 | | | | |
| TK-8XX5 Series | -20 to 120 | | | <u> </u> | | | | | | | |
| TK-8024 TK-8124 | -20 to 240 | | -40 to 280 | R | 310 | DYDK-77-31 | DYDK-77-20 | | | | |
| TP-402 TC-402 | 10 to 90 | Averaging | 0 to 160 | | 220 | DVDV 50.044 | DVDV 50 061 | | | | |
| TP-403 TC-403 | 50 to 130 | 3/16" × 52" | 0 to 160 | A | 230 | DYDK-59-011 | DYDK-59-061 | | | | |
| TP-404 TC-404 | 100 to 180 | | | | | | | | | | |
| TP-405 TC-405 | 150 to 230 | | 90 to 250 | С | 320 | XYDK-814-1 | _ | | | | |
| TK-8XX7 Series | 100 to 240 | | | <u> </u> | • • • • • • • • • • • • • • • • • • • | | | | | | |

Continued from preceding page.

REPLACEMENT THERMAL ELEMENTS for TC-2XX, 3XX, 4XX; TP-2XX, 3XX, 4XX

Thermal Elements for Bulb Thermostats with Armored Capillary

| Con | itrol | | Replacement Thermal Element | | | | | | | | |
|----------------------------|------------------|------------------------------|-----------------------------|----------------|---------------------|------------------------------|------------------------------|------------------------------|--|--|--|
| Part Number | Unit Range °F | Bulb Style | Element Range °F | Letter Code | Maximum Temp. °F | Part Number 10' Capillary | Part Number 20' Capillary | Part Number 45' Capillary | | | |
| TP-221 TC-221 TC-271 | 0 to 160 | | 0 to 160 | A | 230 | DYDK-46-3 | DYDK-46-6 | XYDK-636 | | | |
| TP-222 TC-222 TC-272 | 90 to 250 | Straight 3/8" × 9-1/2" | 90 to 250 | O | 320 | DYDK-46-4 | XYDK-812 | XYDK-607 | | | |
| TP-223 TC-223 TC-273 | 190 to 350 | | 190 to 350 | D | 420 | DYDK-46-5 | XYDK-905 | – . | | | |
| TP-321 TC-321 TC-371 | 0 to 160 | | 0 to 160 | A | 230 | DYDK-45-011 | XYDK-913-1 | _ | | | |
| TP-322 TC-322 TC-372 | 90 to 250 | Coiled 3/4" × 7-1/2" | 90 to 250 | C | 320 | DYDK-45-021 | XYDK-674-1 | XYDK-1016-1 | | | |
| TP-233 TC-323 | 190 to 350 | | 190 to 350 | D | 420 | DYDK-45-031 | XYDK-843-1 | | | | |
| TP-421 TC-421 | 0 to 160 | Averaging | 0 to 160 | А | 230 | DYDK-59-021 | DYDK-59-071 | _ | | | |
| TP-422 TC-422 | 90 to 250 | 3/16" × 52" | 90 to 250 | O | 320 | DYDK-59-081 | XYDK-833-1 | XYDK-557-1 | | | |

Thermal Elements for Bulb Thermostats with Dual Bulbs

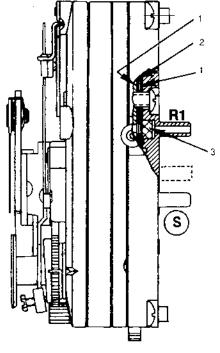
| C | ontrol | | | Element | | | |
|----------------------------|------------|----------------|---------------------------|-----------------------------------|--------------------------------|----------------|-------------|
| Part Number | Ratio | Letter Code | Capillary | Inside Bulb | Outside Bulb | Part Number | |
| TP-231 TC-231 TC-261 | 1 to 1-1/2 | G | 30' out 15' in | 3/8"×8-1/4" | 3/8"×11-1/4" | DYDK-39-2 | |
| TP-232 TC-232 TC-262 | 1 to 1 | E | 30' out 15' in | 3/8"×9-1/2" | 3/8" × 9-1/2" | DYDK-38-1 | |
| TP-233 TC-233 TC-263 | 1-1/2 to 1 | H | . 30′ out . 15′ in | 3/8"×11-1/4" | 3/8"×8-1/4" | DYDK-39-1 | |
| TP-332 | 1 to 1 | E | | | 3/8" × 9-1/2" | DYDK-60-011 | |
| TP-333 | 1-1/2 to 1 | Н | 15' ea. | 15' ea. | Coiled 3/4" dia. | 3/8" × 8" | DYDK-61-011 |
| TP-335 | 3-1/2 tc 1 | J | - | 0) + Qia. | 1/4"×7" | DYDK-63-011 | |
| TP-338 | 12 to 1 | К | 3' return 4' discharge | Discharge air 5/8" dia. coiled | Return air 3/4" dia. coiled | DYDK-85-012 | |
| TP-431 | 1 to 1-1/2 | G | • | <u> </u> | 3/8" × 9-1/2" | XYDK-596-1 | |
| TP-432 | 1 to 1 | E | - 4.51.64 | Long | 3/8"×8" | XYDK-803-1 | |
| TP-433 | 1-1/2 to 1 | Н | - 15' ea. | 3/16" dia. | 3/8" × 6-1/4" | XYDK-825-1 | |
| TP-435 | 3-1/2 to 1 | J | _ | ! | 1/4" × 6" | XYDK-566-1 | |

TK-1XXXX TK-5XXXX

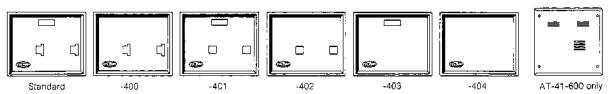
AT-525-4 replacement restrictor kit (package of 10 sets).

| Item No. | Description |
|----------|-----------------------------|
| 1 | Upper and lower gaskets (2) |
| 2 | Restrictor |
| 3 | Filters (2) |

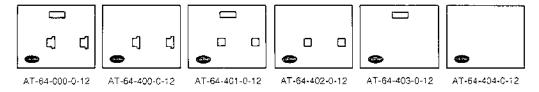




Typical of: AT-41, AT-42 covers



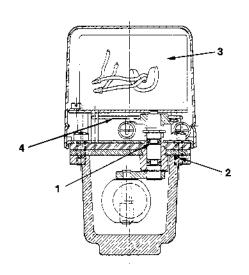
Typical of: AT-64 cover plates (in packages of 12) brushed bronze



| | Standard | -400 | -401 | -402 | -403 | -404 | | Mounting |
|-------------------------------------------|---------------------------------|---------------------------------|---------------------------------|---------------------------------|---------------------------------|---------------------------------|--------------------------|------------------------------------|
| Part No. | Plastic Cover (Cover Plate*) | Plastic Cover (Cover Plate*) | Plastic Cover (Cover Plate*) | Plastic Cover [Cover Plate*] | Plastic Cover (Cover Plate*) | Plastic Cover (Cover Plate*) | Aspirated Metal Cover | Hardware Kits for Non-aspirated |
| TK-10XXX, TK-11XXX, TK-50XXX, TK-51XXX | AT-41 (AT-64-000-0-12) | AT-41-400 (AT-64-400-12) | AT-41-401 (AT-64-401-12) | AT-41-402 (AT-64-402-12) | AT-41-403 (AT-64-403-12) | AT-41-404 (AT-64-404-12) | AT-41-600 | AT-40 |
| TK-13XXX, TK-14XXX | AT-42 (AT-64-000-0-12) | AT-42-400 (AT-64-400-12) | AT-42-401 (AT-64-401-12) | AT-42-402 (AT-64-402-12) | AT-42-403 (AT-64-403-12) | AT-42-404 (AT-64-404-12) | | 7 41-40 |

For aspirating type TK-XXXXX-600 an AT-510 aspirating box must be ordered separately.

| Item No. | Part No. | Description |
|----------|------------|---------------------------------|
| 1 | BYRZ-194 | "O" Ring (2 required per valve) |
| 2 | BYRZ-195 | "O" Ring |
| | CDFC-38-10 | Motor, 24 Vac 50/60 Hz |
| 3 | CDFC-38-20 | Motor, 120 Vac 50/60 Hz |
| | CDFC-38-30 | Motor, 240 Vac 50/60 Hz |
| 4 | CDFC-52 | Quadrant Gear Lever |



VA-1203 VA-1403 VA-3203 VA-3403

VB-111 Series Union End Valves

For Use With: VA-11, VA-1100, VA-1102, VA-1112;

VK-1114, VK-1115; VP-1112; VU-84, VU-1112; YBA-530, 531, 532, 533, 541, 542, 543, 544,

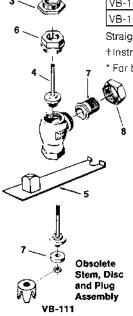
565, 566, 567, 568, 569, 570

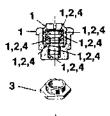
| Valve Body Part No. | Size & Port | Cartridge & Packing Assm. | Packing Kit Less Cartridge | Actuator Mounting Nut | Valve Repair Kit† Includes Packing Stem & Plug Assm.* | Packing Wrench | Bonnet | Tailpiece | Union Nut |
|------------------------|----------------|------------------------------------|-------------------------------------|-----------------------------|----------------------------------------------------------------------|-------------------|-----------|-------------------|--------------|
| | Item No. | 1 | 2 | 3 | 4 | 5 | 6 | 7 | 8 |
| VB-111-0-X-1 | 1/2" Port 1 | YBA-622 | YBA-635 | YBA-514-1 | RYB-111-1 | TOOL-20 | YBA-516-1 | YBA-525-4 | YBA-526-4 |
| VB-111-0-X-2 | 1/2" Port 2 | YBA-622 | YBA-635 | YBA-514-1 | RYB-111-2 | TOOL-20 | YBA-516-1 | YBA-525 -4 | YBA-526-4 |
| VB-111-0-X-3 | 1/2" Port 3 | YBA-622 | YBA-635 | YBA-514-1 | RYB-111-3 | TOOL-20 | YBA-516-1 | YBA-525 -4 | YBA-526-4 |
| VB-111-0-X-4 | 1/2" Port 4 | YBA-622 | YBA-635 | YBA-514-1 | RYB-111-4 | TOOL-20 | YBA-516-1 | YBA-525 -4 | YBA-526-4 |
| VB-111-0-X-5 | ¾" Port 5 | YBA-622 | YBA-635 | YBA-514-1 | RYB-111-5 | TOOL-20 | YBA-516-1 | YBA-525-7 | YBA-526-7 |
| VB-111-0-X-6 | ¾" Port 6 | YBA-622 | YBA-635 | YBA-514-1 | RYB-111-6 | 700L-20 | YBA-516-1 | YBA-525-7 | YBA-526-7 |
| VB-111-0-X-7 | 1" Port 7 | YBA-622 | YBA-635 | YBA-514-1 | RYB-111-7 | TOOL-20 | YBA-528 | YBA-525-8 | YBA-526-8 |
| VB-111-0-X-8 | 1" Port 8 | YBA-622 | YBA-635 | YBA-514-1 | RYB-111-8 | TOOL-20 | YBA-528 | YBA-525-8 | YBA-526-8 |
| VB-111-0-X-9 | 1¼" Port 9 | YBA-622 | YBA-635 | YBA-514-1 | RYB-111-9 | TOOL-20 | YBA-528 | YBA-525-9 | YBA-526-9 |

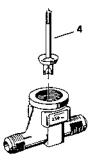


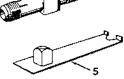
[†]Instructions included with kit.

^{*} For best results apply a light coating of silicone grease to valve stem and inside of packing cartridge.









VB-121 Series SAE Flared Valves

For Use With: VA-12, VA-1210, VA-1212;

VK-1214, VK-1215; VP-1212; VU-86, VU-1212;

YBA-546, 571, 572, 573, 574, 575, 576, 585, 586, 588, 589, 590, 591

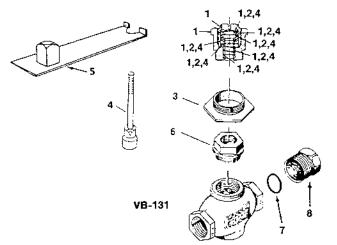
| Valve Body Part No. | A PACKI | | Packing Kit† Less Cartridge | Actuator Mounting Nut | Valve Repair Kit† Includes Packing Stem & Plug Assm.* | Packing Wrench |
|------------------------|-------------|---------|-----------------------------------|-----------------------------|----------------------------------------------------------------------|-------------------|
| - " | Item No. | 1 | 2 | 3 | 4 | 5 |
| VB-121-0-X-1 | 1/2" Port 1 | YBA-622 | YBA-635 | YBA-514-1 | RYB-121-1 | TOOL-20 |
| VB-121-0-X-2 | 1/2" Port 2 | YBA-622 | YBA-635 | YBA-514-1 | RYB-121-2 | TOOL-20 |
| VB-121-0-X-3 | 1/2" Port 3 | YBA-622 | YBA-635 | YBA-514-1 | RYB-121-3 | TOOL-20 |

Straightway X = 4 Angle X = 3

Packing can be used to repack all valves of this type with $1/4^{\prime\prime}$ dia, valve stems. Instructions included with kit.

* For best results apply a light coating of silicone grease to valve stem and inside of packing cartridge.





VB-131 Series Inverted Flare Valves

For Use With: VA-1300, VA-1302, VA-1312;

VK-1314, VK-1315; VP-1312, VU-1312;

DYBB-208, 209, 268, 282, 306, 307, 308,

309, 310, 311;

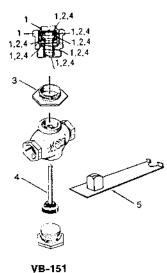
YBA-595, 596, 597, 602, 603, 604, 605,

606, 607, 608, 609, 610

| Valve Body Part No. | Valve Body Description | Cartridge & Packing Assembly | Packing Kit† Less* Cartridge | Actuator Mounting Nut | Valve Repair Kit† Includes Packing Stem & Plug Assm.* | Packing Wrench | Bonnet | "O" Ring | Mating Inverted Flare Nut (Not Included with Valve) |
|------------------------|---------------------------|------------------------------------|---------------------------------------|-----------------------------|----------------------------------------------------------------------|-------------------|-----------|-------------|-----------------------------------------------------|
| | Item No. | 1 | 2 | 3 | 4 | 5 | 6 | 7 | 8 |
| VB-131-1-4-1 | Stwy. N.O. | YBA-622 | YBA-635 | YBA-514-1 | RYB-131-1 | TOOL-20 | | 8YRZ-117 | DYBB-249 |
| VB-131-1-4-2 | Stwy. N.O. | YBA-622 | YBA-635 | YBA-514-1 | RYB-131-2 | TOOL-20 | | BYRZ-117 | DYBB-249 |
| VB-131-1-4-3 | Stwy. N.O. | YBA-622 | YBA-635 | YBA-514-1 | RYB-131-3 | TOOL-20 | | BYRZ-117 | DYBB-249 |
| VB-131-1-4-5 | Stwy. N.O. | YBA-622 | YBA-635 | YBA-514-1 | RYB-131-5 | TOOL-20 | YBA-516-1 | BYRZ-110 | DYBB-251 |
| VB-131-1-4-6 | Stwy. N.O. | YBA-622 | YBA-635 | YBA-514-1 | RYB-131-6 | TOOL-20 | YBA-516-1 | BYRZ-110 | DYBB-251 |
| VB-131-2-4-4 | Stwy. N.C. | YBA-622 | YBA-635 | YBA-514-1 | RYB-314-4 | TOOL-20 | | BYRZ-117 | DYBB-249 |
| VB-131-2-4-7 | Stwy. N.C. | YBA-622 | YBA-635 | YBA-514-1 | RYB-314-7 | TOCL-20 | | BYRZ-110 | DYBB-251 |
| VB-131-1-3-4 | Angle N.O. | YBA-622 | YBA-635 | YBA-514-1 | RYB-314-4 | TOOL-20 | | BYRZ-117 | DYBB-249 |
| VB-131-1-3-7 | Angle N.O. | YBA-622 | YBA-635 | YBA-514-1 | RYB-314-7 | TOOL-20 | | BYRZ-110 | DYBB-251 |
| VB-131-2-3-4 | Angle N.C. | YBA-622 | YBA-635 | YBA-514-1 | RYB-314-4 | TOOL-20 | | BYRZ-117 | DYBB-249 |
| VB-131-2-3-7 | Angle N.C. | YBA-622 | YBA-635 | YBA-514-1 | RYB-131-7 | TOOL-20 | | BYRZ-110 | DYBB-251 |

^{*}Instructions included with kit.

^{*} For best results apply a light coating of silicone grease to valve stem and inside of packing cartridge.



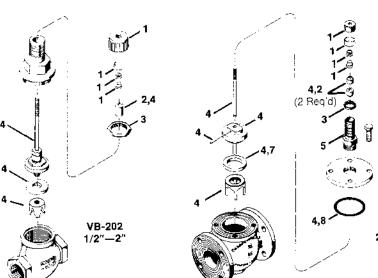
VB-151 Series N.C. Globe Screwed Valves

For Use With: VA-1512; VK-1514, VK-1515; VP-1512

| Valve Body Part No. | Size & Port | Cartridge & Packing Assembly | Packing Kit Less Cartridge | Actuator Mounting Nut | Valve Repair Kit† Includes Packing Stem & Plug Assm.* | Packing Wrench |
|------------------------|----------------|------------------------------------|----------------------------------|-----------------------------|----------------------------------------------------------------------|-------------------|
| | Item No. | 1 | 2 | 3 | 4 | 5 |
| VB-151-0-1-1 | 1/2" Port 1 | YBA-622 | YBA-635 | YBA-514-1 | RYB-151-1 | TOOL-20 |
| VB-151-0-1-2 | 1/2" Port 2 | YBA-622 | YBA-635 | YBA-514-1 | RYB-151-2 | TOOL-20 |
| VB-151-0-1-3 | 1/2" Port 3 | YBA-622 | YBA-635 | YBA-514-1 | RYB-151-3 | TOOL-20 |
| VB-151-0-1-4 | 1/2" Port 4 | YBA-622 | YBA-635 | YBA-514-1 | RYB-151-4 | TOOL-20 |
| VB-151-0-1-6 | 3/4" Port 6 | YBA-622 | YBA-635 | YBA-514-1 | RYB-15 <u>1</u> -6 | TOOL-20 |
| VB-151-0-1-7 | 3/4" Port 7 | YBA-622 | YBA-635 | YBA-514-1 | RYB-151-7 | TOOL-20 |
| VB-151-C-1-8 | 1" Port 8 | YBA-622 | YBA-635 | YBA-514-1 | RYB-151-8 | TOOL-20 |
| VB-151-0-1-9 | 1-1/4" Port 9 | YBA-622 | YBA-635 | YBA-514-1 | RYB-151-9 | TOOL-20 |

[†]Instructions included with kit.

^{*} For best results apply a light coating of silicone grease to valve stem and inside of packing cartridge.



VB-202 Series Two-Way Valves

For Use With:

VA-20, VA-2001, VA-2021; VC-20-100, VC-20-300, VC-20-600, VC-2004, VC-2005, VC-2006, VC-2007, VC-2024; VK-2025, VK-2027; VP-82-100, VP-82-300, VP-2024, VP-2025, VP-2026; VU-82, VU-2024; CYBC-372, 374, 375, 406, 408, 409; OYBB-109, 110, 115, 116

VB-202 2-1/2"—6"

| Valve Body Part Number | Size & Port | Packing Gland Nut and Follower Kit | Packing | Bracket Nut | Valve Repair Kit Includes Packing Stem & Plug Assembly Top Gasket | Bonnet | Disc | Top Plate Gasket |
|---------------------------|----------------|---------------------------------------------|-------------|----------------|-------------------------------------------------------------------------------|------------|-------------|------------------------|
| | Item No. | 1 | 2 | 3 | 4 | 5 | 7 | 8 |
| VB-202-0-1-2 | 1/2" Port 2 | OYB3-289 | FYBB-44-5 | OYBB-227 | RYB-202-2 | | | |
| VB-202-0-1-3 | 1/2" Port 3 | QYBB-289 | FY88-44-5 | OYBB-227 | RYB-202-3 | | | |
| VB-202-0-1-4 | 1/2" Port 4 | OYBB-289 | FYBB-44-5 | OYBB-227 | RYB-202-4 | | | |
| VB-202-C-1-7 | 3/4" Port 7 | OYBB-289 | FYBB-44-5 | OYBB-227 | RYB-202-7 | | | · |
| VB-202-0-1-8 | 1" Port 8 | OYBB-289 | FYBB-44-5 | OYBB-227 | RYB-202-8 | | | |
| VB-202-0-1-9 | 1-1/4" Port 9 | OYBB-289 | FYBB-44-5 | OYBB-227 | RYB-202-9 | | | |
| VB-202-0-1-10 | 1-1/2" Port 10 | OYBB-289 | FYBB-44-5 | OYBB-227 | RYB-202-10 | | | |
| VB-202-0-1-11 | 2" Port 11 | OYBB-289 | FYBB-44-5 | OYBB-227 | RYB-202-11 | | | |
| VB - 202-0-2-12 | 2-1/2" Port 12 | CYBC-533 | BYBB-156-3* | OYBB-227 | RYB-202-12 | CYBC-335-2 | CYBC-211-12 | BYRZ-13-12 |
| VB - 202-0-2-13 | 3" Port 13 | CYBC-533 | BYBB-156-3* | QYBB-227 | RYB-202-13 | CYBC-335-2 | CYBC-211-13 | BYRZ-13-13 |
| V3-202-0-2-14 | 4" Port 14 | CYBC-533 | BYBB-156-3* | OYBB-227 | RYB-202-14 | CYBC-335-2 | CYBC-211-14 | BYRZ-13-14 |
| VB-202-0-2-15 | 5" Port 15 | CYBC-534 | BYBB-280-1* | OYBB-225 | RYB-202-15 | CYBC-367-1 | BYBB-263-15 | BYRZ-13-15 |
| VB-202-0-2-16 | 6" Port 16 | CYBC-534 | BYBB-280-1* | OYBB-225 | RYB-202-16 | CYBC-367-1 | BYBB-263-16 | BYRZ-13-16 |

^{*}Two required per valve.





VB-212 Series Two-Way S/S Trim Valves

For Use With: VA-2101, VA-2121; VC-21-100, VC-21-300, VC-21-600, VC-2104, VC-2106, VC-2107, VC-2124; VK-2125, VK-2127;

VP-83, VP-2124; VU-2124; OYBB-113, 114, 119, 120

| Valve Body Part No. | Size & Port | Packing Gland Nut and Follower Kit | Packing | Bracket Nut | Valve Repair Kit† Includes Packing Stem & Plug Assm. | Removable Seat |
|------------------------|----------------|------------------------------------------------|-----------|----------------|---------------------------------------------------------------------|-------------------|
| _ | Item No. | 1 | 2 | 3 | 4 | 7 |
| VB-212-0-1-2 | 1/2" Port 2 | OYBB-289 | FYBB-44-5 | OYBB-227 | RYB-212-2 | OY8B-74 |
| VB-212-0-1-3 | 1/2" Port 3 | OYBB-289 | FYBB-44-5 | OYBB-227 | RYB-212-3 | OYBB-74 |
| VB-212-0-1-4 | 1/2" Port 4 | OYBB-289 | FYB3-44-5 | OYBB-227 | RYB-212-4 | OY88-74 |
| VB-212-0-1-7 | 3/4" Port 7 | OYBB-289 | FYB3-44-5 | OYBB-227 | RYB-212-7 | OY86-75 |
| VB-212-0-1-8 | 1" Port 8 | OYBB-289 | FYBB-44-5 | OY3B-227 | RYB-212-8 | OYBB-76 |
| VB-212-0-1-9 | 1-1/4" Port 9 | OYBB-289 | FYB3-44-5 | OY3B-227 | RYB-212-9 | ÖYBB-77 |
| VB-212-0-1-10 | 1-1/2" Port 10 | OYBB-289 | FY3B-44-5 | OY3B-227 | RYB-212-10 | OYBB-78 |
| VB-212-0-1-11 | 2" Port 11 | OYBB-289 | FYBB-44-5 | OYBB-227 | RYB-212-11 | OYBB-79 |

†Instructions included with kit.

VB-222 Series Two-Way High Temperature Hot Water Valves, 1/2" thru 1-1/2"

Purchase Maintenance Parts from:

Fisher Governor, 1776 Commerce Dr., Elk Grove Village, IL 60007 (312) 956-8020

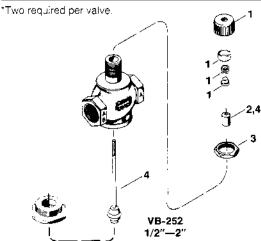
VB-252 Series Two-Way N.C. Valves, 3/4" thru 4"

For Use With: VK-2525, VK-2527; DYBB-275

| Valve Body Part No. | Size & Port | Packing Gland Nut and Follower Kit | Packing | Bracket Nut | Includes Stem Packing, & Plug Assm. Bottom Gasket | Bonnet with Bushing | Bottom Guide | Bottom Gasket |
|------------------------|----------------|------------------------------------------------|-------------|----------------|---------------------------------------------------|---------------------------|-----------------|------------------|
| | Item No. | f | 2 | 3 | 4 | 5 | 6 | 7 |
| VB-252-0-1-7 | 3/4" Port 7 | OYB3-289 | FYBB-44-5 | OYBB-227 | RYB-252-7 | | | |
| VB-252-0-1-8 | 1" Port 8 | OYBB-289 | FYBB-44-5 | OYBB-227 | RYB-252-8 | | | |
| VB-252-0-1-9 | 1-1/4" Port 9 | OYBB-289 | FY38-44-5 | OYBB-227 | RYB-252-9 | | | |
| VB-252-0-1-10 | 1-1/2" Port 10 | OYBB-289 | FY38-44-5 | OYBB-227 | RYB-252-10 | | | |
| VB-252-0-1-11 | 2" Port 11 | OYBB-289 | FYBB-44-5 | OYBB-227 | RYB-252-11 | | | |
| VB-252-0-2-12 | 2-1/2" Port 12 | CYBC-533 | 3YBB-156-3 | OYBB-227 | RYB-252-12 | CYBC-335-2 | DYBB-290 | BYRZ-13-12 |
| VB-252-0-2-13 | 3" Port 13 | CYBC-533 | BYBB-156-3* | OYBB-227 | RYB-252-13 | CYBC-335-2 | DYBB-291 | BYRZ-13-13 |
| VB-252-0-2-14 | 4" Port 14 | CYBC-533 | BYBB-156-3* | OYBB-227 | RYB-252-14 | CYBC-335-2 | DYBB-292 | BYRZ-13-14 |



(As Regid



Valve

VB-260-0-1-X

For Use With: VC-2304, VC-2307.

VC-2604-XXX-1-X; OYBB-276

| Item No. | Description | Material | | |
|-------------|---------------------|------------------|--|--|
| 1 | Stem | Stainless Steel | | |
| 2 | Jam Nut | Steel Cad. Plate | | |
| 3 | Packing Nut | Brass | | |
| 4 | Lock Nut | Cast Iron | | |
| 5 | Packing | Teflon Rope | | |
| 6 | Bonnet | Bronze | | |
| 7 | Seal Nut | Stainless Steel | | |
| 8 | Disc Holder | Stainless Steel | | |
| 9 | Disc | Teflon | | |
| 10 | Plain Disc Retainer | Stainless Steel | | |
| 11 | Valve Body | Bronze | | |
| 12 | Seat Ring | Stainless Steel | | |
| 13 | Acorn Nut | Stainless Steel | | |

VB-262-0-1-X

For Use With: VP-2624-XXX-1-X; OYBB-309

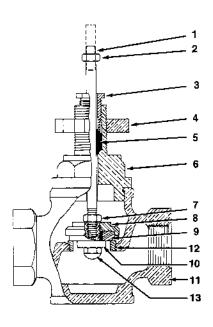
| Item No. | Description | Material |
|-------------|-----------------|------------------|
| 1 | Stem | Stainless Steel |
| 2 | Jam Nut | Steel Cad. Plate |
| 3 | Packing Nut | Brass |
| 4 | Lock Nut | Cast Iron |
| 5 | Packing | Teflon Rope |
| 6 | Bonnet | Bronze |
| 7 | Seal Nut | Stainless Steel |
| 8 | Disc Holder | Stainless Steel |
| 9 | Disc | Teflon |
| 10 | Bottom "V" Port | Stainless Steel |
| 11 | Valve Body | Bronze |
| 12 | Seat Ring | Stainless Steel |
| 13 | Acorn Nut | Stainless Steel |
| 14 | Valve Stop | Brass |

For replacement parts, contact Warren Controls, with valve body part number, valve body size and description of items required.

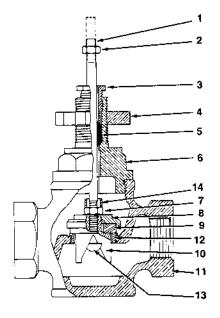
Warren Controls Corp.

Route 57

Broadway, New Jersey 08808 Telephone: 201-689-1400



VB-260-0-1-X



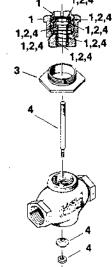
VB-262-0-1-X

MAINTENANGE PARTS

VB-314 Series Globe Screwed Mixing Valves

For Use With: VA-101, VA-3140, VA-3142; VK-3144, VK-3145; VP-3142;

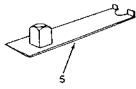
VU-101, VU-3142; DYBB-302, 303, 316, 317, 318



| Valve Body Part No. | Size & Port | Cartridge & Packing Assembly | Packing Kit Less Cartridge | Actuator Mounting Nut | Valve Repair Kit† Includes Packing Stem & Plug Assm.* | Packing Wrench |
|------------------------|----------------|------------------------------------|----------------------------------|-----------------------------|-------------------------------------------------------|-------------------|
| | Item No. | 1 | 2 | 3 | 4 | 5 |
| VB-314-0-1-4 | 1/2" Port 4 | YBA-622 | YBA-635 | YBA-514-1 | RYB-314-4 | TOO20 |
| VB-314-0-1-7 | 3/4" Port 7 | YBA-622 | YBA-635 | YBA-514-1 | RYB-314-7 | TOO20 |
| VB-314-0-1-8 | 1" Port 8 | YBA-622 | YBA-635 | YBA-514-1 | RYB-314-8 | TOO20 |

[†]Instructions included with kit.

^{*} For best results apply a light coating of silicone grease to valve stem and inside of packing cartridge.

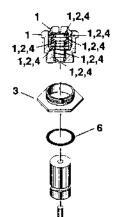


VB-314

VB-324 Series SAE Flared Mixing Valves

For Use With: VA-3240, VA-3242; VK-3244, VK-3245; VP-3242; VU-3242;

DYBB-294, 295, 297, 298, 299, 300, 301

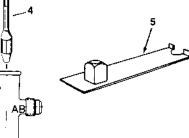


| Valve Body Part No. | Size & Port | Cartridge & Packing Assembly | Packing Kit Less Cartridge | Actuator Mounting Nut | Valve Repair Kit† Includes Packing Stem & Plug Assm.* | Packing Wrench | "O" Ring |
|-------------------------------|----------------|------------------------------------|-------------------------------------|-----------------------------|----------------------------------------------------------------------|-------------------|-------------|
| | Item No. | 1 | 2 | 3 | 4 | 5 | 6 |
| VB-324 - 0-5- 4 | 1/2"** Port 4 | YBA-622 | YBA-635 | YBA-514-1 | RYB-324-4 | TOOL-20 | BYRZ-117 |

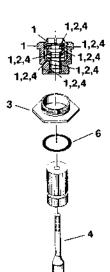
[†]Instructions included with kit.

* For best results apply a light coating of silicone grease to valve stem and inside of packing cartridge.

^{** 1/2&}quot; O.D. tubing.



VB-324



AB

VB-334

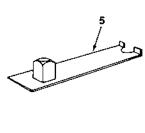
VB-334 Series SAE Flared Sequencing Valves

For Use With: VK-3344, VK-3345; VP-3342; VU-3342; DYBB-293, 296

| - 1 | alve Body Part No. | Size & Port | Cartridge & Packing Assembly | Packing Kit Less Cartridge | Actuator Mounting Nut | Valve Repair Kit† Includes Packing Stem & Plug Assm.* | Packing Wrench | "O" Ring |
|-----|-----------------------|----------------|------------------------------------|-------------------------------------|-----------------------------|-------------------------------------------------------|-------------------|-------------|
| Г | | Item No. | 1 | 2 | 3 | 4 | 5 | 6 |
| VE | 3-334-0-5-4 | 1/2"** Port 4 | YBA-622 | YBA-635 | YBA-514-1 | RYB-334-4 | TOOL-20 | BYRZ-117 |

[†]Instructions included with kit.

^{** 1/2&}quot; O.D. tubing.

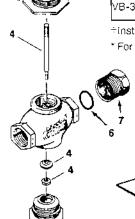


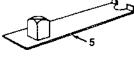
VB-354 Series Inverted Flared Mixing Valves

For Use With: VA-3500, VA-3502, VA-3542; VK-3544, VK-3545; VP-3542; VU-3542;

DYBB-304, 305, 313, 314, 315

| Item No. 1 2 3 4 5 6 VB-354-0-5-4 5/8" O.D. Port 4 YBA-622 YBA-635 YBA-514-1 RYB-314-4 TOOL-20 BYRZ-117 DYB | Valve Body Part No. | Size & Port | Cartridge & Packing Assembly | Packing Kit Less Cartridge | Actuator Mounting Nut | Valve Repair Kit† Includes Packing Stem & Plug Assm.* | Packing Wrench | "O" Ring | Mating Inverted Flare Nut (Not Included with Valve) |
|---------------------------------------------------------------------------------------------------------------------------------------------------------------------------------------------------------------------------------------|------------------------|----------------|------------------------------------|-------------------------------------|-----------------------------|----------------------------------------------------------------------|-------------------|-------------|--------------------------------------------------------------------|
| MR-354-11-5-4 TYBA-522 YBA-522 YBA-535 TDA-514-1 BTD-314-4 TOOL-20 DIDA-117 DID | | Item No. | 1 | 2 | 3 | 4 | 5 | 6 | 7 |
| | VB-354-0-5-4 | | YBA-622 | YBA-635 | YBA-514-1 | RYB-314-4 | TOOL-20 | BYRZ-117 | DYBB-249 |
| VB-354-0-5-7 7/8" O.D. Port 7 YBA-622 YBA-635 YBA-514-1 RYB-314-7 TOOL-20 BYRZ-110 DYBI | VB-354-0-5-7 | | YBA-622 | YBA-635 | YBA-514-1 | RYB-314-7 | TOOL-20 | BYRZ-110 | DYBB-251 |





VB-354

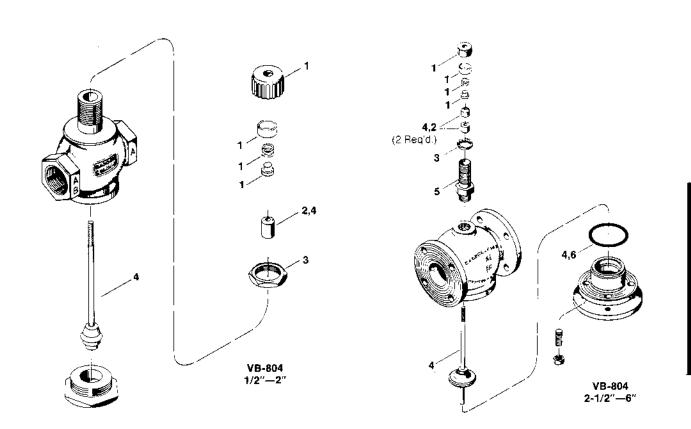
^{*} For best results apply a light coating of silicone grease to valve stem and inside of packing cartridge.

VB-804 Series Mixing Valves, 1/2" thru 6" Bodies

For Use With: VA-100, VA-3041, VA-8041; VC-100, VC-3044, VC-3047, VC-8044; VK-3045, VK-3047, VK-8045, VK-8047; VP-100, VP-100-100, VP-3044, VP-3045, VP-3046, VP-8044, VP-8045; VU-3044, VU-8044; DYBB-121, 123, 140, 142

| Valve Body Part No. | Size & Port | Packing Gland Nut and Follower Kit | Packing | Bracket Nut | Valve Repair Kit Includes Packing Stem & Plug Assm. Bottom Gasket | Bonnet with Bushing | Bottom Gasket |
|------------------------|----------------|---------------------------------------------|-------------|----------------|----------------------------------------------------------------------------|---------------------------|------------------|
| | item No. | 1 | 2 | 3 | 4 | 5 | 6 |
| VB-804-0-1-4 | 1/2" Port 4 | OYBB-289 | FYBB-44-5 | OY3B-227 | RYB-804-4 | | |
| VB-804-0-1-7 | 3/4" Port 7 | OYBB-289 | FYBB-44-5 | OY3B-227 | RYB-804-7 | | |
| VB-804-0-1-8 | 1" Port 8 | OYBB-289 | FYBB-44-5 | QYBB-227 | RYB-804-8 | | |
| VB-804-0-1-9 | 1-1/4" Port 9 | OYBB-289 | FYBB-44-5 | OY88-227 | RYB-804-9 | | |
| VB-804-0-1-10 | 1-1/2" Port 10 | OYBB-289 | FYBB-44-5 | OYBB-227 | RYB-804-10 | | • |
| VB-804-0-1-11 | 2" Port 11 | QYBB-289 | FYBB-44-5 | OYBB-227 | RYB-804-11 | | |
| VB-804-0-2-12 | 2-1/2" Port 12 | CYBC-533 | BYBB-156-3* | OY3B-227 | RYB-804-12 | CYBC-335-2 | BYRZ-13-12 |
| VB-804-0-2-13 | 3" Port 13 | CYBC-533 | BYBB-156-3* | OYBB-227 | RYB-804-13 | CYBC-335-2 | BYRZ-13-13 |
| VB-804-0-2-14 | 4" Port 14 | CYBC-533 | BYBB-156-3* | OYBB-227 | RYB-804-14 | CYBC-335-2 | BYRZ-13-14 |
| VB-804-0-2-15 | 5" Port 15 | CYBC-534 | BYBB-280-1* | OYBB-225 | RYB-804-15 | BYBB-263-15 | BYRZ-13-15 |
| VB-804-0-2-16 | 6" Port 16 | CYBC-534 | BYBB-280-1* | OYBB-225 | RYB-804-16 | BYBB-263-16 | BYRZ-13-16 |

^{*}Two required per valve.



VB-817-0-X-X

For Use With: VA-8171-XXX-X-X; VC-8174-XXX-X-X;

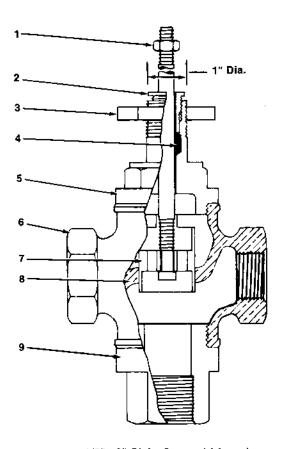
VK-8177-XXX-X-X; VP-8174-XXX-X-X;

VU-8174

| ltem No. | Description | Material |
|-------------|---------------------|------------------|
| 1 | Jam Nut | Steel Cad, Plate |
| 2 | Packing Nut | Brass |
| 3 | Lock Nut | Cast Iron |
| 4 | Packing | Teflon Asbestos |
| 5 | Bonnet | Cast Bronze |
| 6 | Valve Body | Cast Bronze |
| 7 | Stem & Piston Assy. | St. Stl. & Brass |
| 8 | Gland, Seal | Eth. Prop. |
| 9 | Bottom Port | Cast Bronze |

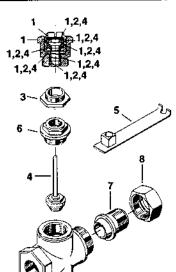
For replacement parts, contact Warren Controls, with valve body part number, valve body size and description of items required.

> Warren Controls Corp. Route 57 Broadway, New Jersey 08808 Telephone: 201-689-1400



1/2"—2" Globe Screwed (shown) 2-1/2"—6" Globe Flanged

VB-817-0-X-X



VB-9211 Series N.O. Union End Valves

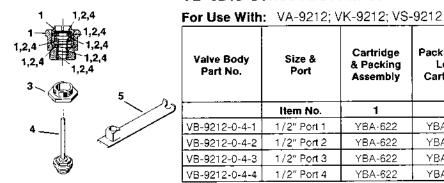
For Use With: VA-9211; VK-9211; VS-9211

VB-9211

| Valve Body Part No. | Size & Port | Cartridge & Packing Assembly | Packing Kit Less* Cartridge | Actuator Mounting Nut | Valve Repair Kit† Includes Packing Stem & Plug Assm.* | Packing Wrench | Bonnet | Union Nipple | Union Nut |
|------------------------|----------------|------------------------------------|--------------------------------------|-----------------------------|----------------------------------------------------------------------|-------------------|-------------------|-----------------|--------------|
| | Item No. | 1 | 2 | 3 | 4 | 5 | 6 | 7 | 8 |
| VB-9211-0-4-1 | 1/2" Port 1 | YBA-622 | YBA-635 | YBA-514-1 | RYB-921-1 | T00L-20 | | YBA-525-4 | YBA-526-4 |
| VB-9211-0-4-2 | 1/2" Port 2 | YBA-622 | YBA-635 | YBA-514-1 | RYB-921-2 | TOOL-20 | | YBA-525-4 | YBA-526-4 |
| VB-9211-0-4-3 | 1/2" Port 3 | YBA-622 | YBA-635 | YBA-514-1 | RYB-921-3 | TOOL-20 | | YBA-525-4 | YBA-526-4 |
| VB-9211-0-4-4 | 1/2" Port 4 | YBA-622 | YBA-635 | YBA-514-1 | RYB-921-4 | TOOL-20 | | YBA-525-4 | YBA-526-4 |
| VB-9211-0-4-5 | 3/4" Port 5 | YBA-622 | YBA-635 | YBA-514-1 | RYB-921-5 | TOOL-20 | NYBA-9211-102-0-7 | YBA-525-7 | YBA-526-7 |
| VB-9211-0-4-6 | 3/4" Port 6 | YBA-622 | YBA-635 | YBA-514-1 | RYB-921-6 | TOO1-20 | NYBA-9211-102-0-7 | YBA-525-7 | YBA-526-7 |
| VB-9211-0-4-7 | 1" Port 7 | Y8A-622 | YBA-635 | YBA-514-1 | RYB-921-7 | TOOL-20 | NYBA-9211-102-0-8 | YBA-525-8 | YBA-526-8 |
| VB-9211-0-4-8 | 1" Port 8 | YBA-622 | YBA-635 | YBA-514-1 | RYB-921-8 | TOOL-20 | NYBA-9211-102-0-8 | YBA-525-8 | YBA-526-8 |
| VB-9211-0-4-9 | 1-1/4" Port 9 | YBA-622 | YBA-635 | YBA-514-1 | RYB-921-9 | TOOL-20 | NYBA-9211-102-0-8 | YBA-525-9 | YBA-526-9 |

[†]Instructions included with kit.

VB-9212 Series N.O. Flared End Valves



| Valve Body Part No. | Size & Port | Cartridge & Packing Assembly | Packing Kit Less Cartridge | Actuator Mounting Nut | Valve Repair Kit† Includes Packing Stem & Plug Assm.* | Packing Wrench |
|------------------------|----------------|------------------------------------|----------------------------------|-----------------------------|-------------------------------------------------------|-------------------|
| | Item No. | 1 | 2 | 3 | 4 | 5 |
| VB-9212-0-4-1 | 1/2" Port 1 | YBA-622 | YBA-635 | YBA-514-1 | RYB-921-1 | TOOL-20 |
| VB-9212-0-4-2 | 1/2" Port 2 | YBA-622 | YBA-635 | YBA-514-1 | RYB-921-2 | TOOL-20 |
| VB-9212-0-4-3 | 1/2" Port 3 | YBA-622 | YBA-635 | YBA-514-1 | RYB-921-3 | TOOL-20 |
| VB-9212-0-4-4 | 1/2" Port 4 | YBA-622 | YBA-635 | YBA-514-1 | RYB-921-4 | 700L-20 |

[#]Instructions included with kit.

^{*} For best results apply a light coating of silicone grease to valve stem and inside of packing cartridge.

^{*} For best results apply a light coating of silicone grease to valve stem and inside of packing cartridge.

VB-9212

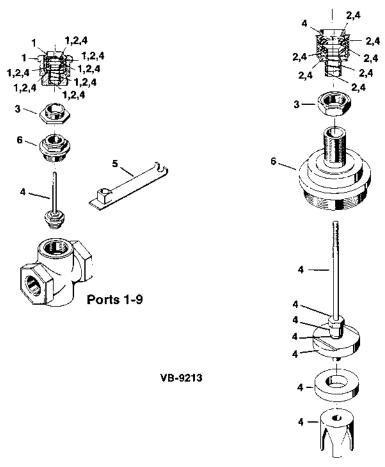
VB-9213 Series N.O. 1/2" thru 2" Screwed End Valves

For Use With: VA-9213; VC-9213; VK-9213; VM-9213; VP-9213; VS-9213; VU-9213

| Valve Body Part No. | Size & Port | Cartridge & Packing Assembly | Packing Kit Less* Cartridge | Actuator Mounting Nut | Valve Repair Kit† Includes Packing Stem & Plug Assm.* | Packing Wrench | Bonnet |
|------------------------|----------------|------------------------------------|--------------------------------------|-----------------------------|----------------------------------------------------------------------|-------------------|--------------------|
| | Item No. | 1 | 2 | 3 | 4 | 5 | 6 |
| VB-9213-0-4-1 | 1/2" Port 1 | YBA-622 | YBA-635 | YBA-514-1 | RYB-921-1 | TOOL-20 | <u></u> |
| VB-9213-0-4-2 | 1/2" Port 2 | YBA-622 | YBA-635 | YBA-514-1 | RYB-921-2 | TÇOL-20 | |
| VB-9213-0-4-3 | 1/2" Port 3 | YBA-622 | YBA-635 | YBA-514-1 | RYB-921-3 | TOOL-20 | |
| VB-92:3-0-4-4 | 1/2" Port 4 | YBA-622 | YBA-635 | YBA-514-1 | RYB-921-4 | TOOL-20 | |
| VB-9213-0-4-5 | 3/4" Port 5 | YBA-622 | YBA-635 | YBA-514-1 | RYB-921-5 | TOCL-20 | NYBA-9211-102-0-7 |
| VB-9213-0-4-6 | 3/4" Port 6 | YBA-622 | YBA-635 | YBA-514-1 | RYB-921-6 | TOOL-20 | NYBA-9211-102-0-7 |
| VB-9213-0-4-7 | 1" Port 7 | YBA-622 | YBA-635 | YBA-514-1 | RYB-921-7 | TOOL-20 | NYBA-9211-102-0-8 |
| VB-9213-C-4-8 | 1" Port 8 | Y8A-622 | YBA-635 | YBA-514-1 | RYB-921-8 | TOOL-20 | NYBA-9211-102-0-8 |
| VB-9213-C-4-9 | 1-1/4" Port 9 | YBA-622 | YBA-635 | YBA-514-1 | RYB-921-9 | TOOL-20 | NYBA-9211-102-0-8 |
| VB-9213-0-4-10 | 1-1/2" Port 10 | | YBA-635 | OYBB-227 | RYB-921-10 | TOOL-20 | NYBA-9213-102-0-11 |
| VB-9213-0-4-11 | 2" Port 11 | | YBA-635 | OYBB-227 | RYB-921-11 | TOOL-20 | NYBA-9213-102-0-11 |

^{*}Instructions included with kit.

^{*} For best results apply a light coating of silicone grease to valve stem and inside of packing cartridge.



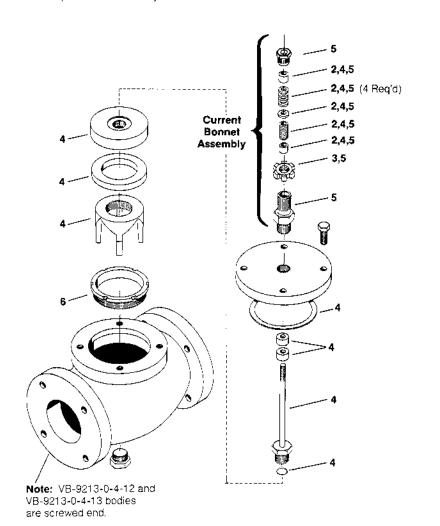
Ports 10 & 11

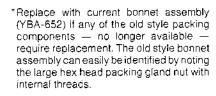
VB-9213 Series N.O. 2-1/2" thru 3" Screwed End, 2-1/2" thru 6" Flanged End Valves

For Use With: VA-9213; VC-9213; VK-9213; VM-9213; VP-9213; VS-9213, VU-9213

| Valve Body Part No. | Size & Port | Packing | Bracket Nut | Valve Repair Kit Includes Packing Stem & Plug Assembly Top Gasket | Current Bonnet Assembly* Includes Packing & Bracket Nut | Seat Ring |
|------------------------|----------------|-----------|----------------|-------------------------------------------------------------------------------|---------------------------------------------------------|-------------------|
| | Item No. | 2 | 3 | 4 | 5 | 6 |
| VB-9213-0-4-12 | 2-1/2" Port 12 | YBA-651-1 | OYBB-225 | RYB-921-12 | YBA-652 | RYB-9213-101-0-12 |
| VB-9213-0-4-13 | 3" Port 13 | YBA-651-1 | OYBB-225 | RYB-921-13 | YBA-652 | RYB-9213-101-0-13 |
| VB-9213-0-5-12 | 2-1/2" Port 12 | YBA-651-1 | OYBB-225 | RYB-921-12 | YBA-652 | RYB-9213-101-0-12 |
| VB-9213-0-5-13 | 3" Port 13 | YBA-651-1 | OYBB-225 | RYB-921-13 | YBA-652 | RYB-9213-101-0-13 |
| VB-9213-0-5-14 | 4" Port 14 | YBA-651-1 | OYBB-225 | RYB-921-14 | YBA-652 | RYB-9213-101-0-14 |
| VB-9213-0-5-15 | 5" Port 15 | YBA-651-1 | OYBB-225 | RYB-921-15 | YBA-652 | RYB-9213-101-0-15 |
| VB-9213-0-5-16 | 6" Port 16 | YBA-651-1 | OYBB-225 | RYB-921-16 | YBA-652 | RYB-9213-101-0-16 |

^{*}Direct replacement for old style.





Old

Style*

VB-9213

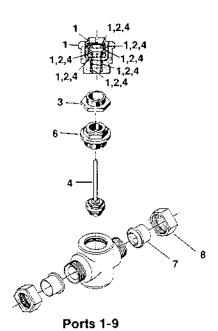
VB-9214 Series N.O. 1/2" thru 2" Union Sweat End Valves

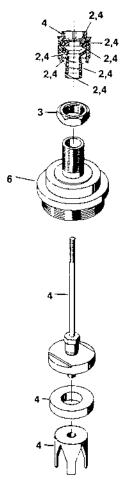
For Use With: VA-9214; VC-9214; VK-9214; VM-9214; VP-9214; VS-9214

| Valve Body Part No. | Size & Port | Cartridge & Packing Assembly | Packing Kit Less* Cartridge | Actuator Mounting Nut | Valve Repair Kit† Includes Packing Stem & Plug Assm.* | Packing Wrench | Y KORDAT I | | Union Nut |
|------------------------|----------------|------------------------------------|--------------------------------------|-----------------------------|----------------------------------------------------------------------|-------------------|--------------------|------------|--------------|
| | Item No. | 1 | 2 | 3 | 4 | 5 | 6 | 7 | |
| VB-9214-0-4-1 | 1/2" Port 1 | YBA-622 | YBA-635 | YBA-514-1 | RYB-921-1 | TOOL-20 | | YBA-657-4 | YBA-656-4 |
| VB-9214-0-4-2 | 1/2" Port 2 | YBA-622 | YBA-635 | YBA-514-1 | RYB-921-2 | TOOL-20 | · - · | YBA-657-4 | YBA-656-4 |
| VB-9214-0-4-3 | 1/2" Port 3 | YBA-622 | YBA-635 | YBA-514-1 | RYB-921-3 | TOOL-20 | | YBA-657-4 | YBA-656-4 |
| VB-9214-0-4-4 | 1/2" Port 4 | YBA-622 | YBA-635 | YBA-514-1 | RYB-921-4 | TOOL-20 | | YBA-657-4 | YBA-656-4 |
| VB-9214-0-4-5 | 3/4" Port 5 | YBA-622 | YBA-635 | YBA-514-1 | RYB-921-5 | TOOL-20 | NYBA-9211-102-0-7 | YBA-657-6 | YBA-656-6 |
| VB-9214-0-4 - 6 | 3/4" Port 6 | YBA-622 | YBA-635 | YBA-514-1 | RYB-921-6 | TOOL-20 | NYBA-9211-102-0-7 | YBA-657-6 | YBA-656-6 |
| VB-9214-0-4-7 | 1" Port 7 | YBA-622 | YBA-635 | YBA-514-1 | RYB-921-7 | TOOL-20 | NYBA-9211-102-0-8 | YBA-657-8 | YBA-656-8 |
| VB-9214-0-4 - 8 | 1" Port 8 | YBA-622 | YBA-635 | YBA-514-1 | RYB-921-8 | TOOL-20 | NY8A-9211-102-0-8 | YBA-657-8 | YBA-656-8 |
| VB-9214-0-4-9 | 1-1/4" Port 9 | YBA-622 | YBA-635 | YBA-514-1 | RYB-921-9 | TOOL-20 | NYBA-9211-102-0-8 | YBA-657-9 | YBA-656-9 |
| VB-9214-0-4-10 | 1-1/2" Port 10 | | YBA-635 | OYBB-227 | RYB-921-10 | TOOL-20 | NYBA-9213-102-0-11 | YBA-657-10 | YBA-656-10 |
| VB-9214-0-4-11 | 2" Port 11 | | YBA-635 | OYBB-227 | RYB-921-11 | TOOL-20 | NYBA-9213-102-0-11 | YBA-657-11 | YBA-656-11 |

[†]Instructions included with kit.

^{*} For best results apply a light coating of silicone grease to valve stem and inside of packing cartridge.

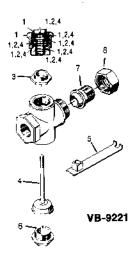




Ports 10 & 11

VB-9221 Series N.C. Union End Valves

For Use With: VA-9221; VK-9221; VS-9221

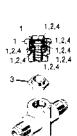


| Valve Body Part No. | Size & Port | Cartridge & Packing Assembly | Packing Kit Less* Cartridge | Actuator Mounting Nut | Valve Repair Kit† Includes Packing Stem & Plug Assm.* | Packing Wrench | Bottom Plug | Union Nipple | Union Nut |
|------------------------|----------------|------------------------------------|--------------------------------------|-----------------------------|----------------------------------------------------------------------|-------------------|-------------------|-----------------|--------------|
| | Item No. | 1 | 2 | 3 | 4 | 5 | 6 | 7 | 8 |
| VB-9221-0-4-1 | 1/2" Port 1 | Yp.: -622 | YBA-635 | YBA-514-1 | RYB-922-1 | TOOL-20 | OYBB-228-4-1 | YBA-525-4 | YBA-526-4 |
| VB-9221-0-4-2 | 1/2" Port 2 | YBA-622 | YBA-635 | YBA-514-1 | RYB-922-2 | TOOL-20 | OYBB-228-4-1 | YBA-525-4 | YBA-526-4 |
| VB-9221-0-4-3 | 1/2" Port 3 | YBA-622 | YBA-635 | YBA-514-1 | RYB-922-3 | TOOL-20 | OYBB-228-4-1 | YBA-525-4 | YBA-526-4 |
| VB-9221-0-4-4 | 1/2" Port 4 | YBA-622 | YBA-635 | YBA-514-1 | RYB-922-4 | TOOL-20 | OYBB-228-4-1 | YBA-525-4 | YBA-526-4 |
| VB-9221-0-4-5 | 3/4" Port 5 | YBA- 6 22 | Y8A-635 | YBA-514-1 | BYB-922-5 | TOOL-20 | NYBA-9221-101-0-7 | YBA-525-7 | YBA-526-7 |
| VB-9221-0-4-6 | 3/4" Port 6 | YBA-622 | YBA-635 | YBA-514-1 | RYB-922-6 | TOOL-20 | NYBA-9221-101-0-7 | YBA-525-7 | YBA-526-7 |
| VB-9221-0-4-7 | 1" Port 7 | YBA-622 | YBA-635 | YBA-514-1 | RYB-922-7 | TOOL-20 | NYBA-9221-101-0-8 | YBA-525-8 | YBA-526-8 |
| VB-9221-G-4-8 | 1" Port 8 | YBA-622 | YBA-635 | YBA-514-1 | RYB-922-8 | TOOL-20 | NYBA-9221-101-0-8 | YBA-525-8 | YBA-526-8 |
| VB-9221-0-4-9 | 1-1/4" Port 9 | YBA-622 | YBA-635 | YBA-514-1 | RYB-922-9 | TOOL-20 | NYBA-9221-101-0-8 | YBA-525-9 | YBA-526-9 |

finstructions included with kit.

VB-9222 Series N.C. Flared End Valves

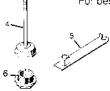
For Use With: VA-9222; VK-9222; VS-9222



| Valve Body Part No. | Size & Port | & Packing Less* Mour | | Actuator Mounting Nut | Valve Repair Kit† Includes Packing Stem & Plug Assm.* | Packing Wrench | Bottom Plug | |
|------------------------|----------------|----------------------|---------|-----------------------------|----------------------------------------------------------------------|-------------------|----------------|--|
| | Item No. | 1 | 2 | 3 | 4 | 5 | 6 | |
| VB-9222-0-4-1 | 1/2" Port 1 | YBA-622 | YBA-635 | YBA-514-1 | RYB-922-1 | TCOL-20 | OYBB-228-4-1 | |
| VB-9222-0-4-2 | 1/2" Port 2 | Y3A-622 | Y8A-635 | YBA-514-1 | RYB-922-2 | TOOL-20 | OYBB-228-4-1 | |
| VB-9222-0-4-3 | 1/2" Port 3 | YBA-622 | YBA-635 | YBA-514-1 | RYB-922-3 | TOOL-20 | OYBB-228-4-1 | |
| VB-9222-0-4-4 | 1/2" Port 4 | YBA-622 | YBA-635 | YBA-514-1 | RYB-922-4 | TOOL-20 | OYBB-228-4-1 | |

[†]Instructions included with kit.

^{*} For best results apply a light coating of silicone grease to valve stem and inside of packing cartridge.

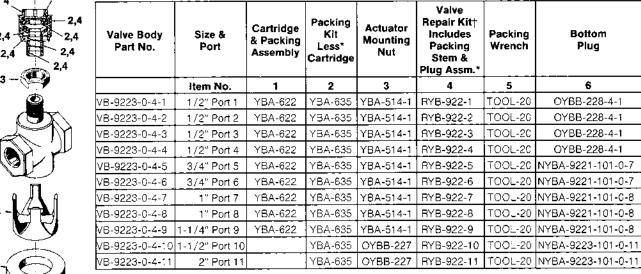


^{*} For best results apply a light coating of silicone grease to valve stem and inside of packing cartridge.

Ports 10 & 11

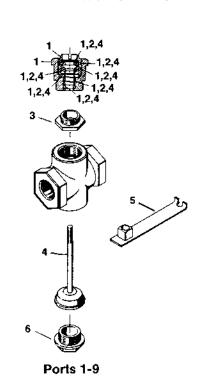
VB-9223 Series N.C. 1/2" thru 2" Screwed End Valves

For Use With: VA-9223; VC-9223; VK-9223; VP-9223; VS-9223; VU-9223



[†]Instructions included with kit.

^{*} For best results apply a light coating of silicone grease to valve stem and inside of packing cartridge.

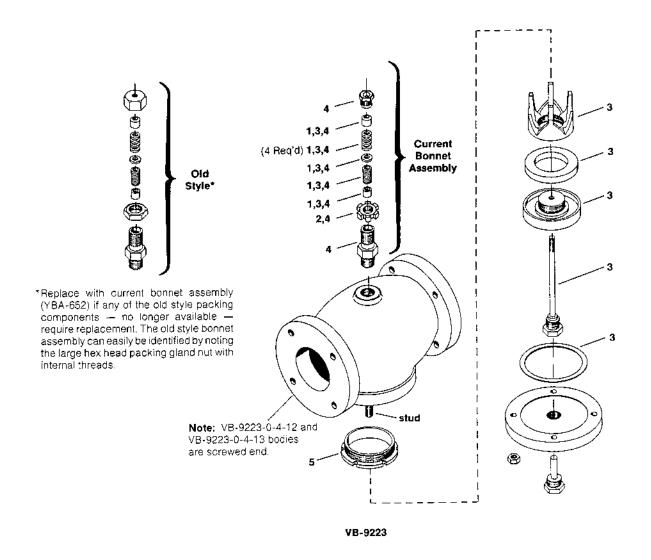


VB-9223 Series N.C. 2-1/2" thru 3" Screwed End, 2-1/2" thru 6" Flanged End Valves

For Use With: VA-9223; VC-9223; VK-9223; VP-9223; VS-9223, VU-9223

| Valve Body Part No. | Size & Port | Packing | Bracket Nut | Valve Repair Kit Includes Packing Stem & Plug Assembly Bottom Gasket | Current Bonnet Assembly* Includes Packing & Bracket Nut | Seat Ring |
|------------------------|----------------|-----------|----------------|----------------------------------------------------------------------------------|---------------------------------------------------------|-------------------|
| | Item No. | 1 | 2 | 3 | 4 | 5 |
| VB-9223-0-4-12 | 2-1/2" Port 12 | YBA-651-1 | OYBB-225 | RYB-922-12 | YBA-652 | RYB-9213-101-0-12 |
| VB-9223-0-4-13 | 3" Port 13 | YBA-651-1 | OYBB-225 | RYB-922-13 | YBA-652 | RYB-9213-101-0-13 |
| VB-9223-0-5-12 | 2-1/2" Port 12 | YBA-651-1 | OYBB-225 | RYB-922-12 | YBA-652 | RYB-9213-101-0-12 |
| VB-9223-0-5-13 | 3" Port 13 | YBA-651-1 | OYBB-225 | RYB-922-13 | YBA-652 | RYB-9213-101-0-13 |
| VB-9223-0-5-14 | 4" Port 14 | YBA-651-1 | OYBB-225 | RYB-922-14 | YBA-652 | RYB-9213-101-0-14 |
| VB-9223-0-5-15 | 5" Port 15 | Y8A-651-1 | OYBB-225 | RYB-922-15 | YBA-652 | RYB-9213-101-0-15 |
| VB-9223-0-5-16 | 6" Port 16 | YBA-651-1 | OYBB-225 | RYB-922-16 | YBA-652 | RYB-9213-101-0-16 |

^{*}Direct replacement for old style.



503

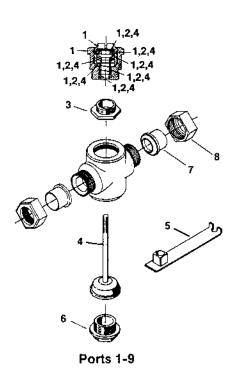
VB-9224 Series N.C. 1/2" thru 2" Union Sweat End Valves

For Use With: VA-9224; VK-9224; VS-9224

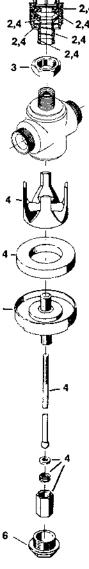
| Valve Body Part No. | Size & Port | Cartridge & Packing Assembly | Packing Kit Less* Cartridge | Actuator Mounting Nut | Valve Repair Kit† Includes Packing Stem & Plug Assm.* | Packing Wrench | Bottom Plug | Tail Piece | Union Nut |
|------------------------|----------------|------------------------------------|--------------------------------------|-----------------------------|----------------------------------------------------------------------|-------------------|--------------------|---------------|--------------|
| <u> </u> | Item No. | 1 | 2 | 3 | 4 | 5 | 6 | 7 | 8 |
| VB-9224-0-4-1 | 1/2" Port 1 | YBA-622 | YBA-635 | YBA-514-1 | RYB-922-1 | TOOL-20 | OYBB-228-4-1 | YBA-657-4 | YBA-656-4 |
| V3-9224-0-4-2 | 1/2" Port 2 | YBA-622 | YBA-635 | YBA-514-1 | RYB-922-2 | TOOL-20 | OYBB-228-4-1 | YBA-657-4 | YBA-656-4 |
| V3-9224-0-4-3 | 1/2" Port 3 | YBA-622 | YBA-635 | YBA-514-1 | RYB-922-3 | TOOL-20 | OYBB-228-4-1 | YBA-657-4 | YBA-656-4 |
| V3-9224-0-4-4 | 1/2" Port 4 | YBA-622 | YBA-635 | YBA-514-1 | RYB-922-4 | TOOL-20 | OYBB-228-4-1 | YBA-657-4 | YBA-656-4 |
| VB-9224-0-4-5 | 3/4" Port 5 | YBA-622 | YBA-635 | YBA-514-1 | RYB-922-5 | TOOL-20 | NYBA-9221-101-0-7 | YBA-657-6 | YBA-656-6 |
| VB-9224-0-4-6 | 3/4" Port 6 | YBA-622 | YBA-635 | YBA-514-1 | RYB-922-6 | TOOL-20 | NYBA-9221-101-0-7 | YBA-657-6 | YBA-656-6 |
| VB-9224-0-4-7 | 1" Port 7 | YBA-622 | YBA-635 | YBA-514-1 | RYB-922-7 | TOOL-20 | NYBA-9221-101-0-8 | YBA-657-8 | YBA-656-8 |
| VB-9224-0-4-8 | 1" Port 8 | YBA-622 | YBA-635 | YBA-514-1 | RYB-922-8 | TOOL-20 | NYBA-9221-101-0-8 | YBA-657-8 | YBA-656-8 |
| VB-9224-0-4-9 | 1-1/4" Port 9 | YBA-622 | YBA-635 | YBA-514-1 | RYB-922-9 | TOOL-20 | NYBA-9221-101-0-8 | YBA-657-9 | YBA-656-9 |
| VB-9224-0-4-10 | 1-1/2" Port 10 | | YBA-635 | OYBB-227 | RYB-922-10 | TOOL-20 | NYBA-9223-101-0-11 | YBA-657-10 | YBA-656-10 |
| VB-9224-0-4-11 | 2" Port 11 | | YBA-635 | OYBB-227 | RYB-922-11 | TOOL-20 | NYBA-9223-101-0-11 | YBA-657-11 | YBA-656-11 |

[†]Instructions included with kit.

^{*} For best results apply a light coating of silicone grease to valve stem and inside of packing cartridge.



VB-9224



Ports 10 & 11

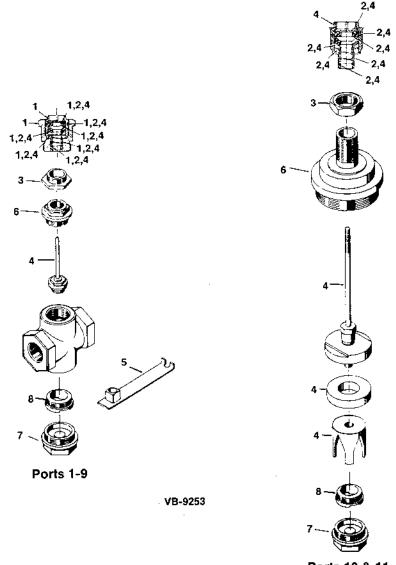
VB-9253 Series N.O. Screwed End Two-Way S/S Trim Valves

For Use With: VA-9253; VC-9253; VK-9253; VM-9253; VP-9253; VS-9253; VU-9253

| Valve Body Part No. | Size & Port | Cartridge & Packing Assembly | Packing Kit Less* Cartr. | Actuator Mounting Nut | Valve Repair Kit† Includes Packing Stem & Plug Assm.* | Packing Wrench | Bonnet | Bottom Plug | SS Seat |
|------------------------|----------------|---------------------------------------|-----------------------------------|-----------------------------|----------------------------------------------------------------------|-------------------|--------------------|--------------------|--------------------|
| | Item No. | 1 | 2 | 3 | 4 | 5 | 6 | 7 | 8 |
| VB-9253-0-4-1 | 1/2" Port 1 | YBA-622 | YBA-635 | YBA-514-1 | RYB-925-1 | TOO'L-20 | | OYBB-228-4-1 | NYBA-9253-101-0-4 |
| VB-9253-0-4-2 | 1/2" Port 2 | YBA-622 | YBA-635 | YBA-514 - 1 | RYB-925-2 | TOOL-20 | | OYBB-228-4-1 | NYBA-9253-101-0-4 |
| VB-9253-0-4-3 | 1/2" Port 3 | YBA-622 | YBA-635 | YBA-514-1 | RYB-925-3 | TOOL-20 | | OYBB-228-4-1 | NYBA-9253-101-0-4 |
| VB-9253-0-4-4 | 1/2" Port 4 | YBA-622 | YBA-635 | YBA-514-1 | RYB-925-4 | TOOL-20 | | OYBB-228-4-1 | NYBA-9253-101-0-4 |
| VB-9253-0-4-5 | 3/4" Port 5 | YBA-622 | YBA-635 | YBA-514-1 | RYB-925-5 | TOOL-20 | NYBA-9211-102-0-7 | NYBA-9221-101-0-7 | NYBA-9253-101-0-7 |
| VB-9253-0-4-6 | 3/4" Port 6 | YBA-622 | YBA-635 | YBA-514-1 | RYB-925-6 | TOOL-20 | NYBA-9211-102-0-7 | NYBA-9221-101-0-7 | NYBA-9253-101-0-7 |
| VB-9253-0-4-7 | 1" Port 7 | YBA-622 | YBA-635 | YBA-514-1 | RYB-925-7 | TOOL-20 | NYBA-9211-102-0-8 | NYBA-9221-101-0-8 | NYBA-9253-101-0-8 |
| VB-9253-0-4-8 | 1" Port 8 | YBA-622 | YBA-635 | YBA-514-1 | RYB-925-8 | TOOL-20 | NYBA-9211-102-0-8 | NYBA-9221-101-0-8 | NYBA-9253-101-0-8 |
| VB-9253-0-4-9 | 1-1/4" Port 9 | YBA-622 | YBA-635 | YBA-514-1 | RYB-925-9 | TOOL-20 | NYBA-9211-102-0-8 | NYBA-9221-101-0-8 | NYBA-9253-101-0-9 |
| VB-9253-0-4-10 | 1-1/2" Port 10 | - | YBA-635 | OY9B-227 | RYB-925-10 | TOOL-20 | NYBA-9213-102-0-11 | NYBA-9223-101-0-11 | NYBA-9253-101-0-10 |
| VB-9253-0-4-11 | 2" Port 11 | | YBA-635 | CYBB-227 | HYB-925-11 | TOOL-20 | NYBA-9213-102-0-11 | NYBA-9223-101-0-11 | NYBA-9253-101-0-11 |

[†]Instructions included with kit.

^{*} For best results apply a light coating of silicone grease to valve stem and inside of packing cartridge.



Ports 10 & 11

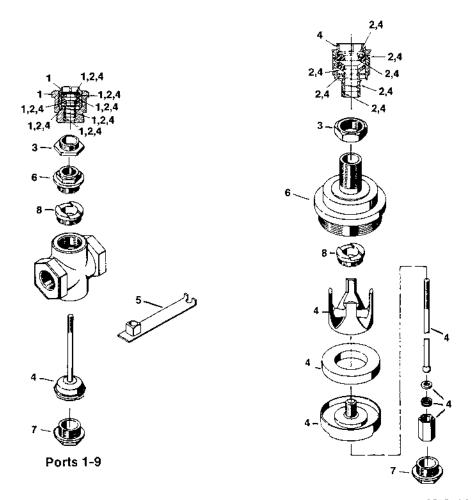
VB-9263 Series N.C. Screwed End Two-Way S/S Trim Valves

For Use With: VA-9263; VK-9263; VS-9263

| Valve Body Part No. | Size & Port | Cartridge & Packing Assembly | Packing Kit Less* Cartr. | Actuator Mounting Nut | Valve Repair Kit† Includes Packing Stem & Plug Assm." | Packing Wrench | Bonnet | Bottom Plug | SS Seat |
|------------------------|----------------|---------------------------------------|-----------------------------------|-----------------------------|----------------------------------------------------------------------|-------------------|--------------------|--------------------|--------------------|
| | Item No. | 1 | 2 | 3 | 4 | 5 | 6 | 7 | 8 |
| VB-9263-0-4-1 | 1/2" Port 1 | YBA-622 | YBA-635 | YBA-514-1 | RYB-926-1 | TQQL-20 | | OYB8-228-4-1 | NYBA-9253-101-0-4 |
| VB-9263-0-4-2 | 1/2" Port 2 | YBA-622 | YBA-635 | YBA-514-1 | RYB-926-2 | TOOL-20 | | OYB8-228-4-1 | NYBA-9253-101-0-4 |
| VB-9263-0-4-3 | 1/2" Port 3 | YBA-622 | YBA-635 | YBA-514-1 | RYB-926-3 | TOOL-20 | | OYBB-228-4-1 | NYBA-9253-101-0-4 |
| VB-9263-0-4-4 | 1/2" Port 4 | YBA-622 | YBA-635 | YBA-514-1 | RYB-926-4 | TOOL-20 | | OYB8-228-4-1 | NYBA-9253-101-0-4 |
| VB-9263-0-4-5 | 3/4" Port 5 | YBA-622 | YBA-635 | YBA-514-1 | RYB-926-5 | TOOL-20 | NYBA-9211-102-0-7 | NYBA-9221-101-0-7 | NYBA-9253-101-0-7 |
| VB-9263-0-4-6 | 3/4" Port 6 | Y3A-622 | YBA-635 | YBA-514-1 | RYB-926-6 | TOOL-20 | NYBA-9211-102-0-7 | NYBA-9221-1C1-0-7 | NYBA-9253-101-0-7 |
| VB-9263-0-4-7 | 1" Port 7 | YBA-622 | YBA-635 | YBA-514-1 | RYB-926-7 | TOOL-20 | NYBA-9211-102-0-8 | NYBA-9221-101-0-8 | NYBA-9253-101-0-8 |
| VB-9263-0-4-8 | 1" Port 8 | YBA-622 | YBA-635 | YBA-514-1 | RYB-926-8 | TOOL-20 | NYBA-9211-102-0-8 | NYBA-9221-101-0-8 | NYBA-9253-101-0-8 |
| VB-9263-0-4-9 | 1-1/4" Port 9 | YBA-622 | Y8A-635 | YBA-514-1 | RYB-926-9 | TOOL-20 | NYBA-9211-102-0-8 | NYBA-9221-101-0-8 | NYBA-9253-101-0-9 |
| VB-9263-0-4-10 | 1-1/2" Port 10 | | YBA-635 | OYBB-227 | RYB-926-10 | TOOL-20 | NYBA-9213-102-0-11 | NYBA-9223-101-0-11 | NYBA-9253-101-0-10 |
| VB-9263-0-4-11 | 2" Port 11 | | YBA-635 | OYBB-227 | RYB-926-11 | TCC20 | NYBA-9213-102-0-11 | NYBA-9223-101-0-11 | NYBA-9253-101-0-11 |

[†]Instructions included with kit.

^{*} For best results apply a light coating of silicone grease to valve stem and inside of packing cartridge.



VB-9263

Ports 10 & 11

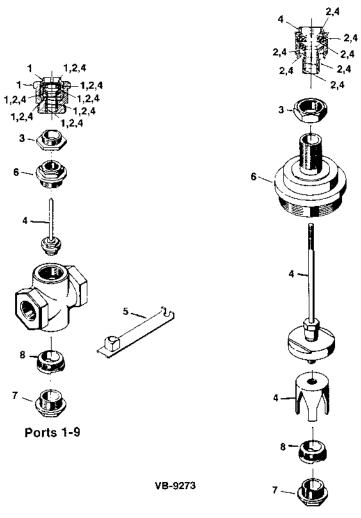
VB-9273 Series N.O. Screwed End Two-Way S/S Trim Valves

For Use With: VA-9273; VC-9273; VK-9273; VM-9273; VP-9273; VS-9273; VU-9273

| Valve Body Part No. | | | Packing Kit Less* Cartr. | Actuator Mounting Nut | Valve Repair Kit† Includes Packing Stem & Plug Assm.* | Packing Wrench | Bonnet | Bottom Plug | SS Seat |
|------------------------|----------------|---------|-----------------------------------|-----------------------------|----------------------------------------------------------------------|-------------------|--------------------|--------------------|--------------------|
| | Item No. | 1 | 2 | 3 | 4 | 5 | 6 | 7 | 8 |
| VB-9273-C-4-1 | 1/2" Port 1 | YBA-622 | YBA-635 | YBA-514-1 | RYB-927-1 | TOOL-20 | | QYBB-228-4-1 | NYBA-9253-101-0-4 |
| VB-9273-0-4-2 | 1/2" Port 2 | YBA-622 | YBA-635 | YBA-514-1 | RYB-927-2 | *COL-20 | | OYBB-228-4-1 | NYBA-9253-101-0-4 |
| VB-9273-0-4-3 | 1/2" Port 3 | YBA-622 | YBA-635 | YBA-514-1 | RYB-927-3 | TOO20 | | OYBB-228-4-1 | NYBA-9253-101-0-4 |
| VB-9273-0-4-4 | 1/2" Port 4 | YBA-622 | YBA-635 | YBA-514-1 | RYB-927-4 | TOOL-20 | | OYBB-228-4-1 | NYBA-9253-101-0-4 |
| VB-9273-0-4-5 | 3/4" Port 5 | Y3A-622 | YBA-635 | YBA-514-1 | RYB-927-5 | TOOL-20 | NYBA-9211-102-0-7 | NYBA-9221-101-C-7 | NYBA-9253-101-0-7 |
| VB-9273-0-4-6 | 3/4" Port 6 | YBA-622 | YBA-635 | YBA-514-1 | RYB-927-6 | TOOL-20 | NYBA-9211-102-0-7 | NYBA-9221-101-0-7 | NYBA-9253-101-0-7 |
| VB-9273-0-4-7 | 1" Port 7 | YBA-622 | YBA-635 | YBA-514-1 | RYB-927-7 | TOOL-20 | NYBA-9211-102-0-8 | NYBA-9221-101-C-8 | NYBA-9253-101-0-8 |
| V8-9273-0-4-8 | 1" Port 8 | YBA-622 | YBA-635 | YBA-514-1 | RYB-927-8 | TQOL-20 | NYBA-9211-102-0-8 | NYBA-9221-101-0-8 | NYBA-9253-101-C-8 |
| VB-9273-C-4-9 | 1-1/4" Port 9 | YBA-622 | YBA-635 | YBA-514-1 | RYB-927-9 | TOOL-20 | NYBA-9211-102-0-8 | NYBA-9221-101-0-8 | NYBA-9253-101-0-9 |
| VB-9273-0-4-10 | 1-1/2" Port 10 | | YBA-635 | OYBB-227 | RYB-927-10 | TOOL-20 | NYBA-9213-102-0-11 | NYBA-9223-101-0-11 | NYBA-9253-101-0-10 |
| VB-9273-0-4-11 | 2" Port 11 | | Y8A-635 | OYB3-227 | RYB-927-11 | COL-20 | NYBA-9213-102-0-11 | NYBA-9223-101-0-11 | NY3A-9253-101-C-11 |

[†]Instructions included with kit.

^{*} For best results apply a light coating of silicone grease to valve stem and inside of packing cartridge.



Ports 10 & 11

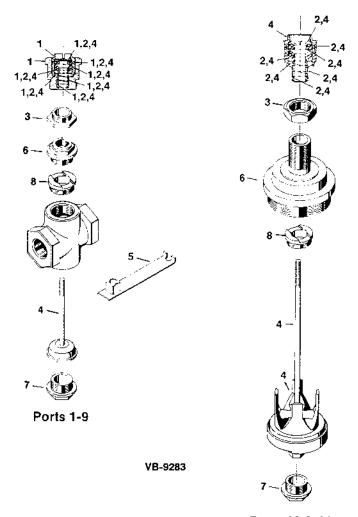
VB-9283 Series N.C. Screwed End Two-Way S/S Trim Valves

For Use With: VA-9283; VK-9283; VS-9283

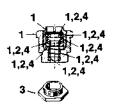
| Valve Body Part No. | Size & Port | Cartridge & Packing Assembly | Packing Kit Less* Cartr. | Actuator Mounting Nut | Valve Repair Kit† Includes Packing Stem & Plug Assm.* | Packing Wrench | Bonnet | Sottom Plug | SS Seat |
|------------------------|----------------|------------------------------|-----------------------------------|-----------------------------|-------------------------------------------------------|-------------------|--------------------|--------------------|--------------------|
| | Item No. | 1 | 2 | 3 | 4 | 5 | 6 | 7 | 8 |
| VB-9283-0-4-1 | 1/2" Port 1 | YBA-622 | YBA-635 | YBA-514-1 | RYB-928-1 | TOOL-20 | | OYBB-228-4-1 | NYBA-9253-101-0-4 |
| VB-9283-0-4-2 | 1/2" Port 2 | Y8A-622 | YBA-635 | YBA-514-1 | RYB-928-2 | TOOL-20 | | OYBB-228-4-1 | NYBA-9253-101-0-4 |
| VB-9283-0-4-3 | 1/2" Port 3 | YBA-622 | Y3A-635 | YBA-514-1 | RYB-928-3 | TOOL-20 | | OYBB-228-4-1 | NYBA-9253-101-0-4 |
| VB-9283-0-4-4 | 1/2" Port 4 | YBA-622 | YBA-635 | YBA-514-1 | RYB-928-4 | TCO'L-20 | | OYBB-228-4-1 | NYBA-9253-101-0-4 |
| VB-9283-0-4-5 | 3/4" Port 5 | YBA-622 | YBA-635 | YBA-514-1 | RYB-928-5 | TOOL-20 | NYBA-9211-102-0-7 | NYBA-9221-101-0-7 | NYBA-9253-101-0-7 |
| VB-9283-0-4-6 | 3/4" Port 6 | YBA-622 | YBA-635 | YBA-514-1 | RYB-928-6 | .OOL-20 | NYBA-9211-102-0-7 | NY8A-9221-101-0-7 | NYBA-9253-101-0-7 |
| VB-9283-C-4-7 | 1" Port 7 | YBA-622 | YBA-635 | YBA-514-1 | RYB-928-7 | TOOL-20 | NYBA-9211-102-0-8 | NYBA-9221-101-0-8 | NYBA-9253-101-0-8 |
| VB-9283-C-4-8 | 1" Port 8 | YBA-622 | YBA-635 | YBA-514-1 | RYB-928-8 | TOOL-20 | NYBA-9211-102-0-8 | NYBA-9221-101-0-8 | NYBA-9253-101-0-8 |
| VB-9283-0-4 - 9 | 1-1/4" Port 9 | YBA-622 | YBA-635 | YBA-5 14 -1 | RYB-928-9 | TOOL-20 | NYBA-9211-102-0-8 | NYBA-9221-101-0-8 | NYBA-9253-101-0-9 |
| VB-9283-0-4-10 | 1-1/2" Port 10 | | YBA-535 | OYBB-227 | RYB-928-10 | TOOL-20 | NYBA-9213-102-0-11 | NYBA-9223-101-0-11 | NYBA-9253-101-0-10 |
| VB-9283-0-4-11 | 2" Port 11. | | YBA-535 | OY3B-227 | RYB-928-11 | TOOL-20 | NYBA-9213-102-0-11 | NYBA-9223-101-0-11 | NYBA-9253-101-0-11 |

[†]Instructions included with kit.

^{*} For best results apply a light coating of silicone grease to valve stem and inside of packing cartridge.



Ports 10 & 11



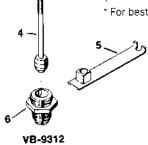
VB-9312 Series Flared End Mixing Valves

For Use With: VA-9312; VK-9312; VS-9312

| Valve Body Part No. | Size & Port | Cartridge & Packing Assembly | & Packing Less* | | Valve Repair Kit† Includes Packing Stem & Plug Assm.* | Packing Wrench | Bottom Seat | |
|------------------------|----------------|------------------------------------|-----------------|-----------|----------------------------------------------------------------------|-------------------|-------------------|--|
| | Item No. | 1 | 2 | 3 | 4 | 5 | 6 | |
| VB-9312-0-4-2 | 1/2" Port 2 | YBA-622 | YBA-635 | YBA-514-1 | RYB-931-2 | TOOL-20 | NYBA-9312-101-0-4 | |
| VB-9312-0-4-4 | 1/2" Port 4 | YBA-622 | YBA-635 | YBA-514-1 | RYB-931-4 | TOOL-20 | NYBA-9312-101-0-4 | |

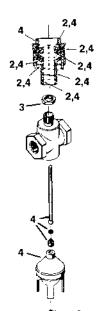
[†]Instructions included with kit.

^{*} For best results apply a light coating of silicone grease to valve stem and inside of packing cartridge.



VB-9313 Series 1/2" thru 2" Screwed End Mixing Valves

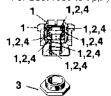
For Use With: VA-9313; VC-9313; VK-9313; VM-9313; VP-9313; VS-9313; VU-9313



| Valve Body Part No. | Size & Port | Cartridge & Packing Assembly | Packing Kit Less* Cartridge | Actuator Mounting Nut | Valve Repair Kit† Includes Packing Stem & Plug Assm.* | Packing Wrench | Bottom Seat |
|------------------------|----------------|------------------------------------|--------------------------------------|-----------------------------|----------------------------------------------------------------------|-------------------|--------------------|
| | Item No. | 1 | 2 | 3 | 4 | 5 | 6 |
| VB-9313-C-4-2 | 1/2" Port 2 | YBA-622 | YBA-635 | YBA-514-1 | RYB-931-2 | TOOL-20 | NYBA-9313-101-0-4 |
| VB-9313-0-4-4 | 1/2" Port 4 | YBA-622 | YBA-635 | YBA-514-1 | RYB-931-4 | TOOL-20 | NYBA-9313-101-0-4 |
| VB-9313-0-4-6 | 3/4" Port 6 | YBA-622 | YBA-635 | YBA-514-1 | RYB-931-6 | TOOL-20 | NYBA-9313-101-0-6 |
| VB-9313-0-4-8 | 1" Port 8 | YBA-622 | Y3A-635 | YBA-514-1 | RYB-931-8 | TOOL-20 | NYBA-9313-101-0-8 |
| VB-9313-0-4-9 | 1-1/4" Port 9 | YBA-622 | YBA-635 | YBA-514-1 | RYB-931-9 | TOOL-20 | NYBA-9313-101-0-9 |
| VB-93:3-0-4-10 | 1-1/2" Port 10 | | YBA-635 | OYBB-227 | RYB-931-10 | TOO20 | NYBA-9313-101-0-10 |
| VB-9313-0-4-11 | 2" Port 11 | | YBA-635 | OYBB-227 | RYB-931-11 | TOO20 | NYBA-9313-101-0-11 |

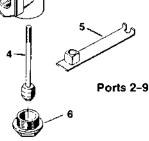
[†]Instructions included with kit.

For best results apply a light coating of silicone grease to valve stem and inside of packing cartridge.







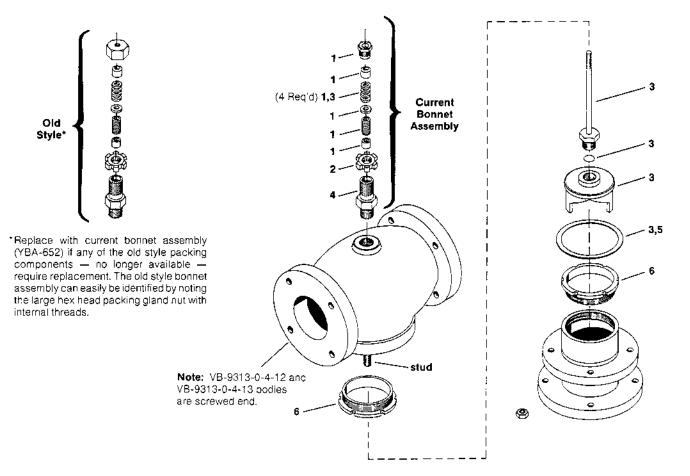


VB-9313 Series 2-1/2" thru 3" Screwed End, 2-1/2" thru 6" Flanged End Mixing Valves

For Use With: VA-9313; VC-9313; VK-9313; VM-9313; VP-9313; VS-9313, VU-9313

| Valve Body Part No. | Size & Port | Packing | Bracket Nut | Valve Repair Kit Includes Packing Stem & Plug Assm. Bottom Gasket | Current Bonnet Assembly* Includes Packing & Bracket Nut | Bottom Gasket | Seat Ring** |
|------------------------|----------------|-----------|----------------|----------------------------------------------------------------------------------|---------------------------------------------------------|------------------|-------------------|
| | Item No. | 1 | 2 | 3 | 4 | 5 | 6 |
| VB-9313-0-4-12 | 2-1/2" Port 12 | YBA-651-1 | OYBB-225 | RYB-931-12 | YBA-652 | BYRZ-13-12 | RYB-9213-101-0-12 |
| VB-9313-0-4-13 | 3" Port 13 | YBA-651-1 | OYBB-225 | RYB-931-13 | YBA-652 | BYRZ-13-13 | RYB-9213-101-0-13 |
| VB-9313-0-5-12 | 2-1/2" Port 12 | YBA-651-1 | OYBB-225 | RYB-931-12 | YBA-652 | BYRZ-13-12 | RYB-9213-101-0-12 |
| VB-9313-0-5-13 | 3" Port 13 | YBA-651-1 | OYBB-225 | RYB-931-13 | YBA-652 | 8YRZ-13-13 | RYB-9213-101-0-13 |
| VB-9313-0-5-14 | 4" Port 14 | YBA-651-1 | OYBB-225 | RYB-931-14 | YBA-652 | 8YRZ-13-14 | RYB-9213-101-0-14 |
| VB-9313-0-5-15 | 5" Port 15 | YBA-651-1 | OYBB-225 | RYB-931-15 | YBA-652 | BYRZ-13-15 | RYB-9213-101-0-15 |
| VB-9313-0-5-16 | 6" Port 16 | YBA-651-1 | OYBB-225 | RYB-931-16 | YBA-652 | BYRZ-13-16 | RYB-9213-101-0-16 |

^{*}Direct replacement for old style.



^{**}Replacement for top or bottom seat.

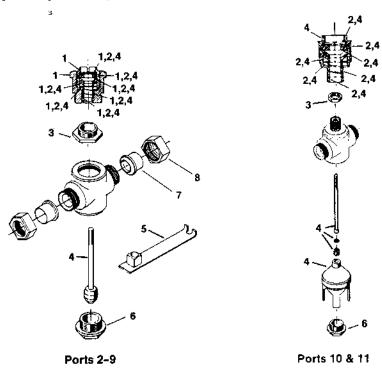
VB-9314 Series 1/2" thru 2" Union Sweat End Mixing Valves

For Use With: VA-9314; VC-9314; VK-9314; VM-9314; VP-9314; VS-9314

| Valve Body Part No. | Size & Port | Cartridge & Packing Assembly | Packing Kit Less* Cartridge | Actuator Mounting Nut | Valve Repair Kit† Includes Packing Stem & Plug Assm.* | Packing Wrench | Bottom Seat | Tail Piece | Union Nut |
|------------------------|----------------|------------------------------------|--------------------------------------|-----------------------------|-------------------------------------------------------|-------------------|--------------------|-------------------|--------------|
| | Item No. | 1 | 2 | 3 | 4 | 5 | - 6 | 7 | 8 |
| VB-9314-0-4-2 | 1/2" Port 2 | YBA-622 | YBA-635 | YBA-514-1 | RYB-931-2 | TOOL-20 | NYBA-9313-101-0-4 | YBA- <u>657-4</u> | YBA-656-4 |
| VB-9314-0-4-4 | 1/2" Port 4 | YBA-622 | YBA-635 | YBA-514-1 | RYB-931-4 | TOOL-20 | NYBA-9313-101-0-4 | YBA-657-4 | YBA-656-4 |
| VB-9314-0-4-6 | 3/4" Port 6 | YBA-622 | YBA-635 | YBA-514-1 | RYB-931-6 | TOOL-20 | NYBA-9313-101-0-6 | YBA-657-6 | YBA-656-6 |
| VB-9314-0-4-8 | 1" Port 8 | YBA-622 | YBA-635 | YBA-514-1 | RYB-931-8 | TOOL-20 | NYBA-9313-101-0-8 | YBA-657-8 | YBA-656-8 |
| VB-9314-0-4-9 | 1-1/4" Port 9 | YBA-622 | YBA-635 | YBA-514-1 | RYB-931-9 | TOOL-20 | NYBA-9313-101-0-9 | YBA-657-9 | YBA-656-9 |
| VB-9314-0-4-10 | 1-1/2" Port 10 | | YBA-635 | OYBB-227 | RYB-931-10 | TOOL-20 | NYBA-9313-101-0-10 | YBA-657-10 | YBA-656-10 |
| VB-9314-0-4-11 | · | | YBA-635 | OYBB-227 | RYB-931-11 | TOOL-20 | NYBA-9313-101-0-11 | YBA-657-11 | YBA-656-11 |

[†]Instructions included with kit.

^{*} For best results apply a light coating of silicone grease to valve stem and inside of packing cartridge.



VB-9314

Valve

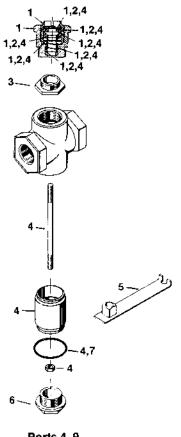
VB-9323 Series Screwed End Diverting Valves

For Use With: VA-9323; VC-9323; VK-9323, VK4-9323; VM-9323; VP-9323; VS-9323

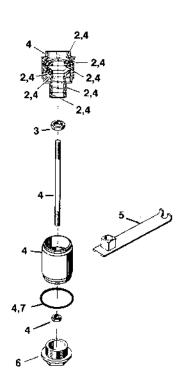
| Valve Body Part No. | Size & Port | Cartridge & Packing Assembly | Packing Kit Less* Cartridge | Actuator Mounting Nut | Valve Repair Kit† Includes Packing Stem & Plug Assm.* | Packing Wrench | Bottom Seat | "O" Ring |
|------------------------|----------------|------------------------------------|--------------------------------------|-----------------------------|----------------------------------------------------------------------|-------------------|--------------------|--------------------|
| | Item No. | 1 | 2 | 3 | 4 | 5 | 6 | 7 |
| VB-9323-0-4-4 | 1/2" Port 4 | YBA-622 | YBA-635 | YBA-514-1 | RYB-932-4 | TOOL-20 | NYBA-9313-101-0-4 | NYBA-9322-104-0-4 |
| VB-9323-0-4-6 | 3/4" Port 6 | YBA-622 | YBA-635 | YBA-514-1 | RYB-932-6 | TOOL-20 | NYBA-9323-101-0-6 | NYBA-9323-104-0-7 |
| VS-9323-0-4-8 | 1" Port 8 | YBA-622 | YBA-635 | YBA-514-1 | RYB-932-8 | TOOL-20 | NYBA-9323-101-0-8 | NYBA-9323-104-0-8 |
| V3-9323-0-4-9 | 1-1/4" Port 9 | YBA-622 | YBA-635 | YBA-514-1 | RYB-932-9 | TOOL-20 | NYBA-9323-101-0-9 | NYBA-9323-104-0-8 |
| V8-9323-0-4-10 | 1-1/2" Port 10 | | YBA-635 | OYBB-227 | RYB-932-10 | TOOL-20 | NYBA-9323-101-0-10 | NYBA-9323-104-0-10 |
| VB-9323-0-4-11 | 2" Port 11 | | YBA-635 | OYBB-227 | RYB-932-11 | TOOL-20 | NYBA-9323-101-0-11 | NYBA-9323-104-0-10 |

[†]Instructions included with kit.

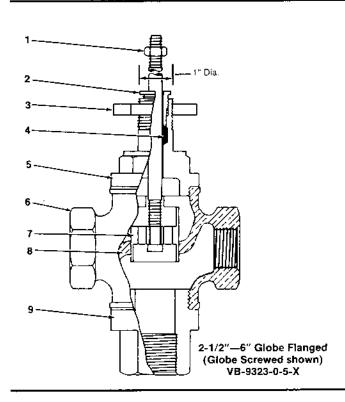
^{*} For best results apply a light coating of silicone grease to valve stem and inside of packing cartridge.



Ports 4-9



Ports 10 & 11



VB-9323-0-5-X Series Diverting Valves, 2-1/2" thru 6" Globe Flanged

For Use With: VA-9323; VC-9323; VK-9323;

VK4-9323; VM-9323; VP-9323; VS-9323

| item No. | Description | Material |
|-------------|---------------------|------------------|
| 1 | Jam Nut | Steel Cad. Plate |
| 2 | Packing Nut | Brass |
| 3 | Lock Nut | Cast Iron |
| 4 | Packing | Teflon Asbestos |
| 5 | Bonnet | Cast Bronze |
| 6 | Valve Body | Cast Bronze |
| 7 | Stem & Piston Assy. | St. Stl. & Brass |
| 8 | Gland, Seal | Eth. Prop. |
| 9 | Bottom Port | Cast Bronze |

For replacement parts, contact Warren Controls, with valve body part number, valve body size and description of items required.

> Warren Controls Corp. Route 57 Broadway, New Jersey 08808 Telephone: 201-689-1400

VB-9332 Series Flared End Sequencing Valves

For Use With: VK-9332; VS-9332

| Valve Body Part No. | Size & Port | Cartridge & Packing Assembly | Packing Kit Less* Cartridge | Actuator Mounting Nut | Valve Repair Kit† Includes Packing Stem & Plug Assm.* | Packing Wrench | Bottom Seat | |
|------------------------|----------------|------------------------------------|-----------------------------------|-----------------------------|----------------------------------------------------------------------|-------------------|-------------------|--|
| | Item No. | 1 | 2 | 3 | 4 | 5 | 6 | |
| VB-9332-0-4-2 | 1/2" Port 2 | YBA-622 | YBA-635 | YBA-514-1 | RYB-933-2 | TOOL-20 | NYBA-9332-101-0-4 | |
| VB-9332-0-4-3 | 1/2" Port 3 | YBA-622 | YBA-635 | YBA-514-1 | RYB-933-3 | TOOL-20 | NYBA-9332-101-0-4 | |
| VB-9332-0-4-4 | 1/2" Port 4 | YBA-622 | YBA-635 | YBA-514-1 | RYB-933-4 | TOOL-20 | NYBA-9332-101-0-4 | |

[†]Instructions included with kit.

^{*} For best results apply a light coating of silicone grease to valve stem and inside of packing cartridge.

