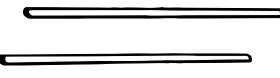
# Steel City®

# **Concrete/Masonry Boxes and Accessories**

## **Bars for Hanging Ceiling Boxes**

CAT. NO.	LENGTH (IN.)	STD. CTN.
HBB 18	18	40
HBB-24	24	40
HBB-30	30	40

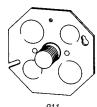


Two bars required for each box.

## **Concrete Box Covers**

CAT. NO.	DESCRIPTION	STD. CTN.
911	Flat — 4" octagon	25
	Two 1/2" KOs and two 3/4" KOs with 3/8" fixture stud*	

Fits any Steel City® concrete box.



#### **Concrete Box Cover Plate**

Thread size: %–18 NPS





CAT. NO.	DESCRIPTION	STD. CTN.
CBP	No Stud; 3½" and 2¾" KOs	25
CBP 3/8	With %" fixture stud: 21/2" and 3/4" KOs	25

### **Concrete Box Adapter**



CAT. NO.	DESCRIPTION	STD. CTN.
CBA	For quick mounting and alignment of 4" octagon	25
	extension ring on concrete hox or hung ceiling hox	

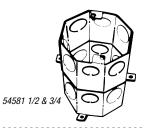
#### 4" Octagon Concrete Boxes

CAT. NO.	DEPTH (IN.)	CU. IN. Capacity	KNOCKOUTS	STD. CTN.
With Conduit KOs				
54531 1/2 3/4	2	23.0	1/2" & 3/4" single row	25
54541 1/2 3/4	21/2	29.0	1/2" & 3/4" single row	25
54551 1/2 & 3/4	3	35.0	1/2" & 3/4" single row	20
54551-3/4 & 1	3	35.0	3/4" & 1" single row	20
54561 1/2	31/2	41.0	1/2" double row	20
54561-1/2 & 3/4	31/2	41.0	1/2" & 3/4" double row	20
54561-3/4 & 1	31/2	41.0	3/4" & 1" double row	20
54571 1/2 3/4	4	47.0	1/2" & 3/4" double row	10
54571-3/4 & 1	4	47.0	3/4" & 1" double row	10
54581 1/2 & 3/4	5	58.0	1/2" & 3/4" double row	10
54591 1/2 & 3/4	6	70.0	1/2" & 3/4" three rows	10





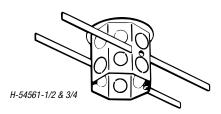






## 4" Octagon Hanging Ceiling Boxes

CAT. NO.	DEPTH (IN.)	CU. IN. CAPACITY	KNOCKOUTS	STD. CTN.
With Conduit KOs				
H-54561-1/2 & 3/4	31/2	41.0	1/2" & 3/4" double row	20
H-54561-3/4	31/2	41.0	3/4" double row	20





**United States** 

Tel: 901.252.8000 800.816.7809 Fax: 901.252.1354

**Technical Services** Tel: 888.862.3289

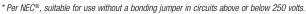


# **Concrete/Masonry Boxes and Accessories**

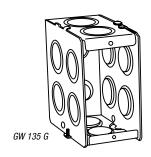
## **Gangable Masonry Boxes**

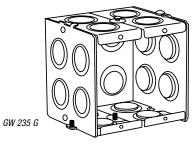


			ECCENTRIC KNOCKOUTS 1/2" & 3/4"							
CAT. NO.	DEPTH (IN.)	HEIGHT (IN.)	LENGTH (IN.)	CU. IN. Capacity	EA. Side	EA. END	воттом	STD. CTN.		
With Eccentric Conduit KOs										
GW 125 G*	21/2	3¾	<b>1</b> <sup>15</sup> / <sub>16</sub>	15.0	2	2	2	20		
GW 225 G*	21/2	3¾	3¾	31.6	2	4	4	10		
GW 325 G*	21/2	3¾	5%16	47.4	2	6	6	5		
GW 425 G	21/2	3¾	7%	64.0	2	8	8	5		
GW 525 G	21/2	33/4	93/16	79.0	2	10	10	5		
GW-625-G*	21/2	3¾	11	94.8	2	12	12	1		
GW 135 G*	31/2	3¾	<b>1</b> <sup>15</sup> / <sub>16</sub>	22.0	4	2	2	20		
GW 235 G*	3½	3¾	3¾	46.9	4	4	4	10		
GW 335 G	31/2	3¾	5%16	71.0	4	6	6	10		
GW 435 G*	3½	3¾	†73/8	93.5	4	8	8	5		
GW-535-G	31/2	3¾	†93/16	111.7	4	10	10	5		
GW-635-G	3½	3¾	*†11	134.0	4	12	12	1		



<sup>† 4-, 5-</sup> and 6-gang supplied with partitions.






#### **Masonry Box Partitions**



CAT. NO.	DESCRIPTION	STD. CTN.
PGW-25-G	Non-metallic partition for 2½"-deep steel tile wall boxes	25
PGW-35-G	Non-metallic partition for 3½"-deep steel tile wall boxes	25





## **Shallow Masonry Boxes**



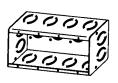
1-MBS



2-MBS



3-MBS



4-MBS



CAT. NO.	DEPTH (IN.)	CU. IN. Capacity	DESCRIPTION	STD CTN.
1-MBS	2½	16.5	A one-gang masonry box, 2½" deep x 3½" long x 1½" wide Six ½" and two ¾" concentric KOs. Two in each side and one in each end. Uses Steel City® 100 cover	10
2-MBS	2½	33.0	A two-gang masonry box, 2½" deep x 3¾" long x 3¾" wide  Eight ½" and two ¾" concentric KOs. Two in each side and two in each end. Uses Steel City® SB-2 cover	10
3-MBS	2½	49.0	A three-gang masonry box, 2½" deep x 3¾" long x 5½" wide  Ten ½" and ¾" concentric KOs. Three in each side and two in each end. Uses Steel City® SB-3 cover	5
4-MBS	2½	67.0	A four-gang masonry box, 2½" deep x 3¾" long x 7¾" wide Twelve ½" and ¾" concentric KOs Four in each side and two in each end. Uses Steel City® SB-4 cover	5
MBPS	2½	_	Masonry Box Partition, 2½" deep x 3¾" wide A low-voltage partition drilled and tapped for mounting. Furnished with two 8/32 screws. For use with 2-MBS, 3-MBS or 4-MBS boxes	50

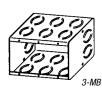
# Steel City®

# **Concrete/Masonry Boxes and Accessories**

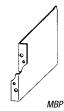
## **Deep Masonry Boxes**











CAT. NO.	DEPTH (IN.)	CU. IN. Capacity	DESCRIPTION	STD. CTN.
1-MB	3½	23.3	One-Gang Masonry Box, 3½" deep x 3¾" long x 1½" wide  Eight ½" and ¾" concentric KOs. Two in each side and two in each end. Uses Steel City® 100 series covers	10
2-MB	3½	46.8	<b>Two-Gang Masonry Box, 3½" deep x 3¾" long x 3¾" wide</b> Twelve $\frac{1}{2}$ " and $\frac{3}{4}$ " concentric KOs. Four in each of two sides and two in each end. Uses Steel City® SB-2 cover	10
3-MB	3½	69.5	Three-Gang Box, 3½" deep x 3¾" long x 5½" wide Sixteen ½" and ¾" concentric KOs. Six in each of two sides and two in each end. Uses Steel City® SB-3 cover	5
4-MB	3½	92.0	Four-Gang Masonry Box, 3½" deep x 3½" long x 7%" wide Twenty ½" and ¾" concentric KOs. Eight in each of two sides and two in each end. Uses Steel City® SB-4 cover	5
MBP	3½	_	Masonry Box Partition, 3½" deep x 3¾" wide  A low-voltage partition drilled and tapped for mounting. Furnished with two 8/32 screws. For use with 2-MB, 3-MB or 4-MB boxes	50

## 1" KO Masonry Box

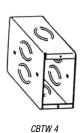
			1" KNOCKOUTS						
CAT. NO.	LENGTH (IN.)	CU. IN. Capacity	EA. Side	EA. END	воттом	STD. CTN.			
Non-Gangable Single Sang									
GW 135 NG-1	11//8	22	2	1	2	10			



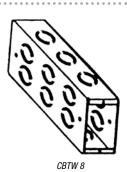
GW 135 NG-1

#### **Thru-Wall Boxes for Concrete Block**

					KNOCKO		
CAT. NO.	WIDTH (IN.)	HEIGHT (IN.)	DEPTH (IN.)	CU. IN. CAPACITY	EA. SIDE CONDUIT	EA. END CONDUIT	STD. CTN.
With Con	centric (	Conduit	K0s				
CBTW 4	21/8	311/16	3½	24.0	(2) 1/2-3/4	(1) 1/2-3/4	10
CBTW 6	21/8	311/16	5½	38.0	(4) 1/2-3/4	(2) 1/2-3/4	10
CBTW 8	21/8	311/16	71/2	52.3	(6) 1/2-3/4	(3) 1/2-3/4	10



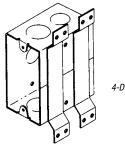




**Welded Thru Boxes** 

CAT. NO.	CU. IN. Capacity	DESCRIPTION	STD. CTN.
4-DWS	25.5	35/6" deep x 4" long x 21/8" wide	25
		One $1/2$ " KO and one $1/4$ " KO both on top, one $1/2$ " KO bottom side and one $1/2$ " KO on side opposite two flat brackets*	

\*Uses Steel City® and 100 series covers.







**United States** 

Tel: 901.252.8000 800.816.7809 Fax: 901.252.1354

**Technical Services** Tel: 888.862.3289

