### H735, HX38,HX48, HX58 SERIES

Status and Control in One Package



The Hawkeye Relay Combination Series is the ideal solution for the automation installer. These units combine a current switch and relay into a single package, reducing the space required for total control of fans and pumps. The current switch and relay operate independently of one another. These devices allow start/stop control and status monitoring with one device instead of two.

#### SPECIFICATIONS

Minimize Installed Cost

Sensor Power	Induced from monitored conductor			
Insulation Class	600 Vac RMS			
Frequency Range	50/60 Hz			
Temperature Range	-15 to 60 °C (5 to 140 °F)			
Humidity Range	10 to 90% RH non-condensing			
Hysteresis	10% Typical			
Terminal Block Wire Size	24 to 14 AWG (0.2 to 2.1 mm <sup>2</sup> )			
Terminal Block Torque	3.5 to 4.4 in-lbs (0.4 to 0.5 N-m)			
WARRANTY				
Limited Warranty	5 years			
AGENCY APPROVALS				
Agency Approvals	UL 508 open device listing, CAT III, Pollution Degree 2, basic insulation			
c (UL) us				

LISTED E150462

Note: Do not use the LED status indicators as evidence of applied voltage.

# Combined relay & status

Combines command relay and fan/ pump status sensor in a single, easy-to-install unit

### Fan & pump status

Detect belt loss and motor failure...ideal for fan and pump status

## Polarity insensitive

Polarity insensitive status outputs...fast and easy installation

#### APPLICATIONS

- Starting/stopping and monitoring positive status of motors
- Detecting belt loss and coupling shear

Two outputs

H748 and H948 feature a SPDT

command relay...control two

Added flexibility

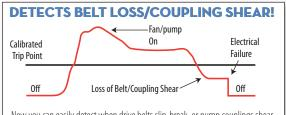
Bracket on H938, H948, and H958 can be installed in three different

outputs with a single relay

configurations

Easy setup

Relay and status LEDs



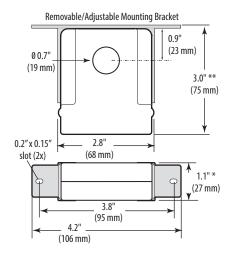
Now you can easily detect when drive belts slip, break, or pump couplings shear. In fact, a typical HVAC motor that loses its load has a reduction of current draw of up to 50%. That's why our sensors are the industry standard for status.

	ONTACTO				
	ONTACT RA	ATTINGS			
H735 (SPST, N.O.)					
Resistive	5 A @ 250	) Vac, 30 Vdc			
Inductive	3 A @ 250	0 Vac, 30 Vdc			
Hx38, Hx58 (SPDT N.	O.)				
Resistive	10 A @ 250 Vac, 30 Vdc				
Inductive	5 A @ 250	) Vac, 30 Vdc			
Hx48 (SPDT)					
Resistive	8 A @ 250	) Vac, 30 Vdc			
Inductive	3.5 A @ 25	0 Vac, 30 Vdc			
TYPICAL C	OIL PERFO	RMANCE			
Voltage	AC	DC			
24V	10 mA	10 mA			
12V (Hx58)		20 mA			
Pull-in Voltage					
Hx3x		20.1 Vdc			
Hx48		20.1 Vdc			
Hx58		8.4 Vdc			
Drop-out Voltage					
Hx3x		5.2 Vdc			
Hx48		5.2 Vdc			
Hx58		3.0 Vdc			



#### H735/738/748/758

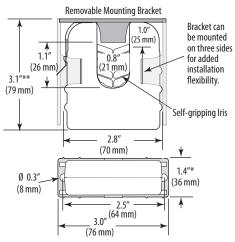
Dimensional Drawing



\* Terminal block may extend up to 1/8" over the height dimensions shown.
\*\* Slide switch may extend up to 1/4" over the height dimensions shown.

#### H938/948/958

**Dimensional Drawing** 

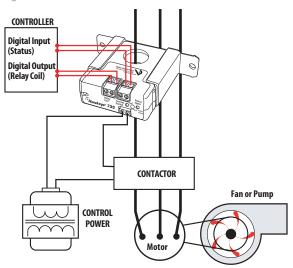


\* Terminal block may extend up to 1/8" over the height dimensions shown.

\*\* Slide switch may extend up to 1/4" over the height dimensions shown.

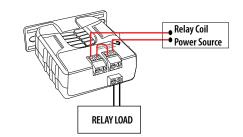
#### START/STOP MONITORING OF FAN /PUMP MOTORS

Wiring Diagram



#### RELAY CONTROLLED DIRECTLY BY STATUS CONTACTS

Wiring Diagram



#### ORDERING INFORMATION

MODEL	AMPERAGE RANGE	STATUS OUTPUT (MAX.)	MIN. TRIP POINT	RELAY	COIL VOLTAGE	HOUSING	STATUS LED	RELAY POWER LED	UL
H735	1 to 135 A	0.1 A @ 30 Vac/dc	1 A or less	SPST, N.O.	24 Vac/dc	Solid-core	٠	٠	•
H738	1 to 135 A	- - 1.0 A @ 30 Vac/dc	1 A or less	SPST, N.O.	24 Vac/dc	Solid-core	٠	•	•
H748	1 to 135 A		1 A or less	SPDT	24 Vac/dc	Solid-core	٠	•	•
H758	1 to 135 A		1 A or less	SPST, N.O.	12 Vdc nom.	Solid-core	٠	•	•
H938	2.5 to 135 A		2.5 A or less	SPST, N.O.	24 Vac/dc	Split-core	٠	•	•
H948	2.5 to 135 A		2.5 A or less	SPDT	24 Vac/dc	Split-core	٠	•	•
H958	2.5 to 135 A		2.5 A or less	SPST, N.O.	12 Vdc nom.	Split-core	٠	•	•

