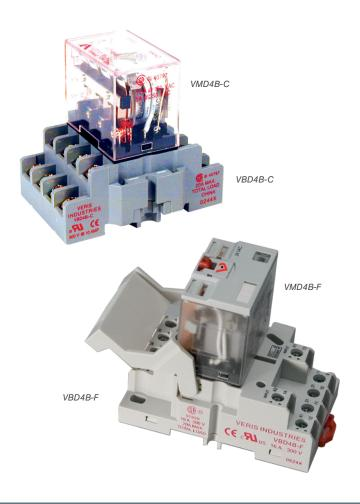


# VMD4B & VMD4B-C Series



#### **SPECIFICATIONS**

-40 to 55 °C (-40 to 131 °F)					
85% to 110% of rated voltage					
15% of rated voltage					
Electrical (@ rated current) 100,000 cycles; Mechanical (unpowered) 10,000,000 cycles					
20 msec typical					
1500 Vac RMS					
WARRANTY					
5 years					

TYPICAL COIL PERFORMANCE							
	Power Consumption						
AC Coils	1.5 VA						
DC Coils	1.5 W						
CONTACT RATINGS							
Resistive	10 A @ 120 Vac						
	10 A @ 277 Vac						
	10 A @ 28 Vdc						
Motor	1/3 HP @ 120 Vac						
	1/2 HP @ 250 Vac						
Pilot Duty	B300						

#### **SOCKET RELAYS IN A WIDE RANGE OF FEATURES AND COIL VOLTAGES**

#### **FEATURES**

**FULL FEATURED MODEL:** 

- Color-coded push button...allows manual operation of relay. AC coils red, DC coils blue
- Removable override lever...when activated, locks push button and contacts in the powered position
- Flag indicator...shows relay status in manual or powered condition
- LED status lamp...shows coil "ON" or "OFF" status
- I.D. tag/write-on plastic label...used for identification of relays in multirelay circuits
- 2-way side or DIN rail mounting system...retrofits existing panel mounting and 35 mm DIN rail
- Mating hold-down clip...secures relay to socket (-F sockets)

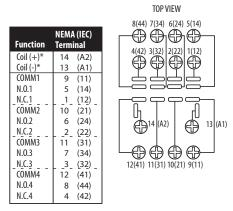
#### **DESCRIPTION**

The Veris VMD4B Series are 4PDT blade-style relays for socket/DIN mounting. Both the full-featured and standard DIN rail sockets are compatible with both the VMD4B-C and VMD4B-F relays and feature a slim, attractive design.

The standard VMD4B-C model is economical and reliable. The full-featured VMD4B-F includes an LED and a flag indicator for convenient status viewing and a push-button test feature for easy troubleshooting. The finger-safe sockets reduce risk, and the hold-down clip keeps the device secure. Enhanced safety and dependability.

### WIRING DIAGRAM

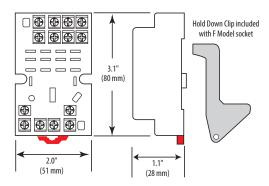
VBD4B Sockets



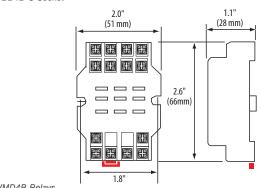
\*Observe polarity for relays with DC coil voltages only

# **DIMENSIONAL DRAWINGS**

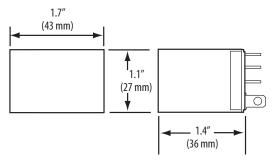
VBD4B-F Socket



VBD4B-C Socket



VMD4B Relays



### **ORDERING INFORMATION**



MODEL	TYPE	RANGE	VOLTAGE	MIN. SWITCHING CURRENT	FULL FEATURED	UL	CE	
VMD4B-C24D	- 4PDT 10 A		24 Vac			•	•	
VMD4B-C24A		24 Vac			•	•		
VMD4B-C120A		4DDT 10 A	10.4	120 Vac	100 mA@5 Vdc		•	•
VMD4B-F24D		IUA	24 Vdc	100 IIIA@5 VdC	•	•	•	
VMD4B-F24A		24 Vac		•	•	•		
VMD4B-F120A		120 Vac		•	•	•		

<sup>\*</sup>The CE mark indicates RoHS2 compliance. Note: These relays are UL Listed when used with Veris sockets.

# SOCKET ORDERING INFORMATION

MODEL	AMPERAGE RATING	VOLTAGE RATING	FINGER SAFE	HOLD DOWN CLIP	UL	CE
VBD4B-C	10 A	300 V			•	•
VBD4B-F	16 A	300 V	•	•	•	•

When relays and sockets are used together, amperage rating is the lesser of the two ratings.

## **ACCESSORIES**

DIN Rail, Stop Clip (AV01, AV02)



