

121-M-121/-221

Pin strip Plug-in direction vertical to PCB



GENERAL INFORMATION

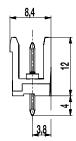
Pitch	5,08 mm	
No. of poles	2 - 12	
Usable with	all plug connectors of series 121	
Additonal Information	Ordering information:M-121: without side wallsM-221: with side walls	

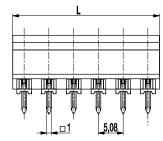
TECHNICAL DATA

Overvoltage Category	III	III	II	
Pollution Severity Level	3	2	2	
Rated Voltage	250 V	320 V	630 V	
Rated Impulse Voltage	4 kV	4 kV	4 kV	
Rated Insulation Voltage	250 V acc. to EN 60998-1			
Rated Current	12 A			
Hole in PCB	ø 1,4 mm			

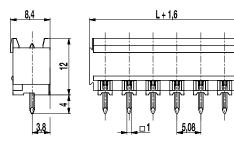
APPROVALS

	Current [A]	Voltage [V]	Group	AWG	[Nm]
	15 10	300 300	B D		
(1) ®	15 10	300 300	B D, E		
VDE					





121-M-121



121-M-221

MATERIAL

Moulding	PA, grey, V-0
Comparative Tracking Index	CTI ≥ 600
Insulating Group	I
Temperature Range	-40°C up to 100°C
Solder pin	1,0 x 1,0 mm; tin plated brass

OPTIONS / ACCESSORIES

- · Consecutive numbering
- Special marking according to drawing
- Self-adhesive marking strip BST-5,08
- Pitch of 10,16 mm for larger clearance and creepage distances
- Other solder pin lengths on request
- · Coding elements 120-K
- Connectors equipped with coding elements on request

CONFIGURATIONS

Poles	Part number	Article number	Part number	Article number	Length (L)	Packaging	PU
2	121-M-121/02	20.806.102	121-M-221/02	20.806.126	10,16 mm	Box	200
3	121-M-121/03	20.806.103	121-M-221/03	20.806.127	15,24 mm	Box	200
4	121-M-121/04	20.806.104	121-M-221/04	20.806.128	20,32 mm	Box	100
5	121-M-121/05	20.806.105	121-M-221/05	20.806.129	25,40 mm	Box	100
6	121-M-121/06	20.806.106	121-M-221/06	20.806.130	30,48 mm	Box	100
further number of poles on request							



